

ElectionReperting

Precincts fully reported: Ballots: Gary Peters



85 of 85 46,871 **24,346**

100.00%


99.50%



	Contest Overview Data	Precincts fully reported:	85 of 85
Proposal 20-1 Castle Museum Millage Renewal Proposal			
Proposal 20-1 Castle Museum Millage Renewal Proposal		Ballots Cast:	46,871
Personal fully reported 19.0 of 15 10.0 of 16 10.		Turnout:	30.82%
Personal fully reported 19.0 of 15 10.0 of 16 10.	Proposal 20-1 Castle Museum Millage Renewal Proposal		
Proposal 20-2 Saginaw County Sheriff Services Millage Renewal and Increase Proposal 20-2 Saginaw County Sheriff Services Millage Renewal and Increase Proposal 20-2 Saginaw County Sheriff Services Millage Renewal and Increase Proposal 20-2 Saginaw County Sheriff Services Millage Renewal Proposal 20-2 Saginaw County Sheriff Services Millage Renewal Proposal Proposal 20-2 Saginaw County Sheriff Services Millage Renewal Proposal Proposal 20-2 Saginaw County Sheriff Services Millage Renewal Proposal Proposal 20-2 Saginaw County Sheriff Services Millage Renewal Proposal Proposal 20-2 Saginaw County Sheriff Services Millage Renewal Proposal Proposal 20-2 Saginaw County Sheriff Services Millage Renewal Proposal Proposal 20-2 Saginaw County Sheriff Services Millage Renewal Proposal Proposal 20-2 Saginaw County Sheriff Services Millage Renewal Proposal Proposal 20-2 Saginaw County Sheriff Services Millage Renewal Proposal Proposal 20-2 Saginaw County Sheriff Services Millage Renewal Proposal Proposal 20-2 Saginaw County Sheriff Services Millage Renewal Proposal Proposal 20-2 Saginaw County Sheriff Services Millage Renewal Proposal Proposal 20-2 Saginaw County Sheriff Services Millage Renewal Proposal Proposal 20-2 Saginaw County She	Precincts fully reported:	85 of 85	100.00%
No. 12,591 23,50 100,0			70.65%
Proposal 20-2 Saginaw County Sheriff Services Millage Renewal and Increase			
Promote fully reported: \$6 of #5 100.00%	Total:	42,900	100%
Balicita	Proposal 20-2 Saginaw County Sheriff Services Millage Rene	ewal and Increase	
Vest 1,7,15 1,7,15 1,10 1,0			100.00%
No. 17.581 41.10% Total: 42.691 100% City of Zilwaukee Water Millage Renewal Verical Section of March 1 1 1 1 1 1 1 1 1 1 1 1 1 1 1 1 1 1 1			58 90%
City of Zilwaukee Water Millage Renewal Precincits fully reported: 1 of 1 100.00% 100.00% 2.83 15% 78.83% 100% 10			
Penants fully reported:	Total:	42,619	100%
Penants fully reported:	City of Zilwaukee Water Millage Renewal		
Vest 100		1 of 1	100.00%
No			76.050
Total: 406 1000.0% Bridgeport Public Library Millage Renewal Proposal Peace Salotes: 5.55 s 100.00% 100.00% 2.535 s 100.00% 100.00% 2.41.0% 7.41.0% 7.41.0% 7.41.0% 7.50 s 100.00% 2.535 s 100.00% 100.00% 2.535 s 100.00% 100.00% 2.535 s 100.00% 100.00% 2.535 s 100.00% 2.535 s 100.00% 2.536 s 100.00%			
Precincial fully reported:	Total:		
Precincial fully reported:	Bridgeport Public Library Millage Renewal Proposal		
Yes	Precincts fully reported:		100.00%
No 616 25,90% Total: 2,378 100% Bay City Public Schools Bonding Proposal Precists fully reported: 4 of 4 of 8 of 76% 100,00% Ballots: 48 of 60,76% 85 of 5 of 5 of 100,00% 100% Breckenridge Community Schools Bonding Proposal 1 of			74.109/
Presints fully reported:			
Precincts fully reported:	Total:		
Precincts fully reported:	Bay City Public Schools Bonding Proposal		
Yes 48 60.76% No 31 39.24% Total: 79 100% Breckenridge Community Schools Bonding Proposal Precincts fully reported: 1 0f 1 100.00% Ballots: 4 25.00% No 3 75.00% Total: 4 100% Clic Area Schools Sinking Fund Millage Renewal Proposal 5 100.00% Precincts fully reported: 5 100.00% Ballots: 5 100.00% Yes 0 0.00% No 5 100.00% Ballots: 1,064 45.84% No 5.7 54.16% Ballots: 973 100% Total: 973 100% River Rapids District Library Millage Renewal 2 of 2 100.00% Ballots: 2 of 2 100.00% Ballots: 973 100% River Rapids District Library Millage Renewal 2 of 2 100.00% Ballots:		4 of 4	100.00%
No 31 39.24% Total: 79 100% Breckenridge Community Schools Bonding Proposal Precincts fully reported: 1 of 1 100.00% Ballots: 4 4 Yes 1 25.00% No 3 75.00% Total: 1 of 1 100.00% ClioArea Schools Sinking Fund Millage Renewal Proposal Precincts fully reported: 1 of 1 100.00% Psa 0 0.00% No 5 100.00% Total: 5 100.00% Total: 5 100.00% Total: 5 100.00% Total: 5 of 5 100.00% Ballots: 1.004 45.84% No 527 54.16% Total: 973 100% Ballots: 20 of 2 100.00% Total: 20 of 2 100.00% Ballots: 20 of 2 100.00% Total: 20 of 2			60.769
Precincts fully reported:			
Precincts fully reported: 1 of 1 100.00% Ballots: 4 25.00% 75	Total:		
Precincts fully reported: 1 of 1 100.00% Ballots: 4 25.00% 75	Breckenridge Community Schools Bonding Proposal		
Yes 1 25.00% No 3 75.00% Total: 4 100% Clic Area Schools Sinking Fund Millage Renewal Proposal Precincts fully reported: 1 of 1 100.00% Ballots: 5 100.00% No 5 1000.00% Merrill Community School District Bond Proposal Precincts fully reported: 5 of 5 100.00% Ballots: 1,064 100.00% Yes 446 45.84% No 527 54.16% Total: 973 100% River Rapids District Library Millage Renewal Precincts fully reported: 2 of 2 100.00% Ballots: 1,245 100.00% Yes 901 75.27% No 296 24.73% No 296 24.73% Total: 1,197 100%		1 of 1	100.00%
No			
Precincts fully reported: 1 of 1 100.00% Ballots: 1 00 0.00% St. 1 00 0.00% St. 1 00 0.00% St. 1 00.00% St.<			
Precincts fully reported: 1 of 1 100.00% Ballots: 1 00 0.00% Street 5 0 0.00% Street 0 0.00% Street 0 0.00% Street 1 00.00% Street	Clio Area Schools Sinking Fund Millage Renewal Proposal		
Yes 0 0.00% No 5 100.00% Total: 5 100% Merrill Community School District Bond Proposal Precincts fully reported: 5 of 5 100.00% Ballots: 1,064 45.84% No 527 54.16% Total: 973 100% River Rapids District Library Millage Renewal 2 of 2 100.00% Ballots: 2 of 2 100.00% Ballots: 901 75.27% No 901 75.27% No 296 24.73% Total: 1,197 100%	Precincts fully reported:		100.00%
No Total: 5 100.00% 100% Merrill Community School District Bond Proposal Precincts fully reported: 5 of 5 100.00% 1,064 Ballots: 1,064 45.84% 1,064 Yes 446 45.84% 1,06% 1			0.00%
Total: 5 100% Merrill Community School District Bond Proposal Precincts fully reported: 5 of 5 100.00% Ballots: 1,064 Yes 446 45.84% No 527 54.16% Total: 973 100% River Rapids District Library Millage Renewal Precincts fully reported: 2 of 2 100.00% Ballots: 1,245 Yes 901 75.27% No 296 24.73% Total: 1,197 100%			
Precincts fully reported: 5 of 5 100.00% Ballots: 1,064 45.84% Yes 446 45.84% No 527 54.16% Total: 973 100% River Rapids District Library Millage Renewal Precincts fully reported: 2 of 2 100.00% Ballots: 1,245 Yes 901 75.27% No 296 24.73% Total: 1,197 100%			
Precincts fully reported: 5 of 5 100.00% Ballots: 1,064 Yes 446 45.84% No 527 54.16% Total: 973 100% River Rapids District Library Millage Renewal Precincts fully reported: 2 of 2 100.00% Ballots: 1,245 Yes 901 75.27% No 296 24.73% Total: 1,197 100%	Merrill Community School District Bond Proposal		
Yes 446 45.84% No 527 54.16% Total: 973 100% River Rapids District Library Millage Renewal Precincts fully reported: 2 of 2 100.00% Ballots: 1,245 Yes 901 75.27% No 296 24.73% Total: 1,197 100%	Precincts fully reported:		100.00%
No 527 54.16% Total: 973 100% River Rapids District Library Millage Renewal Precincts fully reported: 2 of 2 100.00% Ballots: 1,245 Yes 901 75.27% No 296 24.73% Total: 1,197 100%			15 21%
River Rapids District Library Millage Renewal 2 of 2 100.00% Precincts fully reported: Ballots: 2 of 2 100.00% Yes 901 75.27% No 296 24.73% Total: 1,197 100%			
Precincts fully reported: 2 of 2 100.00% Ballots: 1,245 Yes 901 75.27% No 296 24.73% Total: 1,197 100%			
Precincts fully reported: 2 of 2 100.00% Ballots: 1,245 Yes 901 75.27% No 296 24.73% Total: 1,197 100%	River Rapids District Library Millage Renewal		
Yes 901 75.27% No 296 24.73% Total: 1,197 100%	Precincts fully reported:		100.00%
No 296 24.73% Total: 1,197 100%			75.27%
Total: 1,197 100%			
United States Senator (DEM)			
	United States Senator (DFM)		








Total Write-ins	122	0.50%
Total:	24,468	100%
Representative in Congress 4th District (DEM)		
Precincts fully reported:	41 of 41	100.00%
Ballots:	23,249	
Anthony D. Feig	3,507	42.27%
Jerry Hilliard Total Write-ins	4,746 44	57.20% 0.53%
Total:	8,297	100%
Representative in Congress 5th District (DEM)		
Precincts fully reported: Ballots:	44 of 44 23,622	100.00%
Daniel T. Kildee	15,222	99.54%
Total Write-ins	71	0.46%
otal:	15,293	100%
State Representative 85th District (DEM)		
Precincts fully reported:	12 of 12	100.00%
Ballots:	6,013	
Andrea Kelly Garrison Total Write-ins	1,901 9	99.53%
		0.47% 100%
Fotal:	1,910	100%
State Representative 94th District (DEM)		
Precincts fully reported:	40 of 40	100.00%
Ballots: Kevin C. Seamon	25,414 4,78 1	45.01%
Demond L. Tibbs	5,800	54.61%
Total Write-ins	40	0.38%
Total:	10,621	100%
State Representative 95th District (DEM)		
Precincts fully reported:	33 of 33	100.00%
Ballots:	15,444	
Brandell Cortez Adams	535	4.72%
Clint Bryant James M. Graham	2,844 987	25.11% 8.72%
Carly Rose Hammond	1,744	15.40%
Amos O'Neal	5,199	45.91%
Total Write-ins	16	0.14%
otal:	11,325	100%
Prosecuting Attorney (DEM)		
Precincts fully reported:	85 of 85	100.00%
Ballots:	46,871	00.470
John McColgan Total Write-ins	22,564 189	99.17% 0.83%
Total:	22,753	100%
Sheriff (DEM)		
Precincts fully reported:	85 of 85	100.00%
Ballots:	46,871	60.400
William L. Federspiel Kevin Stevens	16,566 9,494	63.43% 36.35%
Total Write-ins	55	0.21%
otal:	26,115	100%
County Clerk (DEM)		
Precincts fully reported:	85 of 85	100.00%
Ballots:	46,871	
Vanessa Guerra	16,554 8 706	65.22%
Michael J. Hanley Total Write-ins	8,796 32	34.65% 0.13%
Fotal:	25,382	100%
County Treasurer (DEM)		
Precincts fully reported:	85 of 85	100.00%
Ballots:	46,871	
Tim Novak	23,039	99.40%
Total Write-ins	140 23,179	0.60% 100%
Fotal:	23,179	100%
Register of Deeds (DEM)		
Precincts fully reported:	85 of 85	100.00%





Ballots: Katie Albosta Kelly	46,871	
5 11100	19,575	79.99%
David Miller	4,818	19.69%
Total Write-ins	78	0.32%
Total:	24,471	100%
Public Works Commissioner (DEM)		
Precincts fully reported:	85 of 85	100.00%
Ballots:	46,871	
Brian J. Wendling	22,520	99.20%
Total Write-ins	182	0.80%
Total:	22,702	100%
County Commissioner District 2 (DEM)		
Precincts fully reported:	7 of 7	100.00%
Ballots:	3,908	
Jack Tany	2,210	99.06%
Total Write-ins	21	0.94%
Total:	2,231	100%
County Commissioner District 3 (DEM)		
Precincts fully reported:	7 of 7	100.00%
Ballots:	5,704	
Christopher Boyd	2,645	99.55%
Total Write-ins	12 2,657	0.45% 100%
Total:	2,037	100%
County Commissioner District 4 (DEM)		
Precincts fully reported:	7 of 7	100.00%
Ballots:	4,107	
Sheldon Matthews Total Write-ins	2,207 7	99.68% 0.32%
	2,214	100%
Total:	2,214	100%
County Commissioner District 7 (DEM)		
Precincts fully reported:	8 of 8	100.00%
Ballots:	4,734	
Cheryl M. Hadsall Total Write-ins	2,271	99.39%
Total:	14 2,285	0.61% 1 00 %
TOTAL.	2,200	100%
County Commissioner District 8 (DEM)		
Precincts fully reported:	9 of 9	100.00%
Ballots: Clifford Noell-Reindel	4,675 1,492	99.14%
Total Write-ins	1,492	0.86%
Total:	1,505	100%
County Commissioner District 9 (DEM)		
Precincts fully reported:	8 of 8 3 264	100.00%
	3,264	85.04%
Precincts fully reported: Ballots:		
Precincts fully reported: Ballots: Gerald Little	3,264 2,502	85.04%
Precincts fully reported: Ballots: Gerald Little Haneef Mustafa Rushdan	3,264 2,502 425	85.04% 14.45%
Precincts fully reported: Ballots: Gerald Little Haneef Mustafa Rushdan Total Write-ins Total:	3,264 2,502 425 15	85.04% 14.45% 0.51%
Precincts fully reported: Ballots: Gerald Little Haneef Mustafa Rushdan Total Write-ins Total: County Commissioner District 10 (DEM)	3,264 2,502 425 15 2,942	85.04% 14.45% 0.51% 100%
Precincts fully reported: Ballots: Gerald Little Haneef Mustafa Rushdan Total Write-ins Total:	3,264 2,502 425 15	85.04% 14.45% 0.51%
Precincts fully reported: Ballots: Gerald Little Haneef Mustafa Rushdan Total Write-ins Total: County Commissioner District 10 (DEM) Precincts fully reported: Ballots: Carl E. Ruth	3,264 2,502 425 15 2,942 5 of 5 2,506 1,867	85.04% 14.45% 0.51% 100%
Precincts fully reported: Ballots: Gerald Little Haneef Mustafa Rushdan Total Write-ins Total: County Commissioner District 10 (DEM) Precincts fully reported: Ballots:	3,264 2,502 425 15 2,942 5 of 5 2,506 1,867 13	85.04% 14.45% 0.51% 100% 100.00% 99.31% 0.69%
Precincts fully reported: Ballots: Gerald Little Haneef Mustafa Rushdan Total Write-ins Total: County Commissioner District 10 (DEM) Precincts fully reported: Ballots: Carl E. Ruth	3,264 2,502 425 15 2,942 5 of 5 2,506 1,867	85.04% 14.45% 0.51% 100%
Precincts fully reported: Ballots: Gerald Little Haneef Mustafa Rushdan Total Write-ins Total: County Commissioner District 10 (DEM) Precincts fully reported: Ballots: Carl E. Ruth Total Write-ins Total: Total:	3,264 2,502 425 15 2,942 5 of 5 2,506 1,867 13	85.04% 14.45% 0.51% 100% 100.00% 99.31% 0.69%
Precincts fully reported: Ballots: Gerald Little Haneef Mustafa Rushdan Total Write-ins Total: County Commissioner District 10 (DEM) Precincts fully reported: Ballots: Carl E. Ruth Total Write-ins	3,264 2,502 425 15 2,942 5 of 5 2,506 1,867 13	85.04% 14.45% 0.51% 100% 100.00% 99.31% 0.69%
Precincts fully reported: Ballots: Gerald Little Haneef Mustafa Rushdan Total Write-ins Total: County Commissioner District 10 (DEM) Precincts fully reported: Ballots: Carl E. Ruth Total Write-ins Total: County Commissioner District 11 (DEM) Precincts fully reported: Ballots: Ballots:	3,264 2,502 425 15 2,942 5 of 5 2,506 1,867 13 1,880	85.04% 14.45% 0.51% 1000% 100.00% 99.31% 0.69% 1000%
Precincts fully reported: Ballots: Gerald Little Haneef Mustafa Rushdan Total Write-ins Total: County Commissioner District 10 (DEM) Precincts fully reported: Ballots: Carl E. Ruth Total Write-ins Total: County Commissioner District 11 (DEM) Precincts fully reported: Ballots: Carl E. Ruth Total Write-ins Total: Michael Webster	3,264 2,502 425 15 2,942 5 of 5 2,506 1,867 13 1,880 6 of 6 3,526 2,155	85.04% 14.45% 0.51% 100% 100.00% 99.31% 0.69% 1000%
Precincts fully reported: Ballots: Gerald Little Haneef Mustafa Rushdan Total Write-ins Total: County Commissioner District 10 (DEM) Precincts fully reported: Ballots: Carl E. Ruth Total Write-ins Total: County Commissioner District 11 (DEM) Precincts fully reported: Ballots: Garl E. Ruth Total Write-ins Total: County Commissioner District 11 (DEM) Precincts fully reported: Ballots: Michael Webster Total Write-ins	3,264 2,502 425 15 2,942 5 of 5 2,506 1,867 13 1,880 6 of 6 3,526 2,155 13	85.04% 14.45% 0.51% 100% 100.00% 99.31% 0.69% 1000%
Precincts fully reported: Ballots: Gerald Little Haneef Mustafa Rushdan Total Write-ins Total: County Commissioner District 10 (DEM) Precincts fully reported: Ballots: Carl E. Ruth Total Write-ins Total: County Commissioner District 11 (DEM) Precincts fully reported: Ballots: Carl E. Ruth Total Write-ins Total: Michael Webster	3,264 2,502 425 15 2,942 5 of 5 2,506 1,867 13 1,880 6 of 6 3,526 2,155	85.04% 14.45% 0.51% 100% 100.00% 99.31% 0.69% 1000%
Precincts fully reported: Ballots: Gerald Little Haneef Mustafa Rushdan Total Write-ins Total: County Commissioner District 10 (DEM) Precincts fully reported: Ballots: Carl E. Ruth Total Write-ins Total: County Commissioner District 11 (DEM) Precincts fully reported: Ballots: County Commissioner District 11 (DEM) Precincts fully reported: Ballots: Michael Webster Total Write-ins	3,264 2,502 425 15 2,942 5 of 5 2,506 1,867 13 1,880 6 of 6 3,526 2,155 13	85.04% 14.45% 0.51% 100% 100.00% 99.31% 0.69% 1000%
Precincts fully reported: Ballots: Gerald Little Haneef Mustafa Rushdan Total Write-ins Total: County Commissioner District 10 (DEM) Precincts fully reported: Ballots: Carl E. Ruth Total Write-ins Total: County Commissioner District 11 (DEM) Precincts fully reported: Ballots: County Commissioner District 11 (DEM) Precincts fully reported: Ballots: Michael Webster Total Write-ins Total: Albee Twp. Supervisor (DEM) Precincts fully reported:	3,264 2,502 425 15 2,942 5 of 5 2,506 1,867 13 1,880 6 of 6 3,526 2,155 13 2,168	85.04% 14.45% 0.51% 100% 100.00% 99.31% 0.69% 1000%
Precincts fully reported: Ballots: Gerald Little Haneef Mustafa Rushdan Total Write-ins Total: County Commissioner District 10 (DEM) Precincts fully reported: Ballots: Carl E. Ruth Total Write-ins Total: County Commissioner District 11 (DEM) Precincts fully reported: Ballots: County Commissioner District 11 (DEM) Precincts fully reported: Ballots: Michael Webster Total Write-ins Total: Albee Twp. Supervisor (DEM) Precincts fully reported: Ballots:	3,264 2,502 425 15 2,942 5 of 5 2,506 1,867 13 1,880 6 of 6 3,526 2,155 13 2,168	85.04% 14.45% 0.51% 100% 100.00% 99.31% 0.69% 100.00% 100.00%
Precincts fully reported: Ballots: Gerald Little Haneef Mustafa Rushdan Total Write-ins Total: County Commissioner District 10 (DEM) Precincts fully reported: Ballots: Carl E. Ruth Total Write-ins Total: County Commissioner District 11 (DEM) Precincts fully reported: Ballots: Carl E. Ruth Total Write-ins Total: County Commissioner District 11 (DEM) Precincts fully reported: Ballots: Michael Webster Total Write-ins Total: Albee Twp. Supervisor (DEM) Precincts fully reported:	3,264 2,502 425 15 2,942 5 of 5 2,506 1,867 13 1,880 6 of 6 3,526 2,155 13 2,168	85.04% 14.45% 0.51% 1000% 100.00% 99.31% 0.69% 1000% 100.00% 100.00%

ElectionReperting






Penedat full records \$15 \$10 000 Penedat full records			
Penetral full resorted: 9,515 10,000 10,	Bridgeport Twp. Supervisor (DEM)		
signed patenting 1,418 of 10,000 colors fools: 1,000 of 10,000 colors Stema Vista Twp. Supervisor (DEM) 1,216 of 10,000 colors Frences sully reported: 1,216 of 10,000 colors Ches Billind 1,218 of 10,000 colors Ches Billind 1,24 of 10,000 colors Ches Billind 2,24 of 10,000 colors Ches Billind 2,24 of 10,000 colors Selection of the Selection of Ches Billing 2,24 of 10,000 colors Selection of the Selection of Ches Billing 1,24 of 10,000 colors Ches Billing A. Rows 2,24 of 10,000 colors Frenches Sully reported: 2,24 of 10,000 colors Ches Billing A. Rows 2,24 of 10,000 colors Ches Bill	Precincts fully reported:		100.00%
Total Wester Street 1,46 1,46 1,00 Buena Vista Twp, Supervisor (DEM) 5,16 1,00 1,			00.00%
Submitter March Submitter Submitte			
Penertal fully reported: 1,900 1	ivia.	,,,,,	
Balance 1,000 1,	Buena Vista Twp. Supervisor (DEM)		
Brite Billind 1,318 9,325 Total Wine how 1,738 100.00 Carrollton Type, Supervisor (DEM) 2,672 100.00 Bellins 2,672 100.00 Bellins 3,68 100.00 Bellins 1,68 100.00 Bellins 1,68 100.00 Total Will-sharp 100 100.00 Total Will-sharp 100 100.00 Balots 1,245 100.00 Balots 1,245 100.00 Balots 1,245 100.00 Balots 2,07 100.00 Balots 1,245 100.00 Balots 2,07 100.00 Balots 1,245 100.00 Balots 1,245 100.00 Balots 1,245 100.00 Balots 1,245 100.00 Cobal 2,07 2,952 Balots 1,00 100.00 Balots 1,00 100.00			100.00%
total the fire protection of the fire protect			08 73%
Process for Properties 7 cm 7 c			
Penning Light register 1,000 1,0	Total:	1,336	100%
Penning Light register 19.00% 19.	Carrollton Twn Supervisor (DFM)		
Parling 1,369		2 of 2	100.00%
Total Winderley 10 1.24 to 1.24 to 1.25 to 1.			100.00%
Property Depends of DEM 1988			
Processes fully reported: 2 2 100 000 Processes fully reported: 2 2 100 000 Processes fully reported: 2 2 2 99 6 8 % Total Wife-ties 33 100 Recommendation of the processes fully reported: 1 61 1 1 1 1 1 1 1	Total Write-ins		
Penente fully reported: 1,026 1,	Total:	806	100%
Ballotz 1,245 2,245 2,247 1,245 1,	Chesaning Twp. Supervisor (DEM)		
Pose Control			100.00%
Total Written 2 0.37% Kochville Twp. Supervisor (DEM) 534 100.00% Kochville Twp. Supervisor (DEM) 1 0.61 1 0.00% 1 0.00% 1 0.00% 1 0.00% 1 0.00% 2.02% 98.92% 1 0.00% <			00.62%
Note Precinct fully reported:			
Precinct fully reported:	Total:		
Penints fully reported:			
Ballots 623 Alam Malesky 276 88.92% Total Wirkeine 279 100% Saginaw Twp. Supervisor (DEM) 100.00% 100.00% Balots 16.01 6 100.00% Balots 15.25 105.00% Timotify Liferan 5,849 100.00% Total Wireline 5,849 100.00% Spallding Twp. Supervisor (DEM) 101 1 100.00% Precincts fully reported. 14 1 100.00% Ed Masters 14 1 100.00% Ed Masters 29 1 808.80% Total Wireline 29 1 100.00% Total Wireline 29 1 100.00% Total Wireline 20 1 100.00% Total Wireline 0 0 0.00% Total Wireline 24 0 100.00% Total Wireline 3 0.02% 100.00% <td></td> <td></td> <td></td>			
Manifesting 198 25% 100% 10			100.00%
Total (Data) 3 1.08% (Data) Total (Data) 279 100% (Data) Saginaw Twp. Supervisor (DEM) Seal (Data) 1.00 (Data) 1.00 (Data) Presincts fully reported: 1.06 (Data) 1.00 (98.92%
Sasqinaw Twp. Supervisor (DEM) Precincts fully reported: 15 of 16 100.00% 100.00% 100.00% 100.00% 58.28 99.64% 100.00% 100		3	
Pecinics fully reported:	Total:	279	100%
Pecinics fully reported:	Saginaw Twp. Supervisor (DEM)		
Timothy Ju Braun 5,828 99,64% Total Write-ins 21 0.36% Total Write-ins 10f1 100.00% Spaulding Twp. Supervisor (DEM) 1 1 1 100.00% Ballots: 543 1 1 100.00% 89.88% 10.00% 1 61 100.00% 89.88% 10.00%	Precincts fully reported:		100.00%
Total trianger 21 0.36% Total: 5849 100% Spaulding Twp. Supervisor (DEM) 1 of 1 1 100.00% Precincts fully reported: 543 100% Ed Masters 291 98.89% Total Write-ins 3 1.02% Total Write-ins 1 of 1 1 000% Swarn Creek Twp. Supervisor (DEM) 2737 100% Precincts fully reported: 1 of 1 1 00.00% Ballots: 737 100.00% Total Write-ins 0 0.00% Total Write-ins 2 of 2 100.00% Total Write-ins 2 of 2 100.00% Ballots: 1 146 100.00% Ballots: 479 99.33% Total Write-ins 2 of 2 100.00% Total Write-ins 3 of 3 10.00% Total Write-ins 4 of 2 100.00% Total Write-ins 2 of 2 98.28% Total Write-ins 4 of 2 1.22% Total Write-ins 2			00.64%
Spaulding Twp. Supervisor (DEM) Precincts fully reported: 1 of 1 o			
Precincts fully reported:	Total:		
Precincts fully reported:	Snoulding Twn Supervisor (DEM)		
Ballots: 543 Ed Masters 291 98.98% Total Witheline 3 1.02% Total Witheline 294 100% Swan Creek Twp. Supervisor (DEM) Precincts fully reported: 1 of 1 100.00% Ballots: 737 779 Phillip J. Schilling 2 d6 100.00% Total Write-ine 0 0.00% Total Wite-ine 2 of 2 100% Total Wite-ine 2 of 2 100.00% Ballots: 479 99.38% Total Write-ine 3 3 90.88% Total Write-ine 482 100% Albee Twp. Clerk (DEM) Precincts fully reported: 482 100% Ballots: 469 1 Total Write-ine 2 of 2 98.28% Total Write-ine 2 of 2 98.28% Total Write-ine 4 1.07.2% Total Write-ine 3 of 3 100.0% Total Write-ine 4		1 of 1	100.00%
Total Write-ins 3 1.02% Total: 294 100% Swan Creek Twp. Supervisor (DEM) Precincts fully reported: 1 of 1 100.00% Ballots: 737 100.00% Total Write-ins 0 0.00% Total: 246 100.00% Taymouth Twp. Supervisor (DEM) 246 100.00% Precincts fully reported: 2.0f2 100.00% Ballots: 1,146 20.00% Galid A. Basner 479 99.38% Total Write-ins 3 0.62% Total: 482 100% Albee Twp. Clerk (DEM) 1 of 1 100.00% Ballots: 469 100.00% Thomas Gasser 229 98.28% Total Write-ins 4 1.72% Total Write-ins 23 100% Thomas Gasser 229 98.28% Total Write-ins 3 3 0.00% Thomas Gasser 23 100 0.00%			100.00
Precincts fully reported: 1 of 1 1 00 00% and 1 of 1 1 00 00% ballots: 777 brilling 246 100.00% and 1 of 1 1 00 00% and 1 of 1 00 00% and			
Swan Creek Twp. Supervisor (DEM) Precincts fully reported:	Total Write-ins		
Precincts fully reported:	Total:	294	100%
Phillip J. Schilling	Swan Creek Twp. Supervisor (DEM)		
Phillip J. Schilling 246 100.00% Total Write-ins 0 0.00% Total: 246 100% Taymouth Twp. Supervisor (DEM) Precincts fully reported: 2 of 2 100.00% Ballots: 1,146 100.00% Ballots: 1,146 100.00% Total Write-ins 3 0.62% Total: 482 100% Albee Twp. Clerk (DEM) 1 of 1 1 00.00% Ballots: 469 100.00% Total Write-ins 4 1.72% Total Write-ins 4 1.72% Total Write-ins 233 100% Birch Run Twp. Clerk (DEM) 3 of 3 100.00% Ballots: 3 of 3 100.00% Corey Trinklein 541 100.00%			100.00%
Total Write-ins 0 0.00% Total: 246 100% Taymouth Twp. Supervisor (DEM) Precincts fully reported: 2 of 2 100.00% Ballots: 1,146 1.00% Gail A Basner 479 99.38% Total Write-ins 3 0.62% Total: 482 100% Albee Twp. Clerk (DEM) 459 100% Ballots: 469 100.00% Total Write-ins 29 98.28% Total Write-ins 4 1.72% Total Write-ins 23 100% Birch Run Twp. Clerk (DEM) 3 of 3 100.00% Birch Run Twp. Clerk (DEM) 3 of 3 100.00% Ballots: 3 of 3 100.00% Corey Trinklein 3 of 3 100.00% Corey Trinklein 541 100.00%			100 000
Total: 246 100% Taymouth Twp. Supervisor (DEM) Type cincts fully reported: 2 of 2 100.00% Ballots: 1,146 100.00% Ballots: 479 99.38% Total Write-ins 3 0.62% Albee Twp. Clerk (DEM) 1 of 1 100.00% Ballots: 469 100.00% Thomas Gasser 229 98.28% Total Write-ins 4 1.72% Total: 233 100% Birch Run Twp. Clerk (DEM) 3 of 3 100.00% Precincts fully reported: 3 of 3 100.00% Ballots: 3 of 3 100.00% Corey Trinklein 541 100.00%			
Precincts fully reported: 2 of 2 100.00% Ballots: 1,146 Gail A Basner 479 99.38% Total Write-ins 3 0.62% Total: Total: 482 100% Albee Twp. Clerk (DEM) Precincts fully reported: 1 of 1 100.00% Ballots: Thomas Gasser 469 469 Total Write-ins 4 469 47 1.72% Total: Total Write-ins 4 1.72% Total: Total Write-ins 3 of 3 100.00% Birch Run Twp. Clerk (DEM) Precincts fully reported: 3 of 3 100.00% Ballots: Corey Trinklein 541 100.00%	Total:		
Precincts fully reported: 2 of 2 100.00% Ballots: 1,146 Gail A Basner 479 99.38% Total Write-ins 3 0.62% Total: Total: 482 100% Albee Twp. Clerk (DEM) Precincts fully reported: 1 of 1 100.00% Hold 100.00%	Taymouth Twn Supervisor (DFM)		
Ballots: 1,146 Gail A. Basner 479 99,38% Total Write-ins 3 0.62% Total: 482 100% Albee Twp. Clerk (DEM)		2 of 2	100 00%
Total Write-ins 3 0.62% Total: Albee Twp. Clerk (DEM) 482 100% Precincts fully reported: 1 of 1 1 00.00% and 1 00.00% an	Ballots:		
Albee Twp. Clerk (DEM) I of 1 100.00% Precincts fully reported: Ballots: 100ms Gasser 101d Write-ins 100.00% 469 9 98.28% Total Write-ins 100ms Gasser 100ms Gasse			
Albee Twp. Clerk (DEM) Precincts fully reported: Ballots: Thomas Gasser Total Write-ins Total: Birch Run Twp. Clerk (DEM) Precincts fully reported: Birch Run Twp. Clerk (DEM) Precincts fully reported: Ballots: Corey Trinklein 100.00% 3 of 3 100.00% 1,514 Corey Trinklein			
Precincts fully reported: 1 of 1 100.00% Ballots: 469 Thomas Gasser 229 98.28% Total Write-ins 4 1.72% Total: 233 100% Birch Run Twp. Clerk (DEM) Precincts fully reported: 3 of 3 100.00% Ballots: 1,514 Corey Trinklein 541 100.00%	Total:	482	100%
Ballots: 469 Thomas Gasser 229 98.28% Total Write-ins 4 1.72% Total: 233 100% Birch Run Twp. Clerk (DEM) Precincts fully reported: 3 of 3 100.00% Ballots: 1,514 Corey Trinklein 541 100.00%	Albee Twp. Clerk (DEM)		
Thomas Gasser 229 98.28% Total Write-ins 4 1.72% Total: 233 100% Birch Run Twp. Clerk (DEM) 3 of 3 100.00% Precincts fully reported: 3 of 3 100.00% Ballots: 1,514 1 Corey Trinklein 541 100.00%			100.00%
Total Write-ins 4 1.72% Total: 233 100% Birch Run Twp. Clerk (DEM) Precincts fully reported: 3 of 3 100.00% Ballots: 1,514 Corey Trinklein 541 100.00%			00.000
Birch Run Twp. Clerk (DEM) 3 of 3 100.00% Precincts fully reported: Ballots: 0.51 3 of 3 100.00% Corey Trinklein 541 100.00%			
Precincts fully reported: 3 of 3 100.00% Ballots: 1,514 Corey Trinklein 541 100.00%	Total:		
Precincts fully reported: 3 of 3 100.00% Ballots: 1,514 Corey Trinklein 541 100.00%	Direct Dun Turn Clark (DEM)		
Ballots: 1,514 Corey Trinklein 541 100.00%		3 of 3	100.00%
		1,514	
Total Write-ins 0 0.00%	Corey Trinklein Total Write-ins		100.00% 0.00 %







Total:	541	100%
Bridgeport Twp. Clerk (DEM)		
Precincts fully reported:	5 of 5	100.00%
Ballots: Lee Carpenter	2,535 1,441	98.77%
Total Write-ins	18	1.23%
Total:	1,459	100%
Buena Vista Twp. Clerk (DEM)		
Precincts fully reported:	5 of 5	100.00%
Ballots:	1,660	
Barbara Campbell	1,326	99.33%
Total Write-ins	9 1,335	0.67% 100%
Total:	1,335	100%
Carrollton Twp. Clerk (DEM)		
Precincts fully reported:	2 of 2	100.00%
Ballots: Jerry Fritz	1,369 794	99.37%
Total Write-ins	5	0.63%
Total:	799	100%
Chesaning Twp. Clerk (DEM)		
Precincts fully reported:	2 of 2	100.00%
Ballots:	1,245	00.00
Julie C. Paulson Total Write-ins	525 1	99.81% 0.19%
Total:	526	100%
Kochville Twp. Clerk (DEM)		
Precincts fully reported: Ballots:	1 of 1 623	100.00%
Kevin E. Machata	266	98.88%
Total Write-ins	3	1.12%
Total:	269	100%
Maple Grove Twp. Clerk (DEM)		
Precincts fully reported:	1 of 1	100.00%
Ballots:	713	
Tish Yaros Total Write-ins	279 3	98.94% 1.06%
Total:	282	100%
Spaulding Twp. Clerk (DEM)		
Precincts fully reported:	1 of 1	100.00%
Ballots:	543	
Mark L. Seamon	303	100.00%
Total Write-ins Total:	0 303	0.00% 1 00 %
Title bound on Town Clark (DEM)		
Tittabawassee Twp. Clerk (DEM) Precincts fully reported:	4 of 4	100.00%
Ballots:	2,230	
Robert DuCharme	803	99.75%
Total Write-ins	2 805	0.25% 100%
Total:	8005	100%
Albee Twp. Treasurer (DEM)		
Precincts fully reported: Ballots:	1 of 1 469	100.00%
Ronald Kulhanek	228	99.13%
Total Write-ins	2	0.87%
Total:	230	100%
Brady Twp. Treasurer (DEM)		
Precincts fully reported:	1 of 1	100.00%
Ballots: Patricia A. Goodrich	491 187	99.47%
Total Write-ins	1	0.53%
Total:	188	100%
Bridgeport Twp. Treasurer (DEM)		
Bridgeport Twp. Treasurer (DEM) Precincts fully reported:	5 of 5	100.00%







James Ray Secord Jr. Total Write-ins	1,424	98.89%
	16 1,440	1.11% 100%
Total:	1,440	100%
Buena Vista Twp. Treasurer (DEM)		
Precincts fully reported:	5 of 5	100.00%
Ballots:	1,660	
Amy Epperson Total Write-ins	1,286 11	99.15% 0.85 %
	1,297	100%
Total:	1,237	100%
Carrollton Twp. Treasurer (DEM)		
Precincts fully reported:	2 of 2	100.00%
Ballots:	1,369	00.040
Shellene Thurston Total Write-ins	781 6	99.24% 0.76%
Fotal:	787	100%
Chesaning Twp. Treasurer (DEM)		
Precincts fully reported:	2 of 2	100.00%
Ballots:	1,245	
Cathy L. Gross Total Write-ins	571 0	100.00% 0.00 %
	υ 571	100%
Total:	3/1	100%
Fremont Twp. Treasurer (DEM)		
Precincts fully reported: Ballots:	1 of 1 546	100.00%
Melissa Konop	170	99.42%
Total Write-ins	1	0.58%
Fotal:	171	100%
Spaulding Twp. Treasurer (DEM)		
Precincts fully reported:	1 of 1	100.00%
Ballots:	543	
Tiffany Fortier	296	100.00%
Total Write-ins Fotal:	0 296	0.00% 100%
St. Charles Twp. Treasurer (DEM) Precincts fully reported:	2 of 2	100.00%
Ballots:	729	
Dave Adams	253	99.22%
Total Write-ins	2	0.78%
Total:	255	100%
Taymouth Twp. Treasurer (DEM)		
Precincts fully reported:	2 of 2	100.00%
Ballots:	1,146	
Janell Dodak Total Write-ins	469 2	99.58% 0.42%
Total:	471	100%
Albee Twp. Trustee (DEM)		
Precincts fully reported:	1 of 1	100.00%
Ballots:	469	F0 5-1
Gary Lee Briggs Joe Wasmiller	178 162	52.05% 47.37%
Total Write-ins	2	0.58%
Total:	342	100%
Birch Run Twp. Trustee (DEM)		
Precincts fully reported:	3 of 3	100.00%
Ballots:	1,514	
Brady Totten Total Write-ins	556 2	99.64% 0.36 %
Total:	558	100%
Brant Twp. Trustee (DEM) Precincts fully reported:	1 of 1	100.00%
Ballots:	539	100.00%
Ken Smith	129	98.47%
Total Write-ins	2	1.53%
Total:	131	100%







Peaceta Infrarect	D.11 . T T . (DT14)		
Delicit Capital Capi	Bridgeport Twp. Trustee (DEM)		
Research Research 90			100.00%
Darrel I Tabor			23 50%
Seminate 1,126			
			26.80%
State Stat			25.97%
Secret filty reported Section	Total Write-ins	22	0.52%
Receints fully regender 10,000 10	Total:	4,235	100%
Receints fully regender 10,000 10			
Martines 1,000 1	Buena Vista Twp. Trustee (DEM)		
Eddin Eddin Eddin Eddin Eddin Eddin Edding Aber Scharty 958 (2.27 aber Scharty) 948 (2.27 aber Scharty) 928 (2.27 aber Scharty)			100.00%
Vancesc Cury 946 22.728 Nick Jerringhi 3. 26.238 26.238 Dicc Montering 30.7 26.131 Total Wineles 30.7 26.131 Total Wineles 30.7 26.131 Total Wineles 20.67 100.00% Zarollion Typ, Trustee (DEM) 20.67 100.00% Design Daugles 16.9 100.00% Lame Westpid 50.6 44.45% Total Wineles 2.67 100.00% Chesaning Typ, Trustee (DEM) 2.67 100.00% Peecest Ally reported 2.67 100.00% Ballates 1.08 100.00% Total Wineles 1.09 100.00% Total Wineles 1.00			
Main Agening Marie 1928 2025	•		
Brose Michiganing 857 94.37 10.13 10.13 10.13 10.13 10.10 10.10 10.10 10.00			
Total Wine Programment 3.6 10.00% Carrollton Twp, Trustee (DEM) Piestrick billy reported: 2.07 10.000% Didgio Coulying 681 10.000% Orally Dougland 581 10.000% Orally Coulying 581 10.000% Orall Wine Programment 150 10.000% Orall Wine Programment 2.072 10.000% Chesaning Twp, Trustee (DEM) 2.072 10.000% Precision Life Fragment 1.000 90.000% Contact Life Fragment 1.000 90.000% Contact Life Fragment 1.000 90.000% Dates 1.000 90.000% Dates 1.000 90.000% Contact Life Fragment 1.000 90.000% Date Contact Life Fragment 1.000 90.000% Date Contact Life Fragment 1.000 90.000% Contact Life Fragment 1.000 90.000% Contract Life Fragment 1.000 90.000% Contract Life Fragment 1.000 90.000% </td <td></td> <td></td> <td></td>			
Presents fully reported:			0.14%
Pesinds fully reported: 2 of 2	Total:	3,469	100%
Pesinds fully reported: 2 of 2	Carrollton Twn Trustee (DEM)		
Ballots		2 of 2	100.00%
Cray Douglags 691 54.4 698 Cray Michelmen 7 2.6 8 Croket 1,24 100% Croket 1,24 100% Croket 2,12 100.00% Description for Properties 2,12 100.00% Ballotics 2,09 57.73% Croket Information for Properties 882 100% Croket Information for Properties 882 100% James Twp. Trustee (DEM) 101 100.00% James Tup, Trustee (DEM) 101 100.00% Croket 101 100.00% Colspan="2">Colspan="2			100.00%
Jame Newsterbale Total Writerbine 55 4.05% totals 10.05% totals			54.74%
Cate	Jamie Westphal	556	44.69%
Pesaints fully reported:	Total Write-ins		0.56%
Pesint fully reported:	Total:	1,244	100%
Pesint fully reported:	Checaning Twn Tructee (DEM)		
Ballots 1,445 Neer Herberghougheig 509 57,71% Keenschi, Horrak 368 41,72% Total Wireien 882 100% Total Wireien 882 100% James Twp. Trustee (DEM) 1 of 1 100.00% Ballotts 997 99.48% Edward A Nurberg 192 99.48% Total Wireien 10 50.00% Cochville Twp. Trustee (DEM) 10 10 10 Week Ballotts 10		2 of 2	100 00%
peter Hempeberg 359 57,71% Total Wireline 368 41,72% Total Wireline 368 41,72% Total Wireline 50 5,75% Total Wireline 30 5,57% Total Wireline 30 5,57% Total Wireline 30 5,57% Total Wireline 30 5,57% Total Wireline 1 of 1 00,00% Total Wireline 1 of 1 00,00% Total Wireline 1 0,52% Total Wireline 20 30 50% Total Wireline 1 0,61 1 00,00% Total Wireline 20 30 50% Total Wireline 20 50 5			
Total Witherine 5 5.7% totals Ioanes Twp. Trustee (DEM) James Twp. Trustee (DEM) Presente fully reported: 1 of 1 on 0.00% totals 1.00 of 5.2% totals 1.00 of 6.2% totals <td>Peter Hemgesberg</td> <td>509</td> <td>57.71%</td>	Peter Hemgesberg	509	57.71%
			41.72%
Precinate fully reported: 10 f1 100 00%	Total Write-ins		
Precincts fully reported:	Fotal:	882	100%
Precincts fully reported:	James Twp. Trustee (DEM)		
Ballots: 597 Edward A. Nursberg 192 99.48% fotal: 193 100% Cocksi: 193 100% Cocksi: 193 100% Cocksi: 193 100.00% Eallots: 623 100.00% Blood A. Ferrell 231 59.69% Jun Loisano 154 39.79% Solatic: 2 55.28 Solatic: 100.00% 50% Solatic: 100.00% 50% Ballots: 10.00% 50% Total Write-ins 10.00% 50% Solatic: 10.00% 50% Total: 10.00% 50% Spalloting Twp. Trustee (DEM) 100.00% Spalloting Twp. Trustee (DEM) 20% 40.80% Tracial-Pruser 20% 40.80% Agron Sawatzki 10 10.00% Total: 10 10.00% Solatic: 20 0.00% Total Write-ins		1 of 1	100.00%
Total Write-ins folial Write-ins folial in the properties of the presence of the presen			
Cochville Twp. Trustee (DEM) Freeincts fully reported: 1 of 1 100.00% Ballots: 1 of 1 200.00% 1 00.00% 200.00% 200.00% 30.00% <			99.48%
Cochville Twp. Trustee (DEM) Precincts fully reported: 1 of 1 on 0.00% Ballots: 623 Rhond A. Ferrell 231 on 5.65% Jim Loiscano 154 on 5.25% fotal: 387 on 100% Saginaw Twp. Trustee (DEM) Precincts fully reported: 16 of 16 on 0.00% Ballots: 12,051 Lori L. Gorney 5,458 on 9.46% Total Write-ins 1 of 1 on 100.00% Spaulding Twp. Trustee (DEM) 5,599 on 100% Spaulding Twp. Trustee (DEM) 1 of 1 on 0.00% Spaulding Twp. Trustee (DEM) 1 of 1 on 0.00% Spaulding Twp. Trustee (DEM) 1 of 1 on 0.00% Spaulding Twp. Trustee (DEM) 1 of 1 on 0.00% Spaulding Twp. Trustee (DEM) 1 of 1 on 0.00% Track Pluster 1 of 1 on 0.00% Total Write-ins 0 on 0.00% Total Write-ins 1 of 1 on 0.00% Spallots: 2 on 0.00%	Total Write-ins	1	0.52%
Precincts fully reported:	Total:	193	100%
Precincts fully reported:	Kochville Two Trustee (DFM)		
Ballots: 623 Rhonda A Ferrell 231 59,69% Jint Loiscano 154 39,79% Total: 387 100% Saginaw Twp. Trustee (DEM) 387 100% Saginaw Twp. Trustee (DEM) 16 of 16 100.00% Ballots: 12,051 100.00% Lori L. Gorney 5,458 97,48% Total Write-ins 141 2,52% Total Write-ins 141 2,52% Total Write-ins 5,599 100% Spaulding Twp. Trustee (DEM) 5 90 Precincts fully reported: 1 of 1 100.00% Ballots: 543 5 Jay A. Bruns 208 40.86% Tracie Pruster 183 35.95% Aaron Sawatzki 118 23.18% Total Write-ins 0 0.00% Total Write-ins 1 of 1 100.00% Total Write-ins 1 of 1 100.00% Total Write-ins 5 2.24% T	. , ,	1 of 1	100.00%
Bhond A Ferrell 231 59,69% 100 140 140 140 140 140 140 140 140 140			100.00%
Intoiaeane			59.69%
Saginaw Twp. Trustee (DEM) Precinets fully reported:			39.79%
Saginaw Twp. Trustee (DEM) Precincts fully reported:	Total Write-ins	2	0.52%
Precincts fully reported: 16 of 16 ballots: 100.00% ballots: 12,051 Lori L Sorney 5,458 97,48% 97,48% of 24 ballots: 141 2,52% of 25 ball ding the control of 25 ballots: 141 2,52% of 25 ballots: Frecincts fully reported: 1 of 1 100.00% ballots: 1 of 1 100.00% ballots: 543 ballots: 40 86% 59% 59% 59% ballots: 40 86% 59% 59% 59% 59% 59% ballots:	Fotal:	387	100%
Precincts fully reported: 16 of 16 ballots: 100.00% ballots: 12,051 Lori L Sorney 5,458 97,48% 97,48% of 24 ballots: 141 2,52% of 25 ball ding the control of 25 ballots: 141 2,52% of 25 ballots: Frecincts fully reported: 1 of 1 100.00% ballots: 1 of 1 100.00% ballots: 543 ballots: 40 86% 59% 59% 59% ballots: 40 86% 59% 59% 59% 59% 59% ballots:			
Ballots			
Lori L Gorney 5,458 97.48% Total Write-ins 141 2.52% India: 5,599 100% Spaulding Twp. Trustee (DEM) Precincts fully reported: 1 of 1 100.00% Ballots: 543 100.00% Jay A. Bruns 208 40.66% Araon Sawatzki 118 23.18% Arotal Write-ins 0 0.00% India: 509 100% Swan Creek Twp. Trustee (DEM) Precincts fully reported: 1 of 1 1 00.00% Ballots: 737 10.00% Richard Fulmer 218 97.76% Total Write-ins 5 2.24% Total Write-ins 5 2.24%<			100.00%
Total Write-ins 141 2.52% fotal: 5,599 100% Spaulding Twp. Trustee (DEM) Precincts fully reported: 1 of 1 10.00% Ballots: 543 1 Jay A. Bruns 208 40.86% Tracie Prueter 183 35.95% Aaron Sawatzki 118 23.18% Total Write-ins 0 0.00% Total Write-ins 0 0.00% Swan Creek Twp. Trustee (DEM) 1 of 1 1 0.00% Ballots: 7.37 1 Richard Fulmer 218 97.76% Total Write-ins 5 2.24% Total Write-ins 5			97 /199
Fotal: 5,599 100% Spaulding Twp. Trustee (DEM) Spaulding Twp. Trustee (DEM) 300% Precincts fully reported: 1 of			
Precincts fully reported:			100%
Precincts fully reported: 1 of 1 100.00% Ballots: 543		·	
Ballots:			
Jay A. Bruns 208 40.86% Tracie Prueter 183 35.95% Aaron Sawatzki 118 23.18% Total Write-ins 0 0.00% Fotal: 509 100% Swan Creek Twp. Trustee (DEM) Precincts fully reported: 1 of 1 100.00% Ballots: 737 737 Richard Fulmer 218 97.76% Total Write-ins 5 2.24% Total: 223 100% Taymouth Twp. Trustee (DEM) Precincts fully reported: 2 of 2 100.00%			100.00%
Tracie Prueter 183 35.95% Aaron Sawatzki 118 23.18% Total Write-ins 0 0.00% Fotal: 509 100% Swan Creek Twp. Trustee (DEM) Precincts fully reported: 1 of 1 100.00% Ballots: 737 737 Richard Fulmer 218 97.76% Total Write-ins 5 2.24% Total: 223 100% Taymouth Twp. Trustee (DEM) Precincts fully reported: 2 of 2 100.00%			40.86%
Aaron Sawatzki 118 23.18% Total Write-ins 0 0.00% Total: 509 100% Swan Creek Twp. Trustee (DEM) Precincts fully reported: 1 of 1 100.00% Ballots: 737 737 Richard Fulmer 218 97.76% Total Write-ins 5 2.24% Total: 223 100% Taymouth Twp. Trustee (DEM) Precincts fully reported: 2 of 2 100.00%			
Total Write-ins 0 0.00% Total: 509 100% Swan Creek Twp. Trustee (DEM) 1 of 1 100.00% Precincts fully reported: 737 737 Richard Fulmer 218 97.76% Total Write-ins 5 2.24% Total: 223 100% Taymouth Twp. Trustee (DEM) 2 of 2 100.00%			23.18%
Swan Creek Twp. Trustee (DEM) Precincts fully reported:			0.00%
Precincts fully reported: 1 of 1 100.00% Ballots: 737 Richard Fulmer 218 97.76% Total Write-ins 5 2.24% Fotal: 223 100% Faymouth Twp. Trustee (DEM) Precincts fully reported: 2 of 2 100.00%	Total:	509	100%
Precincts fully reported: 1 of 1 100.00% Ballots: 737 Richard Fulmer 218 97.76% Total Write-ins 5 2.24% Total: 223 100% Taymouth Twp. Trustee (DEM) Precincts fully reported: 2 of 2 100.00%	Civen Cheek Turn Turetee (DEAA)		
Ballots: 737 Richard Fulmer 218 97.76% Total Write-ins 5 2.24% Total: 223 100% Taymouth Twp. Trustee (DEM) Precincts fully reported: 2 of 2 100.00%		4 .54	100.000
Richard Fulmer 218 97.76% Total Write-ins 5 2.24% Total: 223 100% Taymouth Twp. Trustee (DEM) Precincts fully reported: 2 of 2 100.00%			100.00%
Total Write-ins 5 2.24% Total: 223 100% Taymouth Twp. Trustee (DEM) Precincts fully reported: 2 of 2 100.00%			97.76%
Taymouth Twp. Trustee (DEM) 223 100% Precincts fully reported: 2 of 2 100.00%			2.24%
Precincts fully reported: 2 of 2 100.00%	Total:		100%
Precincts fully reported: 2 of 2 100.00%	Toymouth Two Tructos (DENA)		
		2 05 2	100 00%
ballots.	Ballots:	1,146	100.00%








	442	98.22%
Total Write-ins	8	1.78%
Total:	450	100%
Tittabawassee Twp. Trustee (DEM)		
Precincts fully reported:	4 of 4	100.00%
Ballots:	2,230	
Ruth M. Averill	802	99.26%
Total Write-ins	6	0.74%
Total:	808	100%
Zilwaukee Twp. Trustee (DEM)		
Precincts fully reported:	1 of 1	100.00%
Ballots:	26	
Dave Bradt	2	20.00%
Tina M. Gutierrez Total Write-ins	8 0	80.00% 0.00%
Fotal:	10	100%
James Twp. Park Commissioner (DEM)		
Precincts fully reported:	1 of 1	100.00%
Ballots:	597	. 55.00%
Sherri L. Ballosh-Hancock	180	54.22%
Alexis L. Hancock	149	44.88%
Total Write-ins	3	0.90%
Fotal:	332	100%
Thomas Twp. Park Commissioner (DEM)		
Precincts fully reported:	7 of 7	100.00%
Ballots:	3,755	0
Craig Blower Total Write-ins	1,163 74	94.02% 5.98 %
Total:	1,237	100%
Delegate for Albee Township Precinct 1 (DEM)		
Precincts fully reported: Ballots:	1 of 1 469	100.00%
Steven D. Lamb	215	98.17%
Total Write-ins	4	1.83%
Fotal:	219	100%
Delegate for Birch Run Township Precinct 2 (DEM)		
Precincts fully reported:	1 of 1	100.00%
Ballots:	317	
John A. Barnum	136	100.00%
Total Write-ins Fotal:	0 136	0.00% 1 00 %
Delegants for Delegant Township Descined O (DEM)		
Delegate for Bridgeport Township Precinct 2 (DEM) Precincts fully reported:	1 of 1	100.00%
Ballots:	382	100.00%
Tammy Dowell-Bieszke	173	53.56%
Ceylon Williams-Bettis Total Write-ins	145 5	44.89%
		1.55%
Fotal:	323	100%
Delegate for Bridgeport Township Precinct 5 (DEM)		100.00%
Precincts fully reported:	1 of 1	
Precincts fully reported: Ballots:	442	00.070
Precincts fully reported: Ballots: Barbara Kemp-Lauria	442 193	98.97% 1.03 %
Precincts fully reported: Ballots: Barbara Kemp-Lauria Total Write-ins	442	98.97% 1.03% 100%
Precincts fully reported: Ballots: Barbara Kemp-Lauria Total Write-ins	442 193 2	1.03%
Precincts fully reported: Ballots: Barbara Kemp-Lauria Total Write-ins Total: Delegate for Buena Vista Charter Township Precinct 2 (DEM)	442 193 2 195	1.03% 100%
Precincts fully reported: Ballots: Barbara Kemp-Lauria Total Write-ins	442 193 2	1.03%
Precincts fully reported: Ballots: Barbara Kemp-Lauria Total Write-ins Total: Delegate for Buena Vista Charter Township Precinct 2 (DEM) Precincts fully reported: Ballots: Marva Gordon	1 of 1 383 297	1.03% 100% 100.00% 96.12%
Precincts fully reported: Ballots: Barbara Kemp-Lauria Total Write-ins Total: Delegate for Buena Vista Charter Township Precinct 2 (DEM) Precincts fully reported: Ballots: Marva Gordon Total Write-ins	442 193 2 195	1.03% 100%
Precincts fully reported: Ballots: Barbara Kemp-Lauria Total Write-ins Total: Delegate for Buena Vista Charter Township Precinct 2 (DEM) Precincts fully reported: Ballots: Marva Gordon Total Write-ins Total:	1 of 1 383 297 12	1.03% 100% 100.00% 96.12% 3.88%
Precincts fully reported: Ballots: Barbara Kemp-Lauria Total Write-ins Total: Delegate for Buena Vista Charter Township Precinct 2 (DEM) Precincts fully reported: Ballots: Marva Gordon Total Write-ins Total Write-ins Total: Delegate for City of Saginaw Precinct 1 (DEM)	1 of 1 383 297 12 309	1.03% 100% 100.00% 96.12% 3.88% 100%
Ballots: Barbara Kemp-Lauria Total Write-ins Total: Delegate for Buena Vista Charter Township Precinct 2 (DEM) Precincts fully reported: Ballots: Marva Gordon	1 of 1 383 297 12	1.03% 100% 100.00% 96.12% 3.88%
Precincts fully reported: Ballots: Barbara Kemp-Lauria Total Write-ins Total: Delegate for Buena Vista Charter Township Precinct 2 (DEM) Precincts fully reported: Ballots: Marva Gordon Total Write-ins Total: Delegate for City of Saginaw Precinct 1 (DEM) Precincts fully reported:	1 of 1 383 297 12 309	1.03% 100% 100.00% 96.12% 3.88% 100%





ElectionReperting



Delegate for City of Saginaw Precinct 2 (DEM)		
Precincts fully reported:	1 of 1 249	100.00%
Ballots: Joyce Harvin	198	99.50%
Total Write-ins	1	0.50%
Total:	199	100%
Delegate for City of Saginaw Precinct 7 (DEM)		100.000
Precincts fully reported: Ballots:	1 of 1 511	100.00%
Eric J. Hinojosa	402	95.94%
Total Write-ins	17	4.06%
Total:	419	100%
Delegate for City of Saginaw Precinct 10 (DEM)		
Precincts fully reported:	1 of 1	100.00%
Ballots:	563	
Kyle A. Bostwick	349	95.36%
Total Write-ins	17	4.64%
Total:	366	100%
Delegate for City of Saginaw Precinct 14 (DEM)		
Precincts fully reported: Ballots:	1 of 1 866	100.00%
Ruth Ann Knapp	562	99.47%
Total Write-ins	3	0.53%
Total:	565	100%
Delegate for City of Saginaw Precinct 16 (DEM)		
Precincts fully reported:	1 of 1	100.00%
Ballots:	843	100.00%
Louis Rocha	538	99.26%
Total Write-ins	4	0.74%
otal:	542	100%
Delegate for Saginaw Township Precinct 1 (DEM)		
Precincts fully reported:	1 of 1	100.00%
Ballots:	573	
Stuart Fielder	308	97.78%
Total Write-ins	7	2.22%
Total:	315	100%
Delegate for Saginaw Township Precinct 5 (DEM)		
Precincts fully reported:	1 of 1	100.00%
Ballots:	894	
Mary E. Daly Richard Honig	386 241	60.88% 38.01%
Total Write-ins	7	1.10%
otal:	634	100%
Delegate for Saginaw Township Precinct 9 (DEM)		
Precincts fully reported:	1 of 1	100.00%
Ballots:	899	
Judith Lincoln	317	34.57%
Kathy Novak Tim Novak	292 306	31.84% 33.37%
Total Write-ins	2	0.22%
Total:	917	100%
Delegate for Saginaw Township Precinct 10 (DEM)		
Pelegate for Saginaw Township Precinct TO (DEM) Precincts fully reported:	1 of 1	100.00%
Ballots:	878	100.00%
Lisa R. Coney	325	53.72%
Amy Davis-Comstock	275	45.45%
Total Write-ins	5	0.83%
Total:	605	100%
Delegate for Saginaw Township Precinct 14 (DEM)		
Precincts fully reported:	1 of 1	100.00%
Ballots:	885 343	99.42%
Alan J. Butler Total Write-ins	343 2	99.42% 0.58%
		100%
otal:	345	
Fotal:	345	100%








Precincts fully reported:	1 of 1	100.00%
Ballots:	314	
Lisa Ingram Total Write-ins	133 0	100.00% 0.00 %
Total:	133	100%
Delegate for Tittabawassee Township Precinct 2 (DEM) Precincts fully reported:	1 of 1	100.00%
Ballots:	586	
Ruth M. Averill Total Write-ins	181 2	98.91% 1.09 %
Fotal:	183	100%
United States Senator (REP)		
Precincts fully reported:	85 of 85	100.00%
Ballots: John James	46,871 15,900	99.68%
Total Write-ins	51	0.32%
Total:	15,951	100%
Representative in Congress 4th District (REP)		
Precincts fully reported:	41 of 41	100.00%
Ballots: John Moolenaar	23,249 10,384	99.85%
Total Write-ins	10,384	99.85% 0.15 %
Total:	10,400	100%
Representative in Congress 5th District (REP)		
Precincts fully reported:	44 of 44	100.00%
Ballots:	23,622	06.050
Tim Kelly Earl Lackie	4,775 748	86.25% 13.51%
Total Write-ins	13	0.23%
Total:	5,536	100%
State Representative 85th District (REP)		
Precincts fully reported:	12 of 12	100.00%
Ballots:	6,013	22.722
Ben Frederick Total Write-ins	2,813 8	99.72% 0.28 %
Total:	2,821	100%
State Representative 94th District (REP)		
Precincts fully reported:	40 of 40	100.00%
Ballots:	25,414	
Rodney Wakeman Total Write-ins	10,022 17	99.83% 0.17%
Total:	10,039	100%
	10,002	100%
State Representative 95th District (REP)	33 of 33	100.00%
Precincts fully reported: Ballots:	15,444	100.00%
Charlotte DeMaet	2,594	99.23%
Total Write-ins	20	0.77%
Total:	2,614	100%
Sheriff (REP)		
Precincts fully reported: Ballots:	85 of 85 46,871	100.00%
Rick Riebschleger	12,732	99.10%
Total Write-ins	116	0.90%
Total:	12,848	100%
County Commissioner District 1 (REP)		
Precincts fully reported:	8 of 8	100.00%
Ballots: Kathy Dwan	4,445	99.75%
Total Write-ins	1,587 4	99.75% 0.25 %
	1,591	100%
Total:		
County Commissioner District 3 (REP) Precincts fully reported:	7 of 7	100.00%
Ballots:	5,704	
County Commissioner District 3 (REP) Precincts fully reported:		100.00% 99.83% 0.17 %





County Commissioner District 4 (REP)		
Precincts fully reported: Ballots:	7 of 7 4,107	100.00%
Rich Spitzer	944	99.79%
Total Write-ins	2	0.21%
Total:	946	100%
County Commissioner District 5 (REP)		
Precincts fully reported:	10 of 10	100.00%
Ballots:	5,345	22.722
Jim Theisen Total Write-ins	2,272 5	99.78% 0.22%
Total:	2,277	100%
County Commissionerr District 6 (REP)		
Precincts fully reported: Ballots:	10 of 10 4,657	100.00%
Kyle Harris	1,938	99.69%
Total Write-ins	6	0.31%
Total:	1,944	100%
County Commissioner District 7 (REP)		
Precincts fully reported:	8 of 8	100.00%
Ballots: Carol E. Ewing	4,734 1,402	99.57%
Total Write-ins	6	0.43%
Total:	1,408	100%
County Commissioner District 8 (REP)		
Precincts fully reported:	9 of 9	100.00%
Ballots:	4,675	
Dennis Krafft	2,152	99.77%
Total Write-ins	5	0.23%
Total:	2,157	100%
Birch Run Twp. Supervisor (REP)		
Precincts fully reported:	3 of 3	100.00%
Ballots: Raymond Letterman	1,514 612	99.51%
Total Write-ins	3	0.49%
Total:	615	100%
Blumfield Twp. Supervisor (REP)		
Precincts fully reported:	1 of 1	100.00%
Ballots:	546	
Wesley A. Reinbold	301	99.67% 0.33%
Total Write-ins Total:	1 302	100%
Brady Twp. Supervisor (REP)		
Precincts fully reported: Ballots:	1 of 1 491	100.00%
Steve Kienitz	233	99.57%
Total Write-ins	1	0.43%
Total:	234	100%
Total.		
Brant Twp. Supervisor (REP) Precincts fully reported:	1 of 1	100.00%
Brant Twp. Supervisor (REP) Precincts fully reported: Ballots:	539	
Brant Twp. Supervisor (REP) Precincts fully reported:		100.00% 48.36% 51.64%
Brant Twp. Supervisor (REP) Precincts fully reported: Ballots: Richard Burtch	539 147	48.36%
Brant Twp. Supervisor (REP) Precincts fully reported: Ballots: Richard Burtch Robert Fowler Total Write-ins	539 147 157	48.36% 51.64%
Brant Twp. Supervisor (REP) Precincts fully reported: Ballots: Richard Burtch Robert Fowler Total Write-ins Total:	539 147 157 0	48.36% 51.64% 0.00%
Brant Twp. Supervisor (REP) Precincts fully reported: Ballots: Richard Burtch Robert Fowler Total Write-ins Total: Chapin Twp. Supervisor (REP)	539 147 157 0 304	48.36% 51.64% 0.00% 100%
Brant Twp. Supervisor (REP) Precincts fully reported: Ballots: Richard Burtch Robert Fowler Total Write-ins Total:	539 147 157 0	48.36% 51.64% 0.00% 100%
Brant Twp. Supervisor (REP) Precincts fully reported: Ballots: Richard Burtch Robert Fowler Total Write-ins Total: Chapin Twp. Supervisor (REP) Precincts fully reported: Ballots: Robb Carl Maynard	539 147 157 0 304	48.36% 51.64% 0.00% 100%
Brant Twp. Supervisor (REP) Precincts fully reported: Ballots: Richard Burtch Robert Fowler Total Write-ins Total: Chapin Twp. Supervisor (REP) Precincts fully reported: Ballots: Robb Carl Maynard Total Write-ins	539 147 157 0 304	48.36% 51.64% 0.00% 100%
Brant Twp. Supervisor (REP) Precincts fully reported: Ballots: Richard Burtch Robert Fowler Total Write-ins Total: Chapin Twp. Supervisor (REP) Precincts fully reported: Ballots: Robb Carl Maynard Total Write-ins Total:	1 of 1 183 108 1	48.36% 51.64% 0.00% 100% 100.00% 99.08% 0.92%
Brant Twp. Supervisor (REP) Precincts fully reported: Ballots: Richard Burtch Robert Fowler Total Write-ins Total: Chapin Twp. Supervisor (REP) Precincts fully reported: Ballots: Robb Carl Maynard Total Write-ins Total: Chesaning Twp. Supervisor (REP)	1 of 1 183 108 1 109	48.36% 51.64% 0.00% 100% 100.00% 99.08% 0.92% 100%
Brant Twp. Supervisor (REP) Precincts fully reported: Ballots: Richard Burtch Robert Fowler Total Write-ins Total: Chapin Twp. Supervisor (REP) Precincts fully reported: Ballots: Robb Carl Maynard Total Write-ins Total:	1 of 1 183 108 1	48.36% 51.64% 0.00% 100% 100.00% 99.08% 0.92%








Paserts My spervisor (REP) Paserts My spe			
Personal Niver poster 1971 100 00% 100	Total Write-ins		
Peeland All Pragretate 1 of 1 10 00 00 to 10 to	Total:	417	100%
Peeland All Pragrated 15 10 00 00 10 10 10 10 10 10 10 10 10 10	Frankenmuth Twn Supervisor (RFD)		
Balance		1 of 1	100.00%
Total Wineline 0,0 0,00			
Freemath Hyr patries 324 100 h Personal Hyr patries 10 f 1 00 00 % 10 0	Tim Hildner	324	100.00%
Personant Tup, Supervisor (REP)	Total Write-ins	0	0.00%
Percental fully reported: fu	Total:	324	100%
Percental fully reported: fu	Fremont Twp. Supervisor (REP)		
bonde La Clair Total Wire-iew 0 0.00 to 0.00		1 of 1	100.00%
Total Wineine 25 100 color Intense Thyp. Supervisor (REP) 1 of			
Seminary Supervisor (REP)			
Presents fully reported: 1 of 1 100 00% 1 100 00% 100 00% 1 100 00% 1 100 00% 1 100 00% 1 100 00% 1 100 00% 100			
Peerint fully reported: 101 100 00	otal:	233	100%
Ballots	James Twp. Supervisor (REP)		
Element Islam 200 9.55.0% Total Witchen 10.05.0% 10.05.0% Otal: 30.00 10.00% Dones Infly reported. 9.12% 10.00% Statien J. Brown 20 9.91.2% Statien J. Brown 20 9.91.2% Statien J. Brown 20 9.91.2% Total Witchen 20 9.91.2% Carefield Twp. Supervisor (REP) 10.00% 10.00% Bardial Glark 30 4.07% John Scholler 10 9.00% Total Witchen 10 9.00% Warrion Twp. Supervisor (REP) 20 10 Warrion Twp. Supervisor (REP) 20 10			100.00%
Total Withering (right) 1 5.00 kg/s Colonsefield Twp. Supervisor (REP) 1 of 1 of 1 of 100 of 10			00 50%
Pesinter fully reported:	Total:		
Penints fully reported:	Ionesfield Twp. Supervisor (RFP)		
Ballers 95 als stangers 25 als stangers 90 selz to to to the		1 of 1	100 00%
Total Withins (base) 2 0.88 h (base) Interest (base) 328 100% (base) Askefield Twp. Supervisor (REP) 1 of 1 of 0.00% (base) 1 0.00% (base) Balotz 93 46.73% (base) 28.20% (base) Johne Schmidt 10 52.27% (base) 20.00% (base) 20.00% (base) Total Wither (base) 10 1 of 1 of 1 of 1 of 2.27% (base) 1 of 1 of 1 of 2.27% (base) 1 of 2.27			. 30.00%
Precinct fully reported: 1 of 1			
Jackfield Twp. Supervisor (REP) _Pecinate fully reported: 1 of 1 of 1 of 3 of 3 of 3 of 3 of 3 of			
Peneintaf fully reported:	Total:	228	100%
Ballots' 338 46.73% Shrinke Schmidt 106 55.27% Yotal Wirk-ins 100 0.00% Yotal Wirk-ins 109 100% Warrion TWp. Supervisor (REP) 1 of 1 1 0.00% Precincts fully reported: 102 99.03% Ballots 102 99.03% Yotal: 103 100% Yotal: 103 100% Yotal: 100 99.03% Yotal: 103 100% Yotal: 2 of 2 10.00%	akefield Twp. Supervisor (REP)		
Brandal Clark 93 4.73% Dotar Write-ins 0 0.00% Intell 199 100% Warion Twp. Supervisor (REP) 191 100.00% Ballots 197 100.00% Ballots 190 99.03% Total Write-ins 10 99.03% Total Write-ins 10 100% Richland Twp. Supervisor (REP) 2 of 2 1000% Richland Twp. Supervisor (REP) 2 of 2 1000% Richland Twp. Supervisor (REP) 2 of 2 1000% Brian R. Forderick 366 50.00% Joe F Ward 36 50.00% Vale 2 of 2 2 of 2 St. Charles Twp. Supervisor (REP) 2 of 2 100.00% St. Charles Twp. Supervisor (REP) 2 of 2 100.00% Sp. Charles Twp. Supervisor (REP) 2 of 2 100.00% Total Write-ins 2 of 2 100.00% Total Write-ins 2 of 2 100.00% Total Write-ins 2 of 2 100.00%			100.00%
100 100			A6 720
total Write-inis (total Write-inis (total Write-inis fully reported: Interest fully reported: Inte			
Marion Twp. Supervisor (REP)			
Precincts fully reported: 1 of 1 blooms blaids: 1 00 memory blaids: 1 00 memory blaids: 1 00 memory blooms blooms blooms blaids: 1 00 memory blooms bloo	Total:	199	100%
Precincts fully reported: 1 of 1 blooms blaids: 1 00 memory blaids: 1 00 memory blaids: 1 00 memory blooms blooms blooms blaids: 1 00 memory blooms bloo	Marion Twp. Supervisor (REP)		
Pay Shoitz 102 99.03% Total Write-ins 103 0.97% Precincts fully reported: 2 of 2 100.00% Ballots: 1,268 50.00% Brian R. Frederick 386 50.00% Joel F. Wardin 386 50.00% Yotal: 72 100% St. Charles Twp. Supervisor (REP) 2 of 2 100% St. Charles Twp. Supervisor (REP) 2 of 2 100.00% St. Charles Twp. Supervisor (REP) 2 of 2 100.00% St. Charles Twp. Supervisor (REP) 2 of 2 100.00% Total Write-ins 2 of 2 100.00% Total Write-ins 2 of 2 100.00% Total Write-ins 2 of 2 100.00% Precincts fully reported: 2 of 2 100.00% Ballots: 2 of 2 100.00% Total Write-ins 4 50 9.94% Total Write-ins 7 of 7 100.00% Total Write-ins 7 of 7 100.00% Total Write-ins 7 of 7 100.00%		1 of 1	100.00%
Total Write-ins 1 0.97% total with incident of late of the late of th			
Richland Twp. Supervisor (REP) 2 of 2 100.00% Precincts fully reported: 1,268 1 Ballots: 1,268 1 Drian R. Frederick 368 50.00% Joel F. Wardin 364 49.74% Total Write-ins 2 of 2 0.06% St. Charles Twp. Supervisor (REP) 2 of 2 100.00% Ballots: 2 of 2 100.00% Donald L. Ackerman 258 99.31% Total Write-ins 1 0.30% Total Write-ins 1 0.00% Total Write-ins 2 of 2 100.00% Total Write-ins 3 0.66% Total Write-ins 3 0.66% Total Write-ins 7 of 7 100.00% Ballots: 3 0.66% Total Write-ins 3 0.66% Total Write-ins 3 0.66% Total Write-ins 3 0.66% Total Write-ins 7 of 7 100.00%			
Richland Twp. Supervisor (REP) Precincts fully reported: 2 of 2 100.00% Ballots: 1,268 11.268 Brian R. Frederick 386 50.00% Joel F. Wardin 384 49.74% Total Wirte-ine 2 0.26% Total Wirte-ine 2 of 2 100.00% Ballots: 729 Donald L. Ackerman 258 99.61% Total Wirte-ine 1 0.39% Total: 259 100% Faymouth Twp. Supervisor (REP) 2 1 Faymouth Twp. Supervisor (REP) 2 of 2 100.00% Faymouth Twp. Supervisor (REP) 2 of 2 100.00% Faymouth Twp. Supervisor (REP) 2 of 2 100.00% Faymouth Twp. Supervisor (REP) 3 0.66% Total Write-ins 3 0.66% Total Write-ins 3 0.66% Total Write-ins 7 of 7 100.00% State of the state of			
Precinets fully reported: 2 of 2 bloos: 100.00% blois: 1,268 1,268 50.00% bloos: 386 50.00% bloos:	Total:	103	
Ballots: 1,268 Brian R. Frederick 384 50.00% Spel F. Wardin 384 49.74% Total Write-ins 2 0.26% Otal: 772 100% St. Charles Twp. Supervisor (REP) 2 of 2 100.00% Ballots: 729 100.00% Donald L. Ackerman 258 9.61% Total Write-ins 1 0.39% Total Write-ins 2 of 2 100.00% Ballots: 1,146 1.00% Total Write-ins 2 of 2 100.00% Ballots: 1,146 1.00% Total Write-ins 3 0.66% Total Write-ins 3 0.66% Total Write-ins 450 99.34% Total Write-ins 7 of 7 100.00% Total Write-ins 7 of 7 100.00% Total Write-ins 3,755 100.00% Total Write-ins 3,755 100.00% Total Write-ins 3,755 100.00% Total			100%
Brian R. Frederick 386 50.00% Joel F. Wardin 384 49.74% Total Write-ins 2 0.26% St. Charles Twp. Supervisor (REP) 772 100% Ballots: 729 100.00% Ballots: 729 100.00% Total Write-ins 1 9.916% Total Write-ins 1 0.39% Total Write-ins 2.59 100% Ballots: 2.50 1 0.00% Dennis A. Fent 450 99.34% 0.00% 0	Richland Twp. Supervisor (REP)		100%
Deli F. Wardin 384 49.74% Total Write-ins 2 0.26% 100% 1	Precincts fully reported:	2 of 2	
Total Write-ins 2 0.26% total: 772 total 100% total: 772 total 100% total: 2 0.62 total: 100.00% total: 2 0.62 total: 100.00% total: 2 0.62 total: 100.00% total: 2.06 total: 7.29 total Write-ins 9.9.61% total Write-ins 1 0.39% total: 9.9.61% total Write-ins 0.00% total: 2.07 total Write-ins 2.07 total Write-ins 2.07 total Write-ins 1.146 total Write-ins 9.9.34% total Write-ins 9.9.34% total Write-ins 9.9.34% total Write-ins 9.9.34% total Write-ins 9.0.66% total:	Precincts fully reported: Ballots:	2 of 2 1,268	100.00%
Precincts fully reported: 2 of 2 100.00% Ballots: 729 Donald L. Ackerman 258 99.61% Total Write-ins 1 0.39% Total Write-ins 259 100% Total Write-ins 250 100% Total Write	Precincts fully reported: Ballots: Brian R. Frederick	2 of 2 1,268 386	100.00%
Precincts fully reported:	Precincts fully reported: Ballots: Brian R. Frederick Joel F. Wardin	2 of 2 1,268 386 384	100.00% 50.00% 49.74%
Precincts fully reported:	Precincts fully reported: Ballots: Brian R. Frederick Joel F. Wardin Total Write-ins	2 of 2 1,268 386 384 2	100.00% 50.00% 49.74% 0.26 %
Ballots:	Precincts fully reported: Ballots: Brian R. Frederick Joel F. Wardin Total Write-ins	2 of 2 1,268 386 384 2	100.00% 50.00% 49.74% 0.26 %
Total Write-ins 1 0.39% Total: 259 100% Taymouth Twp. Supervisor (REP) Precincts fully reported: 2 of 2 100.00% Ballots: 1,146 1,146 Dennis A. Fent 450 99.34% Total Write-ins 3 0.66% Total: 453 100% Thomas Twp. Supervisor (REP) Precincts fully reported: 7 of 7 100.00% Ballots: 3,755 Robert A. Weise 1,520 99.80% Total Write-ins 3 0.20%	Precincts fully reported: Ballots: Brian R. Frederick Joel F. Wardin Total Write-ins Total: St. Charles Twp. Supervisor (REP)	2 of 2 1,268 386 384 2 772	100.00% 50.00% 49.74% 0.26% 100%
Fotal: 259 100% Faymouth Twp. Supervisor (REP) Frecincts fully reported: 2 of 2 100.00% Ballots: 450 99.34% Total Write-ins 3 0.66% Total: 453 100% Thomas Twp. Supervisor (REP) Precincts fully reported: 7 of 7 100.00% Ballots: 3,755 Robert A. Weise 1,520 99.80% Total Write-ins 3 0.20%	Precincts fully reported: Ballots: Brian R. Frederick Joel F. Wardin Total Write-ins Total: St. Charles Twp. Supervisor (REP) Precincts fully reported: Ballots:	2 of 2 1,268 386 384 2 772	100.00% 50.00% 49.74% 0.26% 100%
Precincts fully reported:	Precincts fully reported: Ballots: Brian R. Frederick Joel F. Wardin Total Write-ins Total: St. Charles Twp. Supervisor (REP) Precincts fully reported: Ballots: Donald L. Ackerman	2 of 2 1,268 386 384 2 772	100.00% 50.00% 49.74% 0.26% 100% 100.00%
Precincts fully reported: 2 of 2 100.00% Ballots: 1,146 Dennis A. Fent 450 99.34% Total Write-ins 3 0.66% Total: 453 100% Thomas Twp. Supervisor (REP) Precincts fully reported: 7 of 7 100.00% Ballots: 3,755 Robert A. Weise 1,520 99.80% Total Write-ins 3 0.20%	Precincts fully reported: Ballots: Brian R. Frederick Joel F. Wardin Total Write-ins Total: St. Charles Twp. Supervisor (REP) Precincts fully reported: Ballots: Donald L. Ackerman Total Write-ins	2 of 2 1,268 386 384 2 772	100.00% 50.00% 49.74% 0.26% 100% 100.00% 99.61% 0.39%
Ballots:	Precincts fully reported: Ballots: Brian R. Frederick Joel F. Wardin Total Write-ins Total: St. Charles Twp. Supervisor (REP) Precincts fully reported: Ballots: Donald L. Ackerman Total Write-ins	2 of 2 1,268 386 384 2 772	100.00% 50.00% 49.74% 0.26% 100% 100.00% 99.61% 0.39%
Dennis A. Fent 450 99.34% Total Write-ins 3 0.66% Total: 453 100% Frecincts fully reported: 7 of 7 100.00% Ballots: 3,755 Robert A. Weise 1,520 99.80% Total Write-ins 3 0.20%	Precincts fully reported: Ballots: Brian R. Frederick Joel F. Wardin Total Write-ins Fotal: St. Charles Twp. Supervisor (REP) Precincts fully reported: Ballots: Donald L. Ackerman Total Write-ins Fotal: Fotal: Fotal: Faymouth Twp. Supervisor (REP)	2 of 2 1,268 386 384 2 772	100.00% 50.00% 49.74% 0.26% 100% 100.00% 99.61% 0.39% 100%
Total Write-ins 3 0.66% Total: 453 100% Thomas Twp. Supervisor (REP) Precincts fully reported: 7 of 7 100.00% Ballots: 3,755 Robert A. Weise 1,520 99.80% Total Write-ins 3 0.20%	Precincts fully reported: Ballots: Brian R. Frederick Joel F. Wardin Total Write-ins Total: St. Charles Twp. Supervisor (REP) Precincts fully reported: Ballots: Donald L. Ackerman Total Write-ins Total: Total Write-ins Total: Taymouth Twp. Supervisor (REP) Precincts fully reported:	2 of 2 1,268 386 384 2 772	100.00% 50.00% 49.74% 0.26% 100% 100.00% 99.61% 0.39% 100%
Frecincts fully reported: 7 of 7 100.00% Ballots: 3,755 Robert A. Weise 1,520 99.80% Total Write-ins 3 0.20%	Precincts fully reported: Ballots: Brian R. Frederick Joel F. Wardin Total Write-ins Fotal: St. Charles Twp. Supervisor (REP) Precincts fully reported: Ballots: Donald L. Ackerman Total Write-ins Fotal: Faymouth Twp. Supervisor (REP) Precincts fully reported: Ballots:	2 of 2 1,268 386 384 2 772 2 of 2 729 258 1 259	100.00% 50.00% 49.74% 0.26% 100% 100.00% 100.00%
Precincts fully reported: 7 of 7 100.00% Ballots: 3,755 Robert A. Weise 1,520 99.80% Total Write-ins 3 0.20%	Precincts fully reported: Ballots: Brian R. Frederick Joel F. Wardin Total Write-ins Total: St. Charles Twp. Supervisor (REP) Precincts fully reported: Ballots: Donald L. Ackerman Total Write-ins Total: Taymouth Twp. Supervisor (REP) Precincts fully reported: Ballots: Dennis A. Fent	2 of 2 1,268 386 384 2 772 2 of 2 729 258 1 259	100.00% 50.00% 49.74% 0.26% 100% 100.00% 99.61% 0.39% 100% 100.00%
Precincts fully reported: 7 of 7 100.00% Ballots: 3,755 Robert A. Weise 1,520 99.80% Total Write-ins 3 0.20%	Precincts fully reported: Ballots: Brian R. Frederick Joel F. Wardin Total Write-ins Total: St. Charles Twp. Supervisor (REP) Precincts fully reported: Ballots: Donald L. Ackerman Total Write-ins Total: Taymouth Twp. Supervisor (REP) Precincts fully reported: Ballots: Dennis A. Fent Total Write-ins	2 of 2 1,268 386 384 2 772 2 of 2 729 258 1 259	100.00% 50.00% 49.74% 0.26% 100% 100.00% 99.61% 0.39% 100% 100.00%
Robert A. Weise 1,520 99.80% Total Write-ins 3 0.20%	Precincts fully reported: Ballots: Brian R. Frederick Joel F. Wardin Total Write-ins Total: St. Charles Twp. Supervisor (REP) Precincts fully reported: Ballots: Donald L. Ackerman Total Write-ins Total: Taymouth Twp. Supervisor (REP) Precincts fully reported: Ballots: Dennis A. Fent Total Write-ins Total Write-ins Total Write-ins Total Write-ins	2 of 2 1,268 386 384 2 772 2 of 2 729 258 1 259	100.00% 50.00% 49.74% 0.26% 100% 100.00% 99.61% 0.39% 100% 100.00%
Total Write-ins 3 0.20%	Precincts fully reported: Ballots: Brian R. Frederick Joel F. Wardin Total Write-ins Total: St. Charles Twp. Supervisor (REP) Precincts fully reported: Ballots: Donald L. Ackerman Total Write-ins Total: Taymouth Twp. Supervisor (REP) Precincts fully reported: Ballots: Dennis A. Fent Total Write-ins	2 of 2 1,268 386 384 2 772 2 of 2 729 258 1 259 2 of 2 1,146 450 3 453	100.00% 50.00% 49.74% 0.26% 100% 100.00% 99.61% 0.39% 100% 100.00% 99.34% 0.66% 100%
	Ballots: Brian R. Frederick Joel F. Wardin Total Write-ins Total: St. Charles Twp. Supervisor (REP) Precincts fully reported: Ballots: Donald L. Ackerman Total Write-ins Total: Taymouth Twp. Supervisor (REP) Precincts fully reported: Ballots: Dennis A. Fent Total Write-ins Total Write-ins Total: Thomas Twp. Supervisor (REP) Precincts fully reported: Ballots: Ballots: Dennis A. Fent Total Write-ins Total: Thomas Twp. Supervisor (REP)	2 of 2 1,268 386 384 2 772 2 of 2 729 258 1 259 2 of 2 1,146 450 3 453	100.00% 50.00% 49.74% 0.26% 100% 100.00% 99.61% 0.39% 100% 100.00% 99.34% 0.66% 100%
1.020 100%	Precincts fully reported: Ballots: Brian R. Frederick Joel F. Wardin Total Write-ins Total: St. Charles Twp. Supervisor (REP) Precincts fully reported: Ballots: Donald L. Ackerman Total Write-ins Total: Taymouth Twp. Supervisor (REP) Precincts fully reported: Ballots: Dennis A. Fent Total Write-ins Total Write-ins	2 of 2 1,268 386 384 2 772 2 of 2 729 258 1 259 2 of 2 1,146 450 3 453	100.00% 50.00% 49.74% 0.26% 100% 100.00% 99.61% 0.39% 100% 100.00% 99.34% 0.66% 100%





Tittabawassee Twp. Supervisor (REP)		
Precincts fully reported:	4 of 4	100.00%
Ballots: Rick Hayes	2,230 840	99.06%
Total Write-ins	8	0.94%
Total:	848	100%
Zilwaukee Twp. Supervisor (REP)		
Precincts fully reported:	1 of 1	100.00%
Ballots:	26	
Scott Clark Total Write-ins	10 0	100.00% 0.00 %
Total:	10	100%
Total.		
Blumfield Twp. Clerk (REP)		
Precincts fully reported:	1 of 1	100.00%
Ballots:	546	
Lisa Roethlisberger	289	99.66%
Total Write-ins	1 290	0.34% 100%
Total:	250	100%
Brady Twp. Clerk (REP)		
Precincts fully reported:	1 of 1	100.00%
Ballots:	491	
Beverly A. Wenzlick Total Write-ins	243 1	99.59% 0.41%
	244	100%
Total:	244	13076
Brant Twp. Clerk (REP)		
Precincts fully reported:	1 of 1	100.00%
Ballots:	539	
Theresa Morris Total Write-ins	281 0	100.00% 0.00 %
Total:	281	100%
Total.		
Chapin Twp. Clerk (REP)		
Precincts fully reported:	1 of 1	100.00%
Ballots:	183	00.15%
Frank Gross Total Write-ins	106 2	98.15% 1.85%
Total:	108	100%
· · · · · · · · · · · · · · · · · · ·		
Frankenmuth Twp. Clerk (REP)		
Precincts fully reported:	1 of 1	100.00%
Ballots: Luci Valone	575 314	100.00%
Total Write-ins	0	0.00%
Total:	314	100%
James Twp. Clerk (REP)		
Precincts fully reported:	1 of 1	100.00%
Ballots: Jim Gray	597 200	100.00%
Total Write-ins	0	0.00%
Total:	200	100%
Jonesfield Twp. Clerk (REP)		400.000
Precincts fully reported: Ballots:	1 of 1 503	100.00%
Marcia Stanley	229	100.00%
Total Write-ins	0	0.00%
Total:	229	100%
Lakafiald Turn Clark (DED)		
Lakelield Twp. Cierk (REP)	1 of 1	100.00%
Lakefield Twp. Clerk (REP) Precincts fully reported:		
Precincts fully reported: Ballots:	338	
Precincts fully reported: Ballots: Tracey Slodowski	338 184	98.92%
Precincts fully reported: Ballots: Tracey Slodowski Total Write-ins	338 184 2	1.08%
Precincts fully reported: Ballots: Tracey Slodowski	338 184	
Precincts fully reported: Ballots: Tracey Slodowski Total Write-ins Total:	338 184 2	1.08%
Precincts fully reported: Ballots: Tracey Slodowski Total Write-ins	338 184 2 186	1.08%
Precincts fully reported: Ballots: Tracey Slodowski Total Write-ins Total: Marion Twp. Clerk (REP)	338 184 2 186	1.08% 100%



Total:	103	100%
Richland Twp. Clerk (REP)		
Precincts fully reported:	2 of 2	100.00%
Ballots:	1,268	22.722
Renee R. Herhold Total Write-ins	667 2	99.70% 0.30 %
	669	100%
Total:	009	100%
Saginaw Twp. Clerk (REP)		
Precincts fully reported:	16 of 16	100.00%
Ballots: Shirley M. Wazny	12,051 3,596	99.83%
Total Write-ins	5,390 6	0.17%
Total:	3,602	100%
St. Charles Twp. Clerk (REP)		
Precincts fully reported:	2 of 2	100.00%
Ballots:	729	100.00%
Regina D. Smith	254	100.00%
Total Write-ins	0	0.00%
Total:	254	100%
Swan Creek Twp. Clerk (REP)		
Precincts fully reported:	1 of 1	100.00%
Ballots: Timothy Krzeszewski	737 319	99.69%
Total Write-ins	1	99.69% 0.31 %
Total:	320	100%
Taymouth Twp. Clerk (REP)		
Precincts fully reported:	2 of 2	100.00%
Ballots:	1,146	
Nadine L. Bosley Total Write-ins	418	99.76%
	1 419	0.24% 100%
Total:	417	100%
Thomas Twp. Clerk (REP)		
Precincts fully reported:	7 of 7	100.00%
Ballots: Edward Brosofski	3,755 1,507	99.80%
Total Write-ins	3	0.20%
Total:	1,510	100%
Tittabawassee Twp. Clerk (REP)		
Precincts fully reported:	4 of 4	100.00%
Ballots:	2,230	100.00%
Don Hemgesberg	488	52.76%
Carl Neuenfeldt	434	46.92%
Total Write-ins	3	0.32%
Total:	925	100%
Zilwaukee Twp. Clerk (REP)		
Precincts fully reported:	1 of 1	100.00%
Ballots: Patricia Bradt	26 8	100.00%
Total Write-ins	0	0.00%
Total:	8	100%
Birch Run Twp. Treasurer (REP)		
Precincts fully reported:	3 of 3	100.00%
Ballots:	1,514	100.00%
Karen Parlberg	604	99.83%
Total Write-ins	1	0.17%
Total:	605	100%
Blumfield Twp. Treasurer (REP)		
Precincts fully reported:	1 of 1 546	100.00%
Ballots: Sandra Daenzer	546 292	99.66%
Total Write-ins	1	0.34%
Total:	293	100%
Brant Twp. Treasurer (REP)		
Precincts fully reported:	1 of 1	100.00%
теонью типу героттей.	1 01 1	100.00%





Ballots:		
	539	
Paula J. Cooper	279	100.00%
Total Write-ins	0	0.00%
Total:	279	100%
Chapin Twp. Treasurer (REP)		
Precincts fully reported:	1 of 1	100.00%
Ballots: Linda Hansen	183 102	98.08%
Total Write-ins	2	1.92%
Total:	104	100%
Frankenmuth Twp. Treasurer (REP)		
Precincts fully reported:	1 of 1	100.00%
Ballots: Kathy Marshall	575 310	100.00%
Total Write-ins	0	0.00%
Total:	310	100%
Fremont Twp. Treasurer (REP)		
Precincts fully reported: Ballots:	1 of 1 546	100.00%
Lynn M. McCoy	240	99.17%
Total Write-ins	2	0.83%
Total:	242	100%
James Twp. Treasurer (REP)		
Precincts fully reported:	1 of 1	100.00%
Ballots:	597	100.00%
Joanne E. Boehler	197	99.49%
Total Write-ins	1	0.51%
Total:	198	100%
Jonesfield Twp. Treasurer (REP)		
Precincts fully reported:	1 of 1	100.00%
Ballots:	503	
Mildred Parker	231	100.00%
Total Write-ins	0	0.00%
Total:	231	100%
Kochville Twp. Treasurer (REP)		
Precincts fully reported:	1 of 1	100.00%
Ballots:	623	
Stefanie Knoerr	98 116	45.16% 53.46%
Sally J. Knowlton Total Write-ins	3	1.38%
Total:	217	100%
Lakefield Twp. Treasurer (REP)		
	1 of 1	100.00%
Precincts fully reported:	338	
Precincts fully reported: Ballots: Beth Foye	338 182	99.45%
Ballots:		99.45% 0.55 %
Ballots: Beth Foye Total Write-ins	182	
Ballots: Beth Foye Total Write-ins	182 1	0.55%
Ballots: Beth Foye Total Write-ins Total: Maple Grove Twp. Treasurer (REP)	182 1	0.55% 100%
Ballots: Beth Foye Total Write-ins	182 1 183	0.55%
Ballots: Beth Foye Total Write-ins Total: Maple Grove Twp. Treasurer (REP) Precincts fully reported: Ballots: Kirk Yaros	182 1 183 1 of 1 713 239	0.55% 100% 100.00%
Ballots: Beth Foye Total Write-ins Total: Maple Grove Twp. Treasurer (REP) Precincts fully reported: Ballots: Kirk Yaros Total Write-ins	182 1 183 1 of 1 713 239 0	0.55% 100% 100.00% 100.00% 0.00%
Ballots: Beth Foye Total Write-ins Total: Maple Grove Twp. Treasurer (REP) Precincts fully reported: Ballots: Kirk Yaros Total Write-ins	182 1 183 1 of 1 713 239	0.55% 100% 100.00%
Ballots: Beth Foye Total Write-ins Total: Maple Grove Twp. Treasurer (REP) Precincts fully reported: Ballots: Kirk Yaros Total Write-ins Total:	182 1 183 1 of 1 713 239 0	0.55% 100% 100.00% 100.00% 0.00%
Ballots: Beth Foye Total Write-ins Total: Maple Grove Twp. Treasurer (REP) Precincts fully reported: Ballots: Kirk Yaros Total Write-ins Total: Marion Twp. Treasurer (REP) Precincts fully reported:	182 1 183 1 of 1 713 239 0 239	0.55% 100% 100.00% 100.00% 0.00%
Ballots: Beth Foye Total Write-ins Total: Maple Grove Twp. Treasurer (REP) Precincts fully reported: Ballots: Kirk Yaros Total Write-ins Total: Marion Twp. Treasurer (REP) Precincts fully reported: Ballots: Ballots:	182 1 183 1 of 1 713 239 0 239	0.55% 100% 100.00% 100.00% 0.00% 100.00%
Ballots: Beth Foye Total Write-ins Total: Maple Grove Twp. Treasurer (REP) Precincts fully reported: Ballots: Kirk Yaros Total Write-ins Total: Marion Twp. Treasurer (REP) Precincts fully reported: Ballots: Kirk Yaros Total Write-ins Total: Marion Twp. Treasurer (REP)	182 1 183 1 of 1 713 239 0 239	0.55% 100% 100.00% 100.00% 100.00% 100.00%
Ballots: Beth Foye Total Write-ins Total: Maple Grove Twp. Treasurer (REP) Precincts fully reported: Ballots: Kirk Yaros Total Write-ins Total: Marion Twp. Treasurer (REP) Precincts fully reported: Ballots: Kimberly Drews Total Write-ins	182 1 183 1 of 1 713 239 0 239	0.55% 100% 100.00% 100.00% 0.00% 100%
Ballots: Beth Foye Total Write-ins Total: Maple Grove Twp. Treasurer (REP) Precincts fully reported: Ballots: Kirk Yaros Total Write-ins Total: Marion Twp. Treasurer (REP) Precincts fully reported: Ballots: Kimberly Drews Total Write-ins Total:	182 1 183 1 183 1 1 1 1 1 1 1 1 1 1 1 1 1 1 1 1 1 1 1	0.55% 100% 100.00% 100.00% 100.00% 100.00% 0.00%
Ballots: Beth Foye Total Write-ins Total: Maple Grove Twp. Treasurer (REP) Precincts fully reported: Ballots: Kirk Yaros Total Write-ins Total: Marion Twp. Treasurer (REP) Precincts fully reported: Ballots: Kimberly Drews Total Write-ins Total Write-ins	182 1 183 1 of 1 713 239 0 239 1 of 1 187 100 0	0.55% 100% 100.00% 100.00% 100.00% 100.00% 100.00%
Ballots: Beth Foye Total Write-ins Total: Maple Grove Twp. Treasurer (REP) Precincts fully reported: Ballots: Kirk Yaros Total Write-ins Total: Marion Twp. Treasurer (REP) Precincts fully reported: Ballots: Kimberly Drews Total Write-ins Total:	182 1 183 1 183 1 1 1 1 1 1 1 1 1 1 1 1 1 1 1 1 1 1 1	0.55% 100% 100.00% 100.00% 100.00% 100.00% 0.00%
Ballots: Beth Foye Total Write-ins Total: Maple Grove Twp. Treasurer (REP) Precincts fully reported: Ballots: Kirk Yaros Total Write-ins Total: Marion Twp. Treasurer (REP) Precincts fully reported: Ballots: Kimberly Drews Total Write-ins Total: Richland Twp. Treasurer (REP) Precincts fully reported: Ballots: David B. Earley	182 1 183 1 of 1 713 239 0 239 1 of 1 187 100 0 100	0.55% 100% 100.00% 100.00% 0.00% 100.00% 100.00% 100.00%
Ballots: Beth Foye Total Write-ins Total: Maple Grove Twp. Treasurer (REP) Precincts fully reported: Ballots: Kirk Yaros Total Write-ins Total: Marion Twp. Treasurer (REP) Precincts fully reported: Ballots: Kimberly Drews Total Write-ins Total: Richland Twp. Treasurer (REP) Precincts fully reported: Ballots: Richland Twp. Treasurer (REP)	182 1 183 1 of 1 713 239 0 239 1 of 1 187 100 0 100 2 of 2 1,268	0.55% 100% 100.00% 100.00% 100.00% 100.00% 100.00%






Saginaw Twp. Treasurer (REP)		
Precincts fully reported:	16 of 16 12,051	100.00%
Ballots: Steven G. Gerhardt	3,410	99.77%
Total Write-ins	8	0.23%
Fotal:	3,418	100%
St. Charles Twp. Treasurer (REP)		
Precincts fully reported:	2 of 2	100.00%
Ballots: Kristy Lorencz	729 258	100.00%
Total Write-ins	0	0.00%
Total:	258	100%
Swan Creek Twp. Treasurer (REP)		
Precincts fully reported:	1 of 1	100.00%
Ballots:	737	. 00.00.0
Thomas A. Krzeszewski	312	99.36%
Total Write-ins	2 314	0.64% 100%
Fotal:	0.4	100%
Thomas Twp. Treasurer (REP)		
Precincts fully reported: Ballots:	7 of 7 3,755	100.00%
Steven P. Witt	1,455	99.86%
Total Write-ins	2	0.14%
Total:	1,457	100%
Tittabawassee Twp. Treasurer (REP)		
Precincts fully reported:	4 of 4	100.00%
Ballots:	2,230	00.440
Tracy L. Reimus Total Write-ins	842 5	99.41% 0.59%
Total:	847	100%
	3.7	100%
Zilwaukee Twp. Treasurer (REP)		
Precincts fully reported: Ballots:	1 of 1 26	100.00%
Kristin M. Schanck	8	100.00%
Total Write-ins	0	0.00%
Total:	8	100%
Birch Run Twp. Trustee (REP)		
Precincts fully reported:	3 of 3	100.00%
Ballots:	1,514	04.040
Kurt W. Kiessling Fred L. Sheridan	502 506	24.91% 25.11%
Dale Trinklein Jr.	533	26.45%
Chris Watts	474	23.52%
Total Write-ins	0	0.00%
Total:	2,015	100%
Blumfield Twp. Trustee (REP)		
Precincts fully reported:	1 of 1	100.00%
Ballots: Sharon L. Bierlein	546 264	52.69%
Kenneth Huber	236	47.11%
Total Write-ins	1	0.20%
Total:	501	100%
Brady Twp. Trustee (REP)		
Precincts fully reported:	1 of 1	100.00%
Ballots:	491	
	190 192	49.61% 50.13%
Glen Reeves	192	0.26%
Glen Reeves Aaron R. Somers Total Write-ins		100%
Aaron R. Somers Total Write-ins	383	
Aaron R. Somers Total Write-ins Total:	383	
Aaron R. Somers Total Write-ins Total: Brant Twp. Trustee (REP) Precincts fully reported:	1 of 1	100.00%
Aaron R. Somers Total Write-ins Total: Brant Twp. Trustee (REP) Precincts fully reported: Ballots:	1 of 1 539	
Aaron R. Somers Total Write-ins Total: Brant Twp. Trustee (REP) Precincts fully reported:	1 of 1	100.00% 99.63% 0.37%





Buena Vista Twp. Trustee (REP)		
Precincts fully reported:	5 of 5	100.00%
Ballots:	1,660	
Laurie L. Barr	124	88.57%
Total Write-ins	16	11.43% 100%
Total:	140	100%
Chapin Twp. Trustee (REP)		
Precincts fully reported:	1 of 1	100.00%
Ballots:	183	
Jason Keck	91	53.22%
Brenda K. Radabaugh Total Write-ins	78 2	45.61% 1.17%
Total:	171	100%
Chesaning Twp. Trustee (REP)		
Precincts fully reported:	2 of 2	100.00%
Ballots:	1,245	100.00%
Kevin Carlton	411	98.33%
Total Write-ins	7	1.67%
Total:	418	100%
Frankenmuth Twp. Trustee (REP)		
Precincts fully reported:	1 of 1	100.00%
Ballots: Thomas J. Bierlein	575 294	51.49%
Jeff Frahm	294 277	48.51%
Total Write-ins	0	0.00%
Fotal:	571	100%
Fremont Twp. Trustee (REP)		
Precincts fully reported:	1 of 1	100.00%
Ballots:	546	
Richard G. Kushion	209	50.73%
Matthew David Sobieski Total Write-ins	203 0	49.27% 0.00%
Total:	412	100%
Lawrence Trum, American (DED)		
James Twp. trustee (REP)	1 of 1	100.00%
Precincts fully reported: Ballots:	597	100.00%
Gary G. Hakes	175	51.32%
Marcia L. Wieneke	165	48.39%
Total Write-ins	1	0.29%
Total:	341	100%
Jonesfield Twp. Trustee (REP)		
Precincts fully reported:	1 of 1	100.00%
Ballots:	503	
Lee F. Glazier	198	52.94%
Kathy Nock Total Write-ins	176 0	47.06% 0.00%
Total:	374	100%
Kochville Twp. Trustee (REP) Precincts fully reported:	1 of 1	100.00%
Ballots:	623	100.00%
Edward C. Thon	179	98.90%
Total Write-ins Fotal:	2 181	1.10% 100%
	101	100%
Lakefield Twp. Trustee (REP)	1 -61	100.00%
Precincts fully reported: Ballots:	1 of 1 338	100.00%
Ken Bigelow	100	34.60%
Magdalena Laramy	92	31.83%
	97 0	33.56%
Molly Sue Pickard	n	0.00%
Molly Sue Pickard Total Write-ins	289	100%
Molly Sue Pickard Total Write-ins Fotal:		100%
Molly Sue Pickard Total Write-ins Total: Marion Twp. Trustee (REP)	289	
Molly Sue Pickard Total Write-ins Fotal:		100.00%
Molly Sue Pickard Total Write-ins Total: Marion Twp. Trustee (REP) Precincts fully reported:	289 1 of 1	
Molly Sue Pickard Total Write-ins Total: Marion Twp. Trustee (REP) Precincts fully reported: Ballots:	289 1 of 1 187	100.00%





Total:

Richland Twp. Trustee (REP)	0.40	100.000
Precincts fully reported: Ballots:	2 of 2 1,268	100.00%
Brian Beckrow	555	44.54%
Patrick Caylor	211	16.93%
Susan K. Neuenfeldt	471	37.80%
Total Write-ins	9	0.72%
Total:	1,246	100%
Saginaw Twp. Trustee (REP)		
	16 -416	100.00%
Precincts fully reported: Ballots:	16 of 16 12,051	100.00%
Florence P. Connolly	1,382	11.48%
Jon R. Howell	1,735	14.41%
James S. Kelly	2,262	18.78%
Bob Rankey	842	6.99%
Connie Reppuhn	2,022	16.79%
Thomas Roy	1,645	13.66%
Peter Ryan Total Write-ins	2,152 3	17.87% 0.02 %
Total write-ins	12,043	100%
Spaulding Twp. Trustee (REP)		
Precincts fully reported:	1 of 1	100.00%
Ballots:	543	
Lawrence James Long	90	45.45%
Donald Sutto II Total Write-ins	108 0	54.55% 0.00%
otal:	198	100%
St. Charles Twp. Trustee (REP)		
Precincts fully reported:	2 of 2	100.00%
Ballots:	729	
Ann Buck Charles Mick Levens Jr.	210	53.44% 46.31%
Total Write-ins	182 1	40.31% 0.25 %
otal:	393	100%
Swan Creek Twp. Trustee (REP)		
Precincts fully reported:	1 of 1	100.00%
Ballots:	737	
Andrew R. Kushion	313	99.68%
Total Write-ins Total:	1 314	0.32% 100%
Taymouth Twp. Trustee (REP)	0.40	100.000
Precincts fully reported: Ballots:	2 of 2 1,146	100.00%
Thomas A. Latty Jr.	422	99.06%
Total Write-ins	4	0.94%
otal:	426	100%
Thomas Twp. Trustee (REP)		
Precincts fully reported:	7 of 7	100.00%
Ballots:	3,755	
Tara DeLine	1,229	24.60%
Craig J. Monahan David A. Sommers	1,303 1,212	26.08% 24.26%
Michael Thayer	1,212	25.06%
Total Write-ins	0	0.00%
otal:	4,996	100%
Fittabawassee Twp. Trustee (REP)		
Precincts fully reported:	4 of 4	100.00%
Ballots:	2,230	
Wayne V. King	638	48.08%
Thomas Metiva	685 4	51.62% 0.30%
Total Write-ins	1,327	100%
Total Write-ins		
otal:		
Total Write-ins Total: Zilwaukee Twp. Trustee (REP) Precincts fully reported:	1 of 1	100.00%
Zilwaukee Twp. Trustee (REP) Precincts fully reported: Ballots:	26	
Total: Zilwaukee Twp. Trustee (REP) Precincts fully reported:		100.00% 100.00% 0.00 %






D 1 1 ()		
Precincts fully reported: Ballots:	1 of 1 597	100.00%
Sarah M. Andrews	153	32.42%
Shari Lynn Bohn	145	30.72%
Jessica L. Taylor	169	35.81%
Total Write-ins	5	1.06%
Total:	472	100%
Richland Twp. Park Commissioner (REP)	0.40	100.00%
Precincts fully reported: Ballots:	2 of 2 1,268	100.00%
Ingrid K. Havens	419	19.35%
Virginia A. Lisik	424	19.58%
Matthew Lockwood	423	19.54%
Megan Scott	433	20.00%
Lisa M. Smith Hagarty	462	21.34%
Total Write-ins	4	0.18%
otal:	2,165	100%
Saginaw Twp. Park Commissioner (REP)		
Precincts fully reported:	16 of 16	100.00%
Ballots:	12,051	
David J. Biver	2,383	24.07%
Cathy Jesko Scott Montalbano	2,653 2,354	26.80% 23.78%
Michael D. Whelton	2,354	25.00%
Total Write-ins	36	0.36%
otal:	9,901	100%
Shamoo Turn Dark Commission or (DED)		
Thomas Twp. Park Commissioner (REP) Precincts fully reported:	7 of 7	100.00%
Ballots:	3,755	100.00%
Angela Meatte Alworden	1,193	20.12%
Scott Branch	1,189	20.05%
Dean A. Rusch	1,227	20.69%
DJ Sova	1,157	19.51%
Eric Whelton	1,147	19.34%
Total Write-ins Total:	17 5,930	0.29% 100%
	-,	
Delegate for Birch Run Township Precinct 1 (REP)		
Precincts fully reported:	1 of 1	100.00%
Ballots: Carol E. Ewing	647 228	98.28%
		1.72%
•	4	
Total Write-ins	4 232	100%
Total Write-ins Total:		100%
Total Write-ins Total:		100%
Total Write-ins Total: Delegate for Birch Run Township Precinct 2 (REP) Precincts fully reported: Ballots:	1 of 1 317	100.00%
Total Write-ins Total: Delegate for Birch Run Township Precinct 2 (REP) Precincts fully reported: Ballots: Ryan McReynolds	1 of 1 317 75	100.00%
Total Write-ins Total: Delegate for Birch Run Township Precinct 2 (REP) Precincts fully reported: Ballots: Ryan McReynolds Total Write-ins	1 of 1 317 75 2	100.00% 97.40% 2.60%
Total Write-ins Total: Delegate for Birch Run Township Precinct 2 (REP) Precincts fully reported: Ballots: Ryan McReynolds Total Write-ins Total:	1 of 1 317 75	100.00%
Total Write-ins Total Write-ins Total: Delegate for Birch Run Township Precinct 2 (REP) Precincts fully reported: Ballots: Ryan McReynolds Total Write-ins Total: Delegate for Birch Run Township Precinct 3 (REP)	1 of 1 317 75 2 77	100.00% 97.40% 2.60% 100%
Total Write-ins Total: Delegate for Birch Run Township Precinct 2 (REP) Precincts fully reported: Ballots: Ryan McReynolds Total Write-ins Total: Delegate for Birch Run Township Precinct 3 (REP) Precincts fully reported:	1 of 1 317 75 2 77	100.00% 97.40% 2.60%
Total Write-Ins Total Write-Ins Total: Delegate for Birch Run Township Precinct 2 (REP) Precincts fully reported: Ballots: Ryan McReynolds Total Write-ins Total Write-ins Total: Delegate for Birch Run Township Precinct 3 (REP) Precincts fully reported: Ballots:	1 of 1 317 75 2 77	100.00% 97.40% 2.60% 100%
Total Write-ins Total: Delegate for Birch Run Township Precinct 2 (REP) Precincts fully reported: Ballots: Ryan McReynolds Total Write-ins Total: Delegate for Birch Run Township Precinct 3 (REP) Precincts fully reported: Ballots: Ballots: Bill Azelton	1 of 1 317 75 2 77	100.00% 97.40% 2.60% 100% 100.00% 33.96%
Total Write-ins Total: Delegate for Birch Run Township Precinct 2 (REP) Precincts fully reported: Ballots: Ryan McReynolds Total Write-ins Total: Delegate for Birch Run Township Precinct 3 (REP) Precincts fully reported: Ballots:	1 of 1 317 75 2 77	100.00% 97.40% 2.60% 100%
Total Write-ins Total: Delegate for Birch Run Township Precinct 2 (REP) Precincts fully reported: Ballots: Ryan McReynolds Total Write-ins Total: Delegate for Birch Run Township Precinct 3 (REP) Precincts fully reported: Ballots: Bill Azelton Suzanne K. Hall	1 of 1 317 75 2 77	100.00% 97.40% 2.60% 100% 100.00% 33.96% 33.38%
Total Write-ins Total: Delegate for Birch Run Township Precinct 2 (REP) Precincts fully reported: Ballots: Ryan McReynolds Total Write-ins Total: Delegate for Birch Run Township Precinct 3 (REP) Precincts fully reported: Ballots: Ballots: Bill Azelton Suzanne K. Hall Katherine J. Haney	1 of 1 317 75 2 77 1 of 1 550 235 231 225	100.00% 97.40% 2.60% 100% 100.00% 33.96% 33.38% 32.51%
Total Write-ins Total: Delegate for Birch Run Township Precinct 2 (REP) Precincts fully reported: Ballots: Ryan McReynolds Total Write-ins Total: Delegate for Birch Run Township Precinct 3 (REP) Precincts fully reported: Ballots: Bill Azelton Suzanne K. Hall Katherine J. Haney Total Write-ins Total: Total Write-ins Total Contact of the precinct of the pre	1 of 1 317 75 2 77 1 of 1 550 235 231 225	100.00% 97.40% 2.60% 100% 100.00% 33.96% 33.38% 32.51% 0.14%
Total Write-ins Total: Delegate for Birch Run Township Precinct 2 (REP) Precincts fully reported: Ballots: Ryan McReynolds Total Write-ins Total: Delegate for Birch Run Township Precinct 3 (REP) Precincts fully reported: Ballots: Bill Azelton Suzanne K. Hall Katherine J. Haney Total Write-ins Total: Total Write-ins Total Contact of the precinct of the pre	1 of 1 317 75 2 77 1 of 1 550 235 231 225	100.00% 97.40% 2.60% 100% 100.00% 33.96% 33.38% 32.51% 0.14%
Total Write-ins Total: Delegate for Birch Run Township Precinct 2 (REP) Precincts fully reported: Ballots: Ryan McReynolds Total Write-ins Total: Delegate for Birch Run Township Precinct 3 (REP) Precincts fully reported: Ballots: Bill Azelton Suzanne K. Hall Katherine J. Haney Total Write-ins Total: Delegate for Brant Township Precinct 1 (REP) Precincts fully reported: Ballots: Delegate for Brant Township Precinct 1 (REP)	1 of 1 317 75 2 77 1 of 1 550 235 231 225 1 692	100.00% 97.40% 2.60% 100.00% 100.00% 33.96% 33.38% 32.51% 0.14% 100%
Total Write-ins Total: Delegate for Birch Run Township Precinct 2 (REP) Precincts fully reported: Ballots: Ryan McReynolds Total Write-ins Total: Delegate for Birch Run Township Precinct 3 (REP) Precincts fully reported: Ballots: Bill Azelton Suzanne K. Hall Katherine J. Haney Total Write-ins Total: Delegate for Brant Township Precinct 1 (REP) Precincts fully reported: Ballots: Bill Azelton Suzanne K. Hall Katherine J. Haney Total Write-ins Total: Delegate for Brant Township Precinct 1 (REP)	1 of 1 317 75 2 77 1 of 1 550 235 231 225 1 692	100.00% 97.40% 2.60% 100% 100.00% 33.96% 33.38% 32.51% 0.14% 100% 100.00%
Total Write-ins Total: Delegate for Birch Run Township Precinct 2 (REP) Precincts fully reported: Ballots: Ryan McReynolds Total Write-ins Total: Delegate for Birch Run Township Precinct 3 (REP) Precincts fully reported: Ballots: Bill Azelton Suzanne K. Hall Katherine J. Haney Total Write-ins Total: Delegate for Brant Township Precinct 1 (REP) Precincts fully reported: Ballots: Bill Azelton Suzanne K. Hall Katherine J. Haney Total Write-ins Total Write-ins Total: Delegate for Brant Township Precinct 1 (REP) Precincts fully reported: Ballots: Michael Goschka Dennis S. Lichon	1 of 1 317 75 2 77 1 of 1 550 235 231 225 1 692	100.00% 97.40% 2.60% 100.00% 33.96% 33.38% 32.51% 0.14% 100% 100.00% 60.72% 35.18%
Total Write-ins Total: Delegate for Birch Run Township Precinct 2 (REP) Precincts fully reported: Ballots: Ryan McReynolds Total Write-ins Total: Delegate for Birch Run Township Precinct 3 (REP) Precincts fully reported: Ballots: Bill Azelton Suzanne K. Hall Katherine J. Haney Total Write-ins Total: Delegate for Brant Township Precinct 1 (REP) Precincts fully reported: Ballots: Bill Azelton Suzanne K. Hall Katherine J. Haney Total Write-ins Total: Delegate for Brant Township Precinct 1 (REP) Precincts fully reported: Ballots: Michael Goschka Dennis S. Lichon Total Write-ins	1 of 1 317 75 2 77 1 of 1 550 235 231 225 1 692	100.00% 97.40% 2.60% 100.00% 33.96% 33.38% 32.51% 0.14% 100% 100.00% 60.72% 35.18% 4.10%
Total Write-ins Total: Delegate for Birch Run Township Precinct 2 (REP) Precincts fully reported: Ballots: Ryan McReynolds Total Write-ins Total: Delegate for Birch Run Township Precinct 3 (REP) Precincts fully reported: Ballots: Ballots: Bill Azelton Suzanne K. Hall Katherine J. Haney Total Write-ins Total: Delegate for Brant Township Precinct 1 (REP) Precincts fully reported: Ballots: Michael Goschka Dennis S. Lichon Total Write-ins	1 of 1 317 75 2 77 1 of 1 550 235 231 225 1 692	100.00% 97.40% 2.60% 100.00% 33.96% 33.38% 32.51% 0.14% 100% 100.00% 60.72% 35.18%
Total Write-ins Total: Delegate for Birch Run Township Precinct 2 (REP) Precincts fully reported: Ballots: Ryan McReynolds Total Write-ins Total: Delegate for Birch Run Township Precinct 3 (REP) Precincts fully reported: Ballots: Bill Azelton Suzanne K. Hall Katherine J. Haney Total Write-ins Total: Delegate for Brant Township Precinct 1 (REP) Precincts fully reported: Ballots: Michael Goschka Dennis S. Lichon Total Write-ins Total Write-ins Total: Delegate for Carrollton Township Precinct 2 (REP)	1 of 1 317 75 2 77 1 of 1 550 235 231 225 1 692	100.00% 97.40% 2.60% 100% 100.00% 33.96% 33.38% 32.51% 0.14% 100% 100.00% 60.72% 35.18% 4.10% 100%
Total Write-ins Total: Delegate for Birch Run Township Precinct 2 (REP) Precincts fully reported: Ballots: Ryan McReynolds Total Write-ins Total: Delegate for Birch Run Township Precinct 3 (REP) Precincts fully reported: Ballots: Ballots: Bill Azelton Suzanne K. Hall Katherine J. Haney Total Write-ins Total: Delegate for Brant Township Precinct 1 (REP) Precincts fully reported: Ballots: Michael Goschka Dennis S. Lichon Total Write-ins	1 of 1 317 75 2 77 1 of 1 550 235 231 225 1 692	100.00% 97.40% 2.60% 100.00% 33.96% 33.38% 32.51% 0.14% 100% 100.00% 60.72% 35.18% 4.10%







Total:	150	100%
Delegate for Chesaning Township Precinct 2 (REP)		
Precincts fully reported:	1 of 1	100.00%
Ballots:	678	
Susan Beldyga	240	97.56%
Total Write-ins	6	2.44%
Total:	246	100%
Delegate for City of Frankenmuth Precinct 1 (REP)		
Precincts fully reported:	1 of 1	100.00%
Ballots:	971	
Amy R. Carl	362	15.58%
Debra A. Ell Gary Ell	317 318	13.65% 13.69%
Stephen Francis Olivier	310	13.34%
Janet Suffety-Zuehlke	308	13.26%
Mark Trombley	379	16.32%
Richard Zuehlke	326	14.03%
Total Write-ins	3	0.13%
otal:	2,323	100%
Delegate for City of Saginaw Precinct 9 (REP)		
Precincts fully reported:	1 of 1	100.00%
Ballots:	371	00.100
Malcolm Clever Jr. Total Write-ins	54 1	98.18% 1.82%
	55	1.02%
otal:	33	100%
Delegate for City of Saginaw Precinct 10 (REP)		
Precincts fully reported:	1 of 1	100.00%
Ballots: Jodi F. Davis	563 82	50.00%
Gregory Carl Schmid	80	48.78%
Total Write-ins	2	1.22%
otal:	164	100%
Delegate for City of Saginaw Precinct 11 (REP)		
Precincts fully reported:	1 of 1	100.00%
Ballots:	486	
Walter Wehner	73	100.00%
Total Write-ins	0	0.00%
otal:	73	100%
Pelegate for City of Saginaw Precinct 12 (REP)		
Precincts fully reported:	1 of 1	100.00%
Ballots:	435	
Charlotte Anne DeMaet	51	49.04%
John J. Milne Total Write-ins	53 0	50.96% 0.00%
otal:	104	100%
Pelegate for City of Saginaw Precinct 14 (REP)		
Precincts fully reported:	1 of 1	100.00%
Ballots:	866	
Shari Defore-Crozier Total Write-ins	120	97.56%
	3	2.44%
otal:	123	100%
Pelegate for Fremont Township Precinct 1 (REP)		
Precincts fully reported:	1 of 1	100.00%
Ballots:	546	F
Roselyn Diane Argyle	193 178	51.88% 47.85%
Janet Ann Stoney Total Write-ins	178 1	47.85% 0.27%
otal:	372	100%
Pelegate for James Township Precinct 1 (REP)		
Precincts fully reported:	1 of 1	100.00%
Ballots:	597	
Gary Kopta	169	93.37%
Total Write-ins	12	6.63%
otal:	181	100%
Delegate for Richland Township Precinct 1 (REP)		
Precincts fully reported:	1 of 1	100.00%
Zorman tra		. 2 3 . 5 6 70







Ballots:	620	
Tommy Syers	250	99.60%
Total Write-ins	1 251	0.40% 100%
Total:	231	100%
Delegate for Richland Township Precinct 2 (REP)		
Precincts fully reported:	1 of 1	100.00%
Ballots:	648	
Carl D. Hubinger Total Write-ins	276 2	99.28% 0.72%
Total:	278	100%
Total.	270	100%
Delegate for Saginaw Township Precinct 1 (REP)		
Precincts fully reported:	1 of 1	100.00%
Ballots: Florence P. Connolly	573 108	99.08%
Total Write-ins	1	0.92%
Total:	109	100%
Delegate for Continue Township Descine 4.0 (DED)		
Delegate for Saginaw Township Precinct 2 (REP)		
Precincts fully reported: Ballots:	1 of 1 678	100.00%
Marilyn Crane	149	17.91%
Wm. Crane	159	19.11%
Karen E. Gerhardt	159	19.11%
Tim Kelly Stone Kelly	202 163	24.28% 19.59%
Total Write-ins	0	0.00%
Total:	832	100%
Delegate for One six our Towns It is Described 2 (DED)		
Delegate for Saginaw Township Precinct 3 (REP)	1 of 1	100.00%
Precincts fully reported: Ballots:	653	100.00%
LouAnn Mohr Shapley	131	49.06%
Kenneth Shapley	128	47.94%
Total Write-ins	8	3.00%
Total:	267	100%
Delegate for Saginaw Township Precinct 5 (REP)		
Precincts fully reported:	1 of 1	100.00%
Ballots:	894	
James Ralph Conger	171	24.29%
Denise M. Henris Constance Reppuhn	159 189	22.59% 26.85%
Richard Spitzer	184	26.14%
Total Write-ins	1	0.14%
Total:	704	100%
Delegate for Saginaw Township Precinct 6 (REP)		
Precincts fully reported:	1 of 1	100.00%
Ballots:	934	
Melissa Ann Seidel	234	98.73%
Total Write-ins	3 237	1.27% 100%
Total:	201	100%
Delegate for Saginaw Township Precinct 7 (REP)		
Precincts fully reported:	1 of 1	100.00%
Ballots: Gloria J. Hansen	898 189	23.92%
Herbert Hansen	188	23.80%
Rodney Wakeman	233	29.49%
Bing Yang	172	21.77%
Total Write-ins	8	1.01%
Total:	790	100%
Delegate for Saginaw Township Precinct 9 (REP)		
Precincts fully reported:	1 of 1	100.00%
Ballots:	899	
Glenn B. Cawley	225	49.13%
Donald Sugg Total Write-ins	216 17	47.16% 3.71%
Total:	458	100%
Delegate for Saginaw Township Precinct 11 (REP)		
Precincts fully reported: Ballots:	1 of 1 664	100.00%
Mary Ann Rankey	101	51.27%
Robert A. Rankey	92	46.70%







Total: Delegate for Saginaw Township Precinct 13 (REP) Precincts fully reported: Ballots: Matt Berube Connie Weil Total Write-ins Total: Delegate for Saginaw Township Precinct 15 (REP) Precincts fully reported: Ballots: Thomas R. Roy Total Write-ins Total:	197 1 of 1 939 185 172 0 357	100.00% 100.00% 51.82% 48.18% 0.00% 100%
Precincts fully reported: Ballots: Matt Berube Connie Weil Total Write-ins Total: Delegate for Saginaw Township Precinct 15 (REP) Precincts fully reported: Ballots: Thomas R. Roy Total Write-ins Total: Total:	939 185 172 0 357	51.82% 48.18% 0.00%
Precincts fully reported: Ballots: Matt Berube Connie Weil Total Write-ins Total: Delegate for Saginaw Township Precinct 15 (REP) Precincts fully reported: Ballots: Thomas R. Roy Total Write-ins Total: Total:	939 185 172 0 357	51.82% 48.18% 0.00%
Matt Berube Connie Weil Total Write-ins Total: Delegate for Saginaw Township Precinct 15 (REP) Precincts fully reported: Ballots: Thomas R. Roy Total Write-ins Total:	185 172 0 357	48.18% 0.00%
Connie Weil Total Write-ins Total: Delegate for Saginaw Township Precinct 15 (REP) Precincts fully reported: Ballots: Thomas R. Roy Total Write-ins Total:	172 0 357	48.18% 0.00%
Total Write-ins Total: Delegate for Saginaw Township Precinct 15 (REP) Precincts fully reported: Ballots: Thomas R. Roy Total Write-ins Total:	0 357 1 of 1	0.00%
Total: Delegate for Saginaw Township Precinct 15 (REP) Precincts fully reported: Ballots: Thomas R. Roy Total Write-ins Total:	357 1 of 1	
Delegate for Saginaw Township Precinct 15 (REP) Precincts fully reported: Ballots: Thomas R. Roy Total Write-ins Total:	1 of 1	100%
Precincts fully reported: Ballots: Thomas R. Roy Total Write-ins		
Precincts fully reported: Ballots: Thomas R. Roy Total Write-ins		
Ballots: Thomas R. Roy Total Write-ins		100.00%
Thomas R. Roy Total Write-ins Total:		100.00%
Total:	107	99.07%
	1	0.93%
	108	100%
Delegate for Saginaw Township Precinct 16 (REP)		
Precincts fully reported:	1 of 1	100.00%
Ballots:	1,061	100.00%
Ruth A. Braun	315	56.55%
Felicia D. Horton	237	42.55%
Total Write-ins	5	0.90%
Total:	557	100%
Delegate for St. Charles Township Precinct 1 (REP)		
Precincts fully reported:	1 of 1	100.00%
Ballots:	339	3,22,0
Nyla Kahn	99	45.00%
Roger Kahn	121	55.00%
Total Write-ins	0	0.00%
Total:	220	100%
Delegate for Taymouth Township Precinct 2 (REP)		
Precincts fully reported:	1 of 1	100.00%
Ballots:	683	
Imelda Marie Flint	172	49.43%
James Richard Flint	175	50.29%
Total Write-ins	1	0.29%
Total:	348	100%
Delegate for Thomas Township Precinct 1 (REP)		
Precincts fully reported:	1 of 1	100.00%
Ballots:	519	
Connie J. Braun	172	25.94%
Michelle Elliott	165	24.89%
Helene M. Wiltse	161	24.28%
Peter Wiltse Total Write-ins	160 5	24.13% 0.75%
Total:	663	100%
Delegate for Thomas Township Precinct 2 (REP) Precincts fully reported:	1 of 1	100.00%
Ballots:	559	100.00%
R. Scott Gilmore	158	36.24%
Lisa Beth Heinz	146	33.49%
Kerry Shea King	132	30.28%
Total Write-ins Total:	0 436	0.00% 100%
Delegate for Thomas Township Precinct 3 (REP)	1 - 6 1	100.00%
Precincts fully reported: Ballots:	1 of 1 666	100.00%
Mitchell V. Lenczewski	248	98.02%
Total Write-ins	5	1.98%
Total:	253	100%
Delegate for Thomas Township Precinct 4 (REP)		
	1 of 1	100.00%
Precincts fully reported:	473	100.00%
Precincts fully reported: Ballots:		96.48%
	192	
Ballots:	192 7	3.52%
Ballots: Richard Blazejewski		
Ballots: Richard Blazejewski Total Write-ins	7	3.52%









Ballots:	1 of 1 503	100.00%
Von Abbott	172	92.47%
Total Write-ins	14	7.53%
Total:	186	100%
Delegate for Thomas Township Precinct 6 (REP)		
Precincts fully reported:	1 of 1	100.00%
Ballots:	531	
Josh Haley	160	16.86%
Kerry R. Haley Michael Jacobs	159 166	16.75% 17.49%
Richard King	154	16.23%
Robin King	153	16.12%
Sue Lynn	156	16.44%
Total Write-ins Fotal:	1 949	0.11% 100%
	,	100%
Delegate for Thomas Township Precinct 7 (REP)		
Precincts fully reported:	1 of 1 504	100.00%
Ballots: Nancy Marie Dillon	157	34.81%
Heather Hart	146	32.37%
William Hart	147	32.59%
Total Write-ins	1	0.22%
Total:	451	100%
Delegate for Tittabawassee Township Precinct 2 (REP)		
Precincts fully reported:	1 of 1	100.00%
Ballots:	586	
Kathy Dwan	171	21.62%
Arthur R. Thayer	146	18.46%
Jacalyn R. Thayer Kathleen J. Vasold	145 165	18.33% 20.86%
Warren W. Vasold	156	19.72%
Total Write-ins	8	1.01%
Total:	791	100%
Delegate for Tittabawassee Township Precinct 3 (REP)		
Precincts fully reported:	1 of 1	100.00%
Ballots:	410	
Bob Anderson Catherine L. Zemanek	142 117	54.62% 45.00%
Total Write-ins	117	0.38%
Total:	260	100%
Prosecuting Attorney (REP)		
Precincts fully reported:	85 of 85	100.00%
Ballots:	0	
Total Write-ins Total:	1,826 1,826	100.00% 100%
	-,,	
County Clerk (REP)	05.405	100.00%
Precincts fully reported: Ballots:	85 of 85 0	100.00%
Dallots.	1,508	100.00%
Total Write-ins	1,508	100%
Total Write-ins	1,000	
Total Write-ins Fotal:	,,,,,,	
Total Write-ins Total:	85 of 85	100.00%
Total Write-ins Total: County Treasurer (REP) Precincts fully reported: Ballots:	85 of 85 0	
Total Write-ins Total: County Treasurer (REP) Precincts fully reported: Ballots: Total Write-ins	85 of 85 0 1,431	100.00%
Total Write-ins Total: County Treasurer (REP) Precincts fully reported: Ballots: Total Write-ins Total:	85 of 85 0	
Total Write-ins Fotal: County Treasurer (REP) Precincts fully reported: Ballots: Total Write-ins Fotal: Register of Deeds (REP)	85 of 85 0 1,431 1,431	100.00% 100%
Total Write-ins Total: County Treasurer (REP) Precincts fully reported: Ballots: Total Write-ins Total:	85 of 85 0 1,431 1,431 85 of 85	100.00% 100%
Total Write-ins Total: County Treasurer (REP) Precincts fully reported: Ballots: Total Write-ins Total: Register of Deeds (REP) Precincts fully reported: Ballots: Total Write-ins	85 of 85 0 1,431 1,431 85 of 85 0 1,410	100.00% 100% 100.00%
Total Write-ins Total: County Treasurer (REP) Precincts fully reported: Ballots: Total Write-ins Total: Register of Deeds (REP) Precincts fully reported: Ballots: Total Write-ins	85 of 85 0 1,431 1,431 85 of 85	100.00% 100%
Total Write-ins Total: County Treasurer (REP) Precincts fully reported: Ballots: Total Write-ins Total: Register of Deeds (REP) Precincts fully reported: Ballots: Total Write-ins Total: Public Works Commissioner (REP)	85 of 85 0 1,431 1,431 85 of 85 0 1,410 1,410	100.00% 1000% 100.00% 100.00% 100%
Total Write-ins Total: County Treasurer (REP) Precincts fully reported: Ballots: Total Write-ins Total: Register of Deeds (REP) Precincts fully reported: Ballots: Total Write-ins Total Write-ins Total: Public Works Commissioner (REP) Precincts fully reported:	85 of 85 0 1,431 1,431 85 of 85 0 1,410 1,410	100.00% 100% 100.00%
Total: County Treasurer (REP) Precincts fully reported: Ballots: Total Write-ins Total: Register of Deeds (REP) Precincts fully reported: Ballots: Total Write-ins Total Write-ins Total: Public Works Commissioner (REP) Precincts fully reported: Ballots: Public Works Commissioner (REP) Precincts fully reported: Ballots:	85 of 85 0 1,431 1,431 85 of 85 0 1,410 1,410	100.00% 100.00% 100.00% 100.00%
Total Write-ins Total: County Treasurer (REP) Precincts fully reported: Ballots: Total Write-ins Total: Register of Deeds (REP) Precincts fully reported: Ballots: Total Write-ins Total Write-ins Total: Public Works Commissioner (REP) Precincts fully reported:	85 of 85 0 1,431 1,431 85 of 85 0 1,410 1,410	100.00% 1000% 100.00% 100.00% 100%





Precincts fully reported:	1 of 1	100.00%
Ballots: Total Write-ins	0 29	100.00%
Total:	29	100%
Albee Twp. Clerk (REP)		
Precincts fully reported: Ballots:	1 of 1 0	100.00%
Total Write-ins	25	100.00%
Total:	25	100%
Albee Twp. Treasurer (REP)		
Precincts fully reported:	1 of 1	100.00%
Ballots:	0	
Total Write-ins Total:	23 23	100.00% 100%
Total.		100%
Albee Twp. Trustee (REP)		
Precincts fully reported: Ballots:	1 of 1 0	100.00%
Total Write-ins	31	100.00%
Total:	31	100%
Delegate for Albee Township Precinct 1 (REP)		
Precincts fully reported:	1 of 1	100.00%
Ballots: Total Write-ins	0 40	100.00%
Total:	40	100.00%
Birch Run Twp. Supervisor (DEM)		
Precincts fully reported: Ballots:	3 of 3 0	100.00%
Total Write-ins	44	100.00%
Total:	44	100%
Birch Run Twp. Treasurer (DEM)		
Precincts fully reported:	3 of 3	100.00%
Ballots: Total Write-ins	0 37	100.00%
Total:	37	100%
Delegate for Direk Don Township Dresinet 1 (DEM)		
Delegate for Birch Run Township Precinct 1 (DEM) Precincts fully reported:	1 of 1	100.00%
Ballots:	0	
Total Write-ins	22	100.00%
Total:	22	100%
Birch Run Twp. Clerk (REP)		
Precincts fully reported:	3 of 3	100.00%
Ballots: Total Write-ins	0 52	100.00%
Total:	52	100%
Delegate for Birch Run Township Precinct 3 (DEM)		
Precincts fully reported:	1 of 1	100.00%
Ballots: Total Write-ins	0 4	100.00%
Total:	4	100.00%
Blumfield Twp. Supervisor (DEM)		400.000
Precincts fully reported: Ballots:	1 of 1 0	100.00%
Total Write-ins	13	100.00%
Total:	13	100%
Blumfield Twp. Clerk (DEM)		
Precincts fully reported:	1 of 1	100.00%
Ballots: Total Write-ins	0 10	100.00%
Total:	10	100%
Dissected Tree Treesesson (DEM)		
Blumfield Twp. Treasurer (DEM)		
Precincts fully reported:	1 of 1	100.00%





Total Write-ins	0 9	100.00%
Total:	9	100%
Blumfield Twp. Trustee (DEM)		
Precincts fully reported:	1 of 1	100.00%
Ballots: Total Write-ins	0 11	100.00%
Total:	11	100%
Delegate for Blumfield Township Precinct 1 (DEM) Precincts fully reported:	1 of 1	100.00%
Ballots:	0	100.00%
Total Write-ins	12	100.00%
Total:	12	100%
Delegate for Blumfield Township Precinct 1 (REP)		
Precincts fully reported:	1 of 1	100.00%
Ballots: Total Write-ins	0 42	100.00%
Total:	42	100%
County Commissioner District 6 (DEM)		
Precincts fully reported:	10 of 10	100.00%
Ballots:	0	
Total Write-ins Total:	127 127	100.00% 100%
Brady Twp. Supervisor (DEM)		
Precincts fully reported: Ballots:	1 of 1 0	100.00%
Total Write-ins	17	100.00%
Total:	17	100%
Brady Twp. Clerk (DEM)		
Precincts fully reported:	1 of 1	100.00%
Ballots: Total Write-ins	0 15	100.00%
Total:	15	100%
Brady Twp. Trustee (DEM)		
Precincts fully reported:	1 of 1	100.00%
Ballots: Total Write-ins	0 17	100.00%
Total:	17	100.00%
Delegate for Brady Township Precinct 1 (DEM) Precincts fully reported:	1 of 1	100.00%
Ballots:	0	100.00%
Total Write-ins	16 16	100.00% 100%
Total:	10	100%
Brady Twp. Treasurer (REP)		
Precincts fully reported: Ballots:	1 of 1 0	100.00%
Total Write-ins	24	100.00%
Total:	24	100%
Delegate for Brady Township Precinct 1 (REP)		
Precincts fully reported:	1 of 1	100.00%
Ballots: Total Write-ins	0 23	100.00%
Total:	23	100%
Drant Turn Cunaminas (DEM)		
Brant Twp. Supervisor (DEM) Precincts fully reported:	1 of 1	100.00%
Ballots:	0	
Total Write-ins	8 8	100.00% 100%
Total:	8	100%
Brant Twp. Clerk (DEM)		
Precincts fully reported:	1 of 1	100.00%
Ballots: Total Write-ins	0 6	100.00%




Total:	6	100%
Brant Twp. Treasurer (DEM)		
Precincts fully reported: Ballots:	1 of 1 0	100.00%
Total Write-ins	3	100.00%
Total:	3	100%
Delegate for Brant Township Precinct 1 (DEM)		
Precincts fully reported:	1 of 1	100.00%
Ballots: Total Write-ins	0 4	100.00%
Total:	4	100%
Delevate for Bridgen out Township Dresingt 1 (DEM)		
Delegate for Bridgeport Township Precinct 1 (DEM) Precincts fully reported:	1 of 1	100.00%
Ballots:	0	
Total Write-ins Total:	4	100.00% 100%
	·	
Bridgeport Twp. Supervisor (REP)		
Precincts fully reported: Ballots:	5 of 5 0	100.00%
Total Write-ins	77	100.00%
Total:	77	100%
Bridgeport Twp. Clerk (REP)		
Precincts fully reported:	5 of 5 0	100.00%
Ballots: Total Write-ins	76	100.00%
Total:	76	100%
Bridgeport Twp. Treasurer (REP)		
Precincts fully reported:	5 of 5	100.00%
Ballots: Total Write-ins	0 73	100.00%
Total:	73	100%
Bridgeport Twp. Trustee (REP)		
Precincts fully reported:	5 of 5	100.00%
Ballots: Total Write-ins	0 141	100.00%
Total:	141	100%
Delegate for Bridgeport Township Precinct 1 (REP)		
Precincts fully reported:	1 of 1	100.00%
Ballots: Total Write-ins	0 10	100.00%
Total:	10	100%
Delevate for Dridger and Township Descript C (DED)		
Delegate for Bridgeport Township Precinct 2 (REP) Precincts fully reported:	1 of 1	100.00%
Ballots:	0	
Total Write-ins Total:	26 26	100.00% 100%
Delegate for Bridgeport Township Precinct 3 (DEM)		
Precincts fully reported: Ballots:	1 of 1 0	100.00%
Total Write-ins	17	100.00%
Total:	17	100%
Delegate for Bridgeport Township Precinct 3 (REP)		
Precincts fully reported:	1 of 1	100.00%
Ballots: Total Write-ins	0 66	100.00%
Total:	66	100%
Delegate for Bridgeport Township Precinct 4 (DEM)		
Precincts fully reported:	1 of 1	100.00%
Ballots: Total Write-ins	0 85	100.00%
Total:	85	100%





Delegate for Bridgeport Township Precinct 4 (REP)		
Precincts fully reported: Ballots:	1 of 1 0	100.00%
Total Write-ins	24	100.00%
Total:	24	100%
Delegate for Bridgeport Township Precinct 5 (REP)		
Precincts fully reported:	1 of 1	100.00%
Ballots: Total Write-ins	0 28	100.00%
Total:	28	100%
Delegate for Buena Vista Charter Township Precinct 1 (DEM)		
Precincts fully reported:	1 of 1	100.00%
Ballots:	0	100.00%
Total Write-ins Fotal:	5 5	100.00% 100%
Buena Vista Twp. Supervisor (REP)		
Precincts fully reported:	5 of 5	100.00%
Ballots:	0	
Total Write-ins	34 34	100.00% 100%
Fotal:	34	100%
Buena Vista Twp. Clerk (REP)		
Precincts fully reported: Ballots:	5 of 5 0	100.00%
Total Write-ins	28	100.00%
Total:	28	100%
Buena Vista Twp. Treasurer (REP)		
Precincts fully reported:	5 of 5	100.00%
Ballots: Total Write-ins	0 28	100.00%
Total:	28	100%
Delegate for Buena Vista Charter Township Precinct 1 (REP)		
Precincts fully reported:	1 of 1	100.00%
Ballots: Total Write-ins	0 8	100.00%
Total:	8	100%
County Commissioner District 9 (REP)		
Precincts fully reported:	8 of 8	100.00%
Ballots: Total Write-ins	0 28	100.00%
Total:	28	100.00%
Delegate for Buena Vista Charter Township Precinct 2 (REP) Precincts fully reported:	1 of 1	100.00%
Ballots:	0	100.00%
Total Write-ins Fotal:	8	100.00% 100%
Delegate for Buena Vista Charter Township Precinct 3 (DEM)	4 (4	100.000
Precincts fully reported: Ballots:	1 of 1 0	100.00%
Total Write-ins	50	100.00%
Total:	50	100%
Delegate for Buena Vista Charter Township Precinct 3 (REP)		
Precincts fully reported: Ballots:	1 of 1 0	100.00%
Total Write-ins	0	0%
Total:	0	0%
Delegate for Buena Vista Charter Township Precinct 4 (DEM)		
	1 of 1	100.00%
Precincts fully reported:	0	
Precincts fully reported: Ballots: Total Write-ins	39	100.00%
Ballots:		100.00%






Pecent Air June 1987 1987			
Public		1 of 1	100.00%
Property International Property International Internatio			100.00%
Personal fully reported 10 10 10 10 10 10 10 1	Total:	2	100%
Penetrat fully reported: 10	Delegate for Ruena Vista Charter Township Precinct 5 (DFM)		
Totals 48 00.00 Totals 48 00.00 Delegate for Buena Vista Charter Township Precinct 5 (REP) 10.01 00.00 Presents fully reported: 10.01 00.00 Total: 10.01 00.00 Delegate for Carrollton Township Precinct 1 (DEM) 10.01 10.00 Presents fully reported: 10.01 10.00 Build Marke is 0 10.00 Total: 10.01 10.00 Course County Commissioner District 2 (REP) 10.00 10.00 Total: 20.02 10.00		1 of 1	100.00%
Table	Ballots:		100.00%
Personat Agri yrgonate			
Perside fully reported: full			
Total Wittering 0 100 800 800 800 800 800 800 800 800 800			
Total: Delegate for Carrollton Township Precinct 1 (DEM) Presentate flag reported: 1 of			100.00%
Delegate for Carrollton Township Precinct 1 (DEM)			
Personal fully reported: 1	Total:	IU	100%
Ballotic float Wintensia 0 1 100.00 to 100	Delegate for Carrollton Township Precinct 1 (DEM)		
Total Windenies 41 100.0%, Total			100.00%
County Commissioner District 2 (REP) Preancts fully reported: 7 e f 7 100 00% Balbist 100 100 00% Total Wite-line 100 100 00% Corrollton Twp. Supervisor (REP) Presents dully reported: 2 of 2 100 00% Balbists 2 of 2 100 00% Corrollton Twp. Clerk (REP) Corrollton Twp. Clerk (REP) Presents fully reported: 2 of 2 100 00% Balbists 0 Corrollton Twp. Treasurer (REP) Corrollton Twp. Treasurer (REP) Presents fully reported: 2 of 2 100 00% Corrollton Twp. Treasurer (REP) Presents fully reported: 2 of 2 100 00% Corrollton Twp. Trustee (REP) Presents fully reported: 2 of 2 100 00% Corrollton Twp. Trustee (REP) Delegate for Carrollton Township Precinct 1 (REP) Presents fully reported: 3 0 000% Delegate for Carrollton Township Precinct 2 (DEM) Presents fully reported: 3 0			100.00%
Pecasida fully reported:	Total:	41	100%
Penants fully reported: ballote: 0.00	County Commissioner District 2 (RED)		
Ballots: Total Write-lines 10 ok 100.00 mode. Total Write-lines 100 ok 100.00 mode. Carrollton Twp. Supervisor (REP) Use of 10 ok 100.00 mode. Presents fully reported: 0.0 mode. 2 of 2 ok 100.00 mode. Total Write-line 42 ok 100.00 mode. Carrollton Twp. Clerk (REP) Use of 2 ok 100.00 mode. Presents fully reported: 0.0 mode. 2 of 2 ok 100.00 mode. Ballots: 0.0 mode. 43 ok 100.00 mode. Total Write-line 0.0 mode. 43 ok 100.00 mode. Carrollton Twp. Treasurer (REP) Use of 2 ok 100.00 mode. Predicts fully reported: 0.0 mode. 2 of 2 ok 100.00 mode. Total Write-line 0.0 mode. 2 of 2 ok 100.00 mode. Total Write-line 0.0 mode. 2 of 2 ok 100.00 mode. Total Write-line 0.0 mode. 2 of 2 ok 100.00 mode. Total Write-line 0.0 mode. 3 ok 100.00 mode.		7 of 7	100.00%
Total: 109 100% Carrollton Twp, Supervisor (REP) 2 07 100 00% Presents fully reported: 0 100 00% Total: 0 100 00% Total: 0 100 00% Carrollton Twp. Clerk (REP) 2 07 100 00% Presents fully reported: 2 07 100 00% Ballots: 0 100 00% Total Write-line 43 100 00% Total Write-line 40 100 00% Total: 0 100 00% Ballots: 0 100 00% Total: 0 100 00% Ballots: 0 100 00% <	Ballots:	0	
Precinct fully reported:			
Processing fully reported: Bellote: 100			
Period full furtherine			
Caroliton Twp. Clerk (REP) 2 of 2 of 2 of 100.00% and 100 of			100.00%
Precincts fully reported:			
Precincts fully reported:	Total:	42	100%
Pacints fully reported: 1 of 1 100.00%	Carrollton Twp. Clerk (REP)		
Total Write-ins 43 100.0% Total: 43 100.0% Carrollton Twp. Treasurer (REP) Verein to fully reported: 2 of 2 100.0% Ballots: 0 1 100.0% Total Write-ins 41 100.0% Carrollton Twp. Trustee (REP) 2 of 2 100.0% Precipitor Seldy reported: 2 of 2 100.0% Ballots: 52 100.0% Total Write-ins 52 100.0% Total: 52 100.0% Sallots: 52 100.0% Total: 52 100.0% Total Write-ins 52 100.0% Total Write-ins 33 100.0% Total Write-ins 33 100.0% Total Write-ins 33 100.0% Total Write-ins 1 of 1 100.0% Total Write-ins			100.00%
Precincts fully reported:			100.00%
Precincts fully reported: Ballots: 0 1 100.00% Ballots: 0 0 1 100.00% Ballots: 0 1 100.00% Cotal: 100.00% Cot	Total:	43	100%
Precincts fully reported: Ballots: 2 of 2 ballots: 100.00% ballots: 1 100.00% ballots: 1 100.00% ballots: 1 100.00% ballots: 1 100.00% ballots: 2 of 2 ballots: 1 00.00% ballots: 2 of 2 ballots: 1 00.00% ballots: 2 of 2 ballots: 1 00.00% ballots: 0 ballots: 0 ballots: 0 ballots: 0 ballots: 0 ballots: 1 00.00% ballots: 0 ballots: 1 00.00% ballots: 1 00.00% ballots: 1 00.00% ballots: 0 ballots: 1 00.00% ballots: 0 ballots	Carrollton Turn Traccurer (DED)		
Precincts fully reported: 101 100.0% 100		2 of 2	100.00%
Total: 41 100% Carrollton Twp. Trustee (REP) Precincts fully reported: 2 of 2 100.00% Ballots: 52 100.00% Total Write-ins 52 100% Ballots: 0 1 of 1 1 00.00% Ballots: 0 1 00.00% 1 00.00% 1 00.00% Total: 33 100.00% 1 00.00%	Ballots:	0	
Carrollton Twp. Trustee (REP) Precincts fully reported: 2 of 2 100.00% Ballots: 0 100.00% Total Write-ins 52 100.00% Total: 52 100% Delegate for Carrollton Township Precinct 1 (REP) Precincts fully reported: 1 of 1 100.00% Ballots: 0 100.00% Total: 33 100.00% Delegate for Carrollton Township Precinct 2 (DEM) 1 of 1 1 00.00% Ballots: 0 1 00.00% Total Write-ins 1 of 1 100.00% Ballots: 0 Total Write-ins 1 of 1 100.00% Total Write-ins 5 100.00% Total Write-ins 5 100.00%			
Precincts fully reported: 2 of 2 ballots: 100.00% ballots: 0 100.00% ballots: 0 100.00% ballots: 0 100.00% ballots: 0 100.00% ballots: 0	Total.		
Precincts fully reported: 1 of 1 100.00%	Carrollton Twp. Trustee (REP)		
Total Write-ins 52 100.00% Total: 52 100% Delegate for Carrollton Township Precinct 1 (REP) Precincts fully reported: 1 of 1 100.00% Ballots: 33 100.00% Total: 33 100.00% Delegate for Carrollton Township Precinct 2 (DEM) 1 of 1 100.00% Precincts fully reported: 1 of 1 100.00% Ballots: 0 Total Write-ins 19 100.00% Total: 1 of 1 100.00% Chapin Twp. Supervisor (DEM) 1 of 1 100.00% Precincts fully reported: 1 of 1 100.00% Ballots: 0 Total Write-ins 5 100.00%			100.00%
Delegate for Carrollton Township Precinct 1 (REP) Precincts fully reported:		52	
Precincts fully reported: 1 of 1 100.00% Ballots: 0 0 Total Write-ins 33 100.00% Total: 33 100% Delegate for Carrollton Township Precinct 2 (DEM) Precincts fully reported: 1 of 1 100.00% Ballots: 0 100.00% Total Write-ins 19 100.00% Chapin Twp. Supervisor (DEM) 1 of 1 100.00% Precincts fully reported: 1 of 1 100.00% Ballots: 0 0 Total Write-ins 5 100.00%	Total:	52	100%
Precincts fully reported: 1 of 1 100.00% Ballots: 0 0 Total Write-ins 33 100.00% Total: 33 100% Delegate for Carrollton Township Precinct 2 (DEM) Precincts fully reported: 1 of 1 100.00% Ballots: 0 100.00% Total Write-ins 19 100.00% Chapin Twp. Supervisor (DEM) 1 of 1 100.00% Precincts fully reported: 1 of 1 100.00% Ballots: 0 0 Total Write-ins 5 100.00%	Delegate for Carrollton Township Precinct 1 (REP)		
Total Write-ins 33 100.00% Total: 33 100% Delegate for Carrollton Township Precinct 2 (DEM) Precincts fully reported: 1 of 1 100.00% Ballots: 0 19 100.00% Total: 19 100% Chapin Twp. Supervisor (DEM) Precincts fully reported: 1 of 1 100.00% Ballots: 0 0 Total Write-ins 5 100.00%	Precincts fully reported:		100.00%
Total: 33 100% Delegate for Carrollton Township Precinct 2 (DEM) Precincts fully reported: 1 of 1 100.00% Ballots: 0 19 100.00% Total: 19 100.00% Chapin Twp. Supervisor (DEM) 1 of 1 100.00% Precincts fully reported: 1 of 1 100.00% Ballots: 0 0 Total Write-ins 5 100.00%			100.00%
Precincts fully reported: 1 of 1 100.00% Ballots: 0 100.00% Total Write-ins 19 100.00% Chapin Twp. Supervisor (DEM) Precincts fully reported: 1 of 1 100.00% Ballots: 0 0 Total Write-ins 5 100.00%			
Precincts fully reported: 1 of 1 100.00% Ballots: 0 100.00% Total Write-ins 19 100.00% Chapin Twp. Supervisor (DEM) Precincts fully reported: 1 of 1 100.00% Ballots: 0 0 Total Write-ins 5 100.00%	Delegate for Carrellton Township Presinct 2 (DEM)		
Ballots: 0 Total Write-ins 19 100.00% Chapin Twp. Supervisor (DEM) Precincts fully reported: 1 of 1 100.00% Ballots: 0 0 Total Write-ins 5 100.00%		1 of 1	100.00%
Total: 19 100% Chapin Twp. Supervisor (DEM) Precincts fully reported: 1 of 1 100.00% Ballots: 0 0 Total Write-ins 5 100.00%	Ballots:	0	
Chapin Twp. Supervisor (DEM) Precincts fully reported: 1 of 1 100.00% Ballots: 0 Total Write-ins 5 100.00%			
Precincts fully reported: 1 of 1 100.00% Ballots: 0 Total Write-ins 5 100.00%			
Ballots: 0 Total Write-ins 5 100.00%	Chapin Twp. Supervisor (DEM)		
Total Write-ins 5 100.00%			100.00%
Total: 5 100%			400.000
	Ballots:	5	





apin Twp. Treasurer (DEM) recincts fully reported: allots: apin Twp. Trustee (DEM) recincts fully reported: alicts: apin Twp. Trustee (DEM) recincts fully reported: alicts: apin Twp. Trustee (DEM) recincts fully reported: alicts: at legate for Chapin Township Precinct 1 (DEM) recincts fully reported: alicts:	1 of 1 0 5 5 5 1 of 1 0 7 7 7 1 of 1 0 6 6 6	100.00% 100.00% 100.00% 100.00% 100.00% 100.00% 100.00% 100.00% 100.00% 100.00% 100.00%
apin Twp. Treasurer (DEM) recincts fully reported: allots: otal Write-ins al: apin Twp. Trustee (DEM) recincts fully reported: allots: otal Write-ins al: legate for Chapin Township Precinct 1 (DEM) recincts fully reported: allots: otal Write-ins al: legate for Chapin Township Precinct 1 (REP) recincts fully reported: allots: otal Write-ins al: legate for Chapin Township Precinct 1 (REP) recincts fully reported: allots: otal Write-ins al: legate for Chesaning Township Precinct 1 (DEM) recincts fully reported: allots: otal Write-ins al: legate for Chesaning Township Precinct 1 (DEM) recincts fully reported: allots: otal Write-ins alcolumnations of the precinct	1 of 1 0 5 5 5 1 of 1 0 7 7 7 1 of 1 0 6 6 6	100.00% 100.00% 100.00% 100.00% 100.00% 100.00% 100.00% 100.00% 100.00%
recincts fully reported: allots: obtal Write-ins al: apin Twp. Trustee (DEM) recincts fully reported: allots: obtal Write-ins al: legate for Chapin Township Precinct 1 (DEM) recincts fully reported: allots: obtal Write-ins al: legate for Chapin Township Precinct 1 (REP) recincts fully reported: allots: obtal Write-ins al: legate for Chapin Township Precinct 1 (REP) recincts fully reported: allots: obtal Write-ins al: legate for Chapin Township Precinct 1 (REP) recincts fully reported: allots: obtal Write-ins al: legate for Chesaning Township Precinct 1 (DEM) recincts fully reported: allots: obtal Write-ins al:	1 of 1 0 7 7 7 1 of 1 0 6 6 6 1 of 1 0 10	100.00% 100.00% 100.00% 100.00% 100.00% 100.00% 100.00% 100.00%
alci cotal Write-ins	1 of 1 0 7 7 7 1 of 1 0 6 6 6 1 of 1 0 10	100.00% 100.00% 100.00% 100.00% 100.00% 100.00% 100.00% 100.00%
al: apin Twp. Trustee (DEM) recincts fully reported: allots: otal Write-ins al: legate for Chapin Township Precinct 1 (DEM) recincts fully reported: allots: otal Write-ins al: legate for Chapin Township Precinct 1 (REP) recincts fully reported: allots: otal Write-ins al: legate for Chapin Township Precinct 1 (REP) recincts fully reported: allots: otal Write-ins al: legate for Cheaning Township Precinct 1 (DEM) recincts fully reported: allots: otal Write-ins al:	1 of 1 0 7 7 7 1 of 1 0 6 6 6 1 of 1 0 10	100% 100.00% 100.00% 100.00% 100.00% 100.00% 100.00% 100.00%
apin Twp. Trustee (DEM) recincts fully reported: allots: otal Write-ins al: legate for Chapin Township Precinct 1 (DEM) recincts fully reported: allots: otal Write-ins al: legate for Chapin Township Precinct 1 (REP) recincts fully reported: allots: otal Write-ins al: legate for Chapin Township Precinct 1 (REP) recincts fully reported: allots: otal Write-ins al: legate for Chesaning Township Precinct 1 (DEM) recincts fully reported: allots: otal Write-ins al:	1 of 1 0 7 7 7 1 of 1 0 6 6 6 1 of 1 0 10	100% 100.00% 100.00% 100.00% 100.00% 100.00% 100.00% 100.00%
recincts fully reported: allots: otal Write-ins al: legate for Chapin Township Precinct 1 (DEM) recincts fully reported: allots: otal Write-ins al: legate for Chapin Township Precinct 1 (REP) recincts fully reported: allots: otal Write-ins al: legate for Chapin Township Precinct 1 (REP) recincts fully reported: allots: otal Write-ins al: legate for Chesaning Township Precinct 1 (DEM) recincts fully reported: allots: otal Write-ins alc	1 of 1 0 6 6 6 1 of 1 0 10 10	100.00% 100.00% 100.00% 100.00% 100.00% 100.00% 100.00%
recincts fully reported: allots: otal Write-ins al: legate for Chapin Township Precinct 1 (DEM) recincts fully reported: allots: otal Write-ins al: legate for Chapin Township Precinct 1 (REP) recincts fully reported: allots: otal Write-ins al: legate for Chapin Township Precinct 1 (REP) recincts fully reported: allots: otal Write-ins al: legate for Chesaning Township Precinct 1 (DEM) recincts fully reported: allots: otal Write-ins alc	1 of 1 0 6 6 6 1 of 1 0 10 10	100.00% 100.00% 100.00% 100.00% 100.00% 100.00% 100.00%
alc legate for Chapin Township Precinct 1 (DEM) recincts fully reported: allots: otal Write-ins alc legate for Chapin Township Precinct 1 (REP) recincts fully reported: allots: otal Write-ins alc legate for Chapin Township Precinct 1 (REP) recincts fully reported: allots: otal Write-ins alc legate for Chesaning Township Precinct 1 (DEM) recincts fully reported: allots: otal Write-ins alc	1 of 1 0 6 6 6 1 of 1 0 10 10	100.00% 100.00% 100.00% 100.00% 100.00% 100.00% 100.00%
legate for Chapin Township Precinct 1 (DEM) recincts fully reported: allots: otal Write-ins al: legate for Chapin Township Precinct 1 (REP) recincts fully reported: allots: otal Write-ins al: legate for Chapin Township Precinct 1 (REP) recincts fully reported: allots: otal Write-ins al: legate for Chesaning Township Precinct 1 (DEM) recincts fully reported: allots: otal Write-ins	7 7 7 7 7 7 1 of 1 0 6 6 6 6 1 1 of 1 0 10 10 10 10 10	100% 100.00% 100.00% 100.00% 100.00% 100.00%
legate for Chapin Township Precinct 1 (DEM) recincts fully reported: allots: otal Write-ins al: legate for Chapin Township Precinct 1 (REP) recincts fully reported: allots: otal Write-ins al: legate for Chesaning Township Precinct 1 (DEM) recincts fully reported: allots: otal Write-ins allots: otal Write-ins	1 of 1 0 6 6 6 1 of 1 0 10 10	100.00% 100.00% 100.00% 100.00% 100.00%
recincts fully reported: allots: otal Write-ins al: legate for Chapin Township Precinct 1 (REP) recincts fully reported: allots: otal Write-ins al: legate for Chesaning Township Precinct 1 (DEM) recincts fully reported: allots: otal Write-ins al:	1 of 1 0 10 10 10 1 of 1 0	100.00% 100% 100.00% 100.00% 100.00%
recincts fully reported: allots: otal Write-ins al: legate for Chapin Township Precinct 1 (REP) recincts fully reported: allots: otal Write-ins al: legate for Chesaning Township Precinct 1 (DEM) recincts fully reported: allots: otal Write-ins al:	1 of 1 0 10 10 10 1 of 1 0	100.00% 100% 100.00% 100.00% 100.00%
allots: legate for Chapin Township Precinct 1 (REP) recincts fully reported: allots: otal Write-ins al: legate for Chesaning Township Precinct 1 (DEM) recincts fully reported: allots: otal Write-ins alcondate for Chesaning Township Precinct 1 (DEM) recincts fully reported: allots: otal Write-ins	1 of 1 0 10 10 10 1 of 1 0	100.00% 100% 100.00% 100.00% 100.00%
legate for Chapin Township Precinct 1 (REP) recincts fully reported: allots: otal Write-ins al: legate for Chesaning Township Precinct 1 (DEM) recincts fully reported: allots: otal Write-ins	1 of 1 0 10 10	100.00% 100.00% 100.00% 100.00%
legate for Chapin Township Precinct 1 (REP) recincts fully reported: allots: otal Write-ins al: legate for Chesaning Township Precinct 1 (DEM) recincts fully reported: allots: otal Write-ins	1 of 1 0 10 10 10	100.00% 100.00% 100% 100.00%
recincts fully reported: allots: otal Write-ins al: legate for Chesaning Township Precinct 1 (DEM) recincts fully reported: allots: otal Write-ins	0 10 10 1 of 1 0 10	100.00% 100% 100.00%
recincts fully reported: allots: otal Write-ins al: legate for Chesaning Township Precinct 1 (DEM) recincts fully reported: allots: otal Write-ins	0 10 10 1 of 1 0 10	100.00% 100% 100.00%
legate for Chesaning Township Precinct 1 (DEM) recincts fully reported: allots: otal Write-ins	10 10 1 of 1 0 10	100% 100.00% 100.00%
legate for Chesaning Township Precinct 1 (DEM) recincts fully reported: allots: otal Write-ins	1 of 1 0 10	100% 100.00% 100.00%
legate for Chesaning Township Precinct 1 (DEM) recincts fully reported: allots: otal Write-ins	0 10	100.00%
recincts fully reported: allots: otal Write-ins	0 10	100.00%
allots: otal Write-ins	0 10	100.00%
otal Write-ins	10	
al:	10	100%
		100%
esaning Twp. Clerk (REP)		
recincts fully reported:	2 of 2	100.00%
allots:	0	
otal Write-ins	31 31	100.00% 100%
al:	31	100%
esaning Twp. Treasurer (REP)		
recincts fully reported:	2 of 2	100.00%
allots: otal Write-ins	0 28	100.00%
al:	28	100%
Lands for Observing Translatin Descripted (DED)		
legate for Chesaning Township Precinct 1 (REP)	4 - £ 4	100.00%
recincts fully reported: allots:	1 of 1 0	100.00%
otal Write-ins	15	100.00%
al:	15	100%
legate for Chesaning Township Precinct 2 (DEM)		
recincts fully reported:	1 of 1	100.00%
allots: otal Write-ins	0 5	100.00%
al:	5	100%
legate for City of Frankenmuth Precinct 1 (DEM)		
recincts fully reported: allots:	1 of 1 0	100.00%
otal Write-ins	16	100.00%
al:	16	100%
legate for City of Frankenmuth Precinct 2 (DEM)		
recincts fully reported:	1 of 1	100.00%
allots:	0	
otal Write-ins	20 20	100.00% 100%
al:	20	100%
legate for City of Frankenmuth Precinct 2 (REP)		
recincts fully reported:	1 of 1	100.00%
allots: otal Write-ins	0 39	100.00%



Total:	39	100%
Delegate for City of Saginaw Precinct 1 (REP)		
Precincts fully reported: Ballots:	1 of 1 0	100.00%
Total Write-ins	1	100.00%
Total:	1	100%
County Commissioner District 10 (REP)		
Precincts fully reported:	5 of 5	100.00%
Ballots: Total Write-ins	0 40	100.00%
Total:	40	100%
Delegate for City of Saginaw Precinct 2 (REP)		
Precincts fully reported:	1 of 1	100.00%
Ballots: Total Write-ins	0 0	0%
Total:	0	0%
Delegate for City of Saginaw Precinct 3 (DEM)		
Precincts fully reported:	1 of 1	100.00%
Ballots: Total Write-ins	0 151	100.00%
Total:	151	100.00%
Delegate for City of Coginery Dresingt 2 (DED)		
Delegate for City of Saginaw Precinct 3 (REP) Precincts fully reported:	1 of 1	100.00%
Ballots:	0	
Total Write-ins Total:	7	100.00% 100%
Delegate for City of Saginaw Precinct 4 (DEM) Precincts fully reported:	1 of 1	100.00%
Ballots:	0	
Total Write-ins Total:	92 92	100.00% 100%
County Commissioner District 11 (REP) Precincts fully reported:	6 of 6	100.00%
Ballots:	0	
Total Write-ins	84 84	100.00% 100%
Total:	04	100%
Delegate for City of Saginaw Precinct 4 (REP)		
Precincts fully reported: Ballots:	1 of 1 0	100.00%
Total Write-ins	2	100.00%
Total:	2	100%
Delegate for City of Saginaw Precinct 5 (DEM)		
Precincts fully reported:	1 of 1	100.00%
Ballots: Total Write-ins	0 63	100.00%
Total:	63	100%
Delegate for City of Saginaw Precinct 5 (REP)		
Precincts fully reported:	1 of 1	100.00%
Ballots: Total Write-ins	0 0	0%
Total:	0	0%
Delegate for City of Saginaw Precinct 6 (DEM)		
Precincts fully reported:	1 of 1	100.00%
Ballots:	0	
Total Write-ins Total:	153 153	100.00% 100%
Delegate for City of Saginaw Precinct 6 (REP) Precincts fully reported:	1 of 1	100.00%
	0	
Ballots: Total Write-ins	2	100.00%






Delegate for City of Saginaw Precinct 7 (REP)		
Precincts fully reported: Ballots:	1 of 1 0	100.00%
Total Write-ins	5	100.00%
Total:	5	100%
Delegate for City of Saginaw Precinct 8 (DEM)		
Precincts fully reported:	1 of 1	100.00%
Ballots: Total Write-ins	0 116	100.00%
Total:	116	100%
Delegate for City of Saginaw Precinct 8 (REP)		
Precincts fully reported:	1 of 1	100.00%
Ballots:	0	
Total Write-ins Total:	1 1	100.00% 100%
Delegate for City of Saginaw Precinct 9 (DEM) Precincts fully reported:	1 of 1	100.00%
Ballots:	0	100.00%
Total Write-ins	93	100.00%
Total:	93	100%
Delegate for City of Saginaw Precinct 11 (DEM)		
Precincts fully reported:	1 of 1	100.00%
Ballots: Total Write-ins	0 54	100.00%
Total:	54	100%
Delegate for City of Saginaw Precinct 12 (DEM)		
Precincts fully reported:	1 of 1	100.00%
Ballots:	0	100.000
Total Write-ins Total:	49 49	100.00%
Delegate for City of Saginaw Precinct 13 (DEM) Precincts fully reported:	1 of 1	100.00%
Ballots:	0	
Total Write-ins	66 66	100.00%
Total:	00	100%
Delegate for City of Saginaw Precinct 13 (REP)		
Precincts fully reported: Ballots:	1 of 1 0	100.00%
Total Write-ins	20	100.00%
Total:	20	100%
Delegate for City of Saginaw Precinct 15 (DEM)		
Precincts fully reported:	1 of 1	100.00%
Ballots: Total Write-ins	0 134	100.00%
Total:	134	100%
Delegate for City of Saginaw Precinct 15 (REP)		
Precincts fully reported:	1 of 1	100.00%
Ballots: Total Write-ins	0 15	100.00%
Total:	15	100%
Delegate for City of Saginaw Precinct 16 (REP)		
Precincts fully reported:	1 of 1	100.00%
Ballots:	0	
Total Write-ins Total:	21 21	100.00% 100%
Delegate for City of Zilwaukee Precinct 1 (DEM) Precincts fully reported:	1 of 1	100.00%
Ballots:	0	
	20	100.00%
Total Write-ins Total:	38 38	100%






Precincts fully reported:	1 of 1	100.00%
Ballots: Total Write-ins	0 15	100.00%
Total:	15	100%
Frankenmuth Twp. Supervisor (DEM)		
Precincts fully reported:	1 of 1	100.00%
Ballots:	0	
Total Write-ins Total:	14 14	100.00% 100%
Total.		
Frankenmuth Twp. Clerk (DEM)		
Precincts fully reported: Ballots:	1 of 1 0	100.00%
Total Write-ins	14	100.00%
Total:	14	100%
Frankenmuth Twp. Treasurer (DEM)		
Precincts fully reported:	1 of 1	100.00%
Ballots: Total Write-ins	0 14	100.00%
Total:	14	100%
Frankenmuth Twp. Trustee (DEM)		
Precincts fully reported:	1 of 1	100.00%
Ballots:	0	
Total Write-ins Total:	20 20	100.00% 100%
Delegate for Frankenmuth Township Precinct 1 (DEM)	1.41	100.00%
Precincts fully reported: Ballots:	1 of 1 0	100.00%
Total Write-ins	19 19	100.00% 100%
Total:	17	100%
Delegate for Frankenmuth Township Precinct 1 (REP)		
Precincts fully reported: Ballots:	1 of 1 0	100.00%
Total Write-ins	1	100.00%
Total:	1	100%
Fremont Twp. Supervisor (DEM)		
Precincts fully reported:	1 of 1	100.00%
Ballots: Total Write-ins	0 20	100.00%
Total:	20	100%
Fremont Twp. Clerk (DEM)		
Precincts fully reported:	1 of 1	100.00%
Ballots: Total Write-ins	0 18	100.00%
Total:	18	100%
Fremont Twp. Trustee (DEM)		100.000
Precincts fully reported: Ballots:	1 of 1 0	100.00%
Total Write-ins	23	100.00%
Total:	23	100%
Delegate for Fremont Township Precinct 1 (DEM)		
Precincts fully reported:	1 of 1	100.00%
Ballots: Total Write-ins	0 20	100.00%
Total:	20	100%
Fremont Twp. Clerk (REP)		
Precincts fully reported:	1 of 1	100.00%
Ballots: Total Write-ins	0 15	100.00%
Total:	15	100.00%
James Twp. Supervisor (DEM)		
Precincts fully reported:	1 of 1	100.00%





Ballots: Total Write-ins	0 19	100.00%
Total:	19	100%
James Twp. Clerk (DEM)		
Precincts fully reported:	1 of 1	100.00%
Ballots: Total Write-ins	0 18	100.00%
Total:	18	100%
James Twp. Treasurer (DEM)		
Precincts fully reported:	1 of 1	100.00%
Ballots: Total Write-ins	0 16	100.00%
Total:	16	100%
Delegate for James Township Precinct 1 (DEM)		
Precincts fully reported:	1 of 1	100.00%
Ballots: Total Write-ins	0 8	100.00%
Total:	8	100.00%
County Commissioner District 5 (DEM) Precincts fully reported:	10 of 10	100.00%
Ballots:	0	
Total Write-ins Total:	144 144	100.00%
		100%
Jonesfield Twp. Supervisor (DEM)		100.000
Precincts fully reported: Ballots:	1 of 1 0	100.00%
Total Write-ins	19	100.00%
Total:	19	100%
Jonesfield Twp. Clerk (DEM)		
Precincts fully reported: Ballots:	1 of 1 0	100.00%
Total Write-ins	17	100.00%
Total:	17	100%
Jonesfield Twp. Treasurer (DEM)		
Precincts fully reported: Ballots:	1 of 1 0	100.00%
Total Write-ins	16	100.00%
Total:	16	100%
Jonesfield Twp. Trustee (DEM)		
Precincts fully reported:	1 of 1	100.00%
Ballots: Total Write-ins	0 18	100.00%
Total:	18	100%
Delegate for Jonesfield Township Precinct 1 (DEM)		
Precincts fully reported:	1 of 1	100.00%
Ballots: Total Write-ins	0 18	100.00%
Total:	18	100%
Delegate for Jonesfield Township Precinct 1 (REP)		
Precincts fully reported:	1 of 1	100.00%
Ballots: Total Write-ins	0 10	100.00%
Total:	10	100%
County Commissioner District 1 (DEM)		
Precincts fully reported:	8 of 8	100.00%
Ballots:	0	
Total Write-ins	133 133	100.00% 100%
Total:	193	100 %
Kochville Twp. Treasurer (DEM)		
Precincts fully reported: Ballots:	1 of 1 0	100.00%
Total Write-ins	10	100.00%



Total:	10	100%
Delegate for Kochville Township Precinct 1 (DEM)		
Precincts fully reported:	1 of 1	100.00%
Ballots: Total Write-ins	0 9	100.00%
Total:	9	100%
Kochville Twp. Supervisor (REP)		
Precincts fully reported:	1 of 1	100.00%
Ballots: Total Write-ins	0 22	100.00%
Total:	22	100.00%
Kochville Twp. Clerk (REP) Precincts fully reported:	1 of 1	100.00%
Ballots:	0	
Total Write-ins Total:	19 19	100.00% 100%
	.,	100%
Delegate for Kochville Township Precinct 1 (REP)		
Precincts fully reported: Ballots:	1 of 1 0	100.00%
Total Write-ins	14	100.00%
Total:	14	100%
Lakefield Twp. Supervisor (DEM)		
Precincts fully reported:	1 of 1	100.00%
Ballots: Total Write-ins	0 13	100.00%
Total:	13	100%
Lakefield Twp. Clerk (DEM)		
Precincts fully reported: Ballots:	1 of 1	100.00%
Total Write-ins	0 11	100.00%
Total:	11	100%
Lakefield Twp. Treasurer (DEM)		
Precincts fully reported: Ballots:	1 of 1 0	100.00%
Total Write-ins	10	100.00%
Total:	10	100%
Lakefield Twp. Trustee (DEM)		
Precincts fully reported:	1 of 1	100.00%
Ballots: Total Write-ins	0 16	100.00%
Total:	16	100%
Delegate for Lakefield Township Precinct 1 (DEM)		
		100.000
Precincts fully reported:	1 of 1	100.00%
Ballots:	0	
		100.00% 100.00%
Ballots: Total Write-ins Total:	0 11	100.00%
Ballots: Total Write-ins	0 11	100.00%
Ballots: Total Write-ins Total: Delegate for Lakefield Township Precinct 1 (REP) Precincts fully reported: Ballots:	0 11 11	100.00% 100%
Ballots: Total Write-ins Total: Delegate for Lakefield Township Precinct 1 (REP) Precincts fully reported:	0 11 11	100.00% 100%
Ballots: Total Write-ins Total: Delegate for Lakefield Township Precinct 1 (REP) Precincts fully reported: Ballots: Total Write-ins Total:	0 11 11 11 1 of 1 0 9	100.00% 100% 100.00%
Ballots: Total Write-ins Total: Delegate for Lakefield Township Precinct 1 (REP) Precincts fully reported: Ballots: Total Write-ins Total: Maple Grove Twp. Supervisor (DEM)	0 11 11 11 1 of 1 0 9	100.00% 100% 100.00%
Ballots: Total Write-ins Total: Delegate for Lakefield Township Precinct 1 (REP) Precincts fully reported: Ballots: Total Write-ins Total: Maple Grove Twp. Supervisor (DEM) Precincts fully reported: Ballots:	0 11 11 11 1 of 1 0 9 9	100.00% 100% 100.00% 100.00% 100%
Ballots: Total Write-ins Total: Delegate for Lakefield Township Precinct 1 (REP) Precincts fully reported: Ballots: Total Write-ins Total: Maple Grove Twp. Supervisor (DEM) Precincts fully reported: Ballots: Total Write-ins	0 11 11 1 of 1 0 9 9	100.00% 100% 100.00% 100.00% 100%
Ballots: Total Write-ins Total: Delegate for Lakefield Township Precinct 1 (REP) Precincts fully reported: Ballots: Total Write-ins Total: Maple Grove Twp. Supervisor (DEM) Precincts fully reported: Ballots: Total Write-ins Total: Total Write-ins Total:	0 11 11 11 1 of 1 0 9 9	100.00% 100% 100.00% 100.00% 100.00%
Ballots: Total Write-ins Total: Delegate for Lakefield Township Precinct 1 (REP) Precincts fully reported: Ballots: Total Write-ins Total: Maple Grove Twp. Supervisor (DEM) Precincts fully reported: Ballots: Total Write-ins Total: Maple Grove Twp. Treasurer (DEM)	0 11 11 11 1 of 1 0 9 9	100.00% 1000% 100.00% 100.00% 100.00% 100.00%
Ballots: Total Write-ins Total: Delegate for Lakefield Township Precinct 1 (REP) Precincts fully reported: Ballots: Total Write-ins Total: Maple Grove Twp. Supervisor (DEM) Precincts fully reported: Ballots: Total Write-ins Total: Total Write-ins	0 11 11 11 1 of 1 0 9 9	100.00% 100% 100.00% 100.00% 100.00%






Maple Grove Twp. Trustee (DEM)	4 - £ 4	100 000
Precincts fully reported: Ballots:	1 of 1 0	100.00%
Total Write-ins	18	100.00%
otal:	18	100%
Delegate for Maple Grove Township Precinct 1 (DEM)		
Precincts fully reported:	1 of 1	100.00%
Ballots: Total Write-ins	0 21	100.00%
otal:	21	100%
Maple Grove Twp. Supervisor (REP)		
Precincts fully reported:	1 of 1	100.00%
Ballots: Total Write-ins	0 28	100.00%
Total:	28	100.00%
Maple Grove Twp. Clerk (REP)		
Precincts fully reported:	1 of 1	100.00%
Ballots:	0	
Total Write-ins	22 22	100.00% 100%
Fotal:	22	100%
Maple Grove Twp. Trustee (REP)		
Precincts fully reported: Ballots:	1 of 1 0	100.00%
Total Write-ins	20	100.00%
Total:	20	100%
Delegate for Maple Grove Township Precinct 1 (REP)		
Precincts fully reported: Ballots:	1 of 1 0	100.00%
Total Write-ins	30	100.00%
Fotal:	30	100%
Marion Twp. Supervisor (DEM)		
Precincts fully reported:	1 of 1	100.00%
Ballots: Total Write-ins	0 3	100.00%
Total:	3	100%
Marion Twp. Clerk (DEM)		
Precincts fully reported:	1 of 1	100.00%
Ballots: Total Write-ins	0 3	100.00%
Total:	3	100.00%
Marian Turn Turnan (DEM)		
Marion Twp. Treasurer (DEM) Precincts fully reported:	1 of 1	100.00%
Ballots:	0	
Total Write-ins Total:	2 2	100.00% 100%
Marion Twp. Trustee (DEM) Precincts fully reported:	1 of 1	100.00%
Ballots:	0	
Total Write-ins	4	100.00% 100%
Fotal:	4	100%
Delegate for Marion Township Precinct 1 (DEM)		
Precincts fully reported: Ballots:	1 of 1 0	100.00%
Total Write-ins	3	100.00%
Total:	3	100%
Delegate for Marion Township Precinct 1 (REP)		
Precincts fully reported:	1 of 1	100.00%
D-U-A	0	
Ballots: Total Write-ins	5	100.00%









Precincts fully reported: Ballots:	2 of 2 0	100.00%
Total Write-ins	22 22	100.00% 100%
Total:	22	100%
Richland Twp. Clerk (DEM)		
Precincts fully reported: Ballots:	2 of 2 0	100.00%
Total Write-ins	20	100.00%
Total:	20	100%
Richland Twp. Treasurer (DEM)		
Precincts fully reported:	2 of 2	100.00%
Ballots: Total Write-ins	0 20	100.00%
Total:	20	100%
Richland Twp. Trustee (DEM)		
Precincts fully reported:	2 of 2	100.00%
Ballots: Total Write-ins	0 25	100.00%
Total:	25	100%
Richland Twp. Park Commissioner (DEM)		
Precincts fully reported:	2 of 2	100.00%
Ballots: Total Write-ins	0 34	100.00%
Total:	34	100%
Delegate for Richland Township Precinct 1 (DEM)		
Precincts fully reported:	1 of 1	100.00%
Ballots: Total Write-ins	0 7	100.00%
Total:	7	100%
Delegate for Richland Township Precinct 2 (DEM)		
Precincts fully reported:	1 of 1	100.00%
Ballots: Total Write-ins	0 12	100.00%
Total:	12	100%
Saginaw Twp. Clerk (DEM)		
Precincts fully reported:	16 of 16	100.00%
Ballots:	0	
Total Write-ins Total:	361 361	100.00% 100%
Saginaw Twp. Treasurer (DEM) Precincts fully reported:	16 of 16	100.00%
Ballots:	0	
Total Write-ins Total:	325 325	100.00% 100%
Saginaw Twp. Park Commissioner (DEM)		
Precincts fully reported: Ballots:	16 of 16 0	100.00%
Total Write-ins	455 455	100.00%
Total:	433	100%
Saginaw Twp. Supervisor (REP)		
Precincts fully reported: Ballots:	16 of 16 0	100.00%
Total Write-ins	300	100.00%
Total:	300	100%
Delegate for Saginaw Township Precinct 2 (DEM)		
Precincts fully reported: Ballots:	1 of 1 0	100.00%
Total Write-ins	19	100.00%
Total:	19	100%
Delegate for Saginaw Township Precinct 3 (DEM)		
	1 of 1	100.00%






Ballots:	0	
Total Write-ins	11 11	100.00%
Total:	"	100%
Delegate for Saginaw Township Precinct 4 (DEM)		
Precincts fully reported:	1 of 1	100.00%
Ballots: Total Write-ins	0 14	100.00%
Total:	14	100%
Delegate for Coning W. Township Descipet 4 (DED)		
Delegate for Saginaw Township Precinct 4 (REP) Precincts fully reported:	1 of 1	100.00%
Ballots:	0	
Total Write-ins	11	100.00%
Total:	11	100%
Delegate for Saginaw Township Precinct 6 (DEM)		
Precincts fully reported:	1 of 1 0	100.00%
Ballots: Total Write-ins	3 0	100.00%
Total:	30	100%
Delegate for Saginaw Township Precinct 7 (DEM)		
Precincts fully reported:	1 of 1	100.00%
Ballots:	0	
Total Write-ins	38 38	100.00%
Total:	30	100%
Delegate for Saginaw Township Precinct 8 (DEM)		
Precincts fully reported: Ballots:	1 of 1 0	100.00%
Total Write-ins	12	100.00%
Total:	12	100%
Delegate for Saginaw Township Precinct 8 (REP)		
Precincts fully reported:	1 of 1	100.00%
Ballots:	0	
Total Write-ins Total:	36 36	100.00%
Total.		
Delegate for Saginaw Township Precinct 10 (REP)		
Precincts fully reported: Ballots:	1 of 1 0	100.00%
Total Write-ins	13	100.00%
Total:	13	100%
Delegate for Saginaw Township Precinct 11 (DEM)		
Precincts fully reported:	1 of 1	100.00%
Ballots: Total Write-ins	0 33	100.00%
Total:	33	100%
Delegate for Occional Terrorelia Decimat 10 (DEM)		
Delegate for Saginaw Township Precinct 12 (DEM) Precincts fully reported:	1 of 1	100.00%
Ballots:	0	
Total Write-ins	26 26	100.00% 100%
Total:	20	100%
Delegate for Saginaw Township Precinct 12 (REP)		
Precincts fully reported: Ballots:	1 of 1 0	100.00%
Total Write-ins	7	100.00%
Total:	7	100%
Delegate for Saginaw Township Precinct 13 (DEM)		
Precincts fully reported:	1 of 1	100.00%
Ballots: Total Write-ins	0 60	100.00%
Total:	60	100.00%
Delevate for Occioner Township Delevate (DED)		
Delegate for Saginaw Township Precinct 14 (REP)	4 - £ 4	100.000
Precincts fully reported:	1 of 1	100.00%
Ballots:	0 6	





Peesand fully reported: 10	Total:	6	100%
Beliant	Delegate for Saginaw Township Precinct 16 (DEM)		
Table Williams 38 100000 Delegate for Spaulding Township Precinct 1 (DEM) 10 100000 Presents fully reported: 10 100000 Total Wine Inc. 20 100000 Spaulding Type, Supervisor (REP) 10 100000 Spaulding Type, Supervisor (REP) 10 100000 Spaulding Type, Supervisor (REP) 10 100000 Spaulding Type, Clerk (REP) 10 100000 Spaulding Type, Clerk (REP) 10 100000 Spaulding Type, Clerk (REP) 10 100000 Spaulding Type, Tressurer (REP) 10 100000 Spaulding Type, Tressurer (REP) 10 100000 Recents fully reported: 10 100000 Recents fully reported: 10 100000 Total Type 10 100000 Recents fully reported: 10 100000 Total Type 10 100000 Stability reported: 10 100000 Total Wine Inc. 2 10 Total Wine Inc.			100.00%
Decision for Spaulding Township Precinct 1 (DEM)			100.00%
Personal fully reported: 1 of 1 1	Total:	38	100%
Personal fully reported: 1 of 1 1	Delegate for Spaulding Township Precinct 1 (DFM)		
Total Windering 20 00000 Total Line Turn Li		1 of 1	100.00%
Page			100.00%
Persinter fully reported: 0 0 0 0 0 0 0 0 0	Total:		
Persinter fully reported: 0 0 0 0 0 0 0 0 0	Consulding Turn Commission (DED)		
Endices 0 100000 100000 100000 100000 100000		1 of 1	100.00%
Spaulding Twp. Clerk (REP) Present Myr (sported: Myr (100.00%
Spalliding Twp. Clerk (REP) In ef 1 1 00.00% 1			
Presented fully reported: 1	Total:	13	100%
Ballotte-ime 13 100.00% Total Write-ime 13 100.00% Spacifical fully reported: 1 of 1 100.00% Precented fully reported: 1 of 1 100.00% Total Write-ime 1 of 1 100.00% Total Write-ime 1 of 1 100.00% Ballotte 0 1 Percented fully reported: 1 of 1 100.00% Ballotte 0 1 Total Write-ime 2 of 2 100.00% St. Charles Twp. Supervisor (DEM) 2 of 2 100.00% Write-ime 2 of 2 100.00% St. Charles Twp. Clerk (DEM) 2 of 2 100.00% St. Charles Twp. Clerk (DEM) 2 of 2 100.00% St. Charles Twp. Trustee (DEM) 2 of 2 100.00% St. Charles Twp. Trustee (DEM) 2 of 2 100.00% St. Charles Twp. Trustee (DEM) 2 of 2 100.00% Ballotte 0 2 100.00% Ballotte 0 2 100.00% Ballotte <	Spaulding Twp. Clerk (REP)		
Total Write-ing 13 1000% Spaulding Twp. Treasurer (REP) 1 of 1 1000% Precincte fully reported: 1 of 1 1000% Balcitac 0 1000% Total Write-ing 13 1000% Delegate for Spaulding Township Precinct 1 (REP) 1 of 1 1 000% Balcitac 0 1 1000% Balcitac 2 10000% 1000%			100.00%
Presenter fully reported:			100.00%
Periodic fully reported: 8 10 10 10 10 10 10 10	Total:		
Periodic fully reported: 8 10 10 10 10 10 10 10	Spaulding Twp, Treasurer (REP)		
Total: 13 100.0% total: 100.0% total: 100.0% total: 100.0% total: 100.0% total: 100.0% total Write-line 20.2 total Write-line 20.2 total Write-line 20.2 total Write-line 20.0 total Write-line 20.0 total Write-line 20.0 total Write-line 100.00% total		1 of 1	100.00%
Delegate for Spaulding Township Precinct 1 (REP) Precincts fully reported: 1 of 1 100 0% 100			100.00%
Delegate for Spaulding Township Precinct 1 (REP) Precincts fully reported:			
Precincts fully reported:			
Ballots: 0 100.00% Total Write-ins 2 100.00% St. Charles Twp. Supervisor (DEM) Vereincts fully reported: 2 of 2 100.00% Ballots: 0 1 100.00% Total Write-ins 21 100.00% St. Charles Twp. Clerk (DEM) 2 100.00% Precincts fully reported: 2 of 2 100.00% Ballots: 2 100.00% Total: 2 100.00% Total: 2 100.00% Ballots: 2 100.00% Total: 2 100.00% Total: 2 100.00% St. Charles Twp. Trustee (DEM) 2 100.00% St. Charles Twp. Trustee (DEM) 2 100.00% Delegate for St. Charles Township Precinct 1 (DEM) 1 1 Precincts (fully reported: 1 1 1 Ballots: 0 0 0 0 0 Total Write-ins 1 0 0 0 0			
Total			100.00%
St. Charles Twp. Supervisor (DEM) Precincts fully reported:	Total Write-ins		
Precincts fully reported:	Total:	2	100%
Ballots:	St. Charles Twp. Supervisor (DEM)		
Total Write-ins 21 100.00% Total: 21 100.00% St. Charles Twp. Clerk (DEM) St. Charles Twp. Clerk (DEM) 30 f.2 100.00% Precincts fully reported: 0.0 2 100.00% 100.00% Total Write-ins 2.0 f.2 100.00% <td></td> <td></td> <td>100.00%</td>			100.00%
St. Charles Twp. Clerk (DEM) Precincts fully reported:			100.00%
Precincts fully reported: 2 of 2 100.0% Ballots: 0 100.0% 100	Total:	21	100%
Precincts fully reported: 2 of 2 100.0% Ballots: 0 100.0% 100	St Charles Twn Clerk (DEM)		
Ballots: 100.00% Total Write-ins 22 100.00% Total: 22 100.00% Total: 22 100.00% Total: 22 100.00% Total: 25 25 25 25 25 25 25 2		2 of 2	100.00%
Total:	Ballots:	0	
Precincts fully reported: 2 of 2 100.00% 8allots: 0 0 0 0 0 0 0 0 0			
Precincts fully reported: 2 of 2 blooms Ballots: 0 Total Write-ins 22 100.00% Total: 22 100% Delegate for St. Charles Township Precinct 1 (DEM) 3 of 1 100.00% Precincts fully reported: 0 of 1 100.00% Ballots: 0 of 1 100.00% Total: 5 100.00% Delegate for St. Charles Township Precinct 2 (DEM) 1 of 1 100.00% Ballots: 0 of 1 100.00% Total Write-ins 1 of 1 100.00% Total Write-ins 1 of 1 100.00% Total Write-ins 1 of 1 100.00% Total: 1 of 1 100.00% Precincts fully reported: 1 of 1 100.00% Ballots: 0 0 Total Write-ins 1 of 1 100.00% Total Write-ins 1 of 1 100.00% Total Write-ins 1 of 1 100.00%	iotai.		100%
Ballots: Total Write-ins 22 100.00% Total: 23 100.00% Total Write-ins 24 25 25 25 25 25 25 25			
Total Write-ins 22 100.00% Total: 22 100% Delegate for St. Charles Township Precinct 1 (DEM) Precincts fully reported: 1 of 1 100.00% Ballots: 0 100.00% Total Write-ins 5 100.00% Delegate for St. Charles Township Precinct 2 (DEM) 1 of 1 100.00% Ballots: 0 1 tof 1 100.00% Total Write-ins 1 tof 1 100.00% Total: 1 tof 1 100.00%			100.00%
Delegate for St. Charles Township Precinct 1 (DEM) Precincts fully reported:		22	
Precincts fully reported: 1 of 1 100.00% Ballots: 100.00% Ballots: 0 100.00% Ballots: 5 100.00% Ballots: 100.00% Ballots: 5 100.00% Ballots: 100% Ballots: 0 1 of 1 100.00% Ballots: 1 of 1 100.00% Ballots	Total:	22	100%
Precincts fully reported: 1 of 1 100.00% Ballots: 100.00% Ballots: 0 100.00% Ballots: 5 100.00% Ballots: 100.00% Ballots: 5 100.00% Ballots: 100% Ballots: 0 1 of 1 100.00% Ballots: 1 of 1 100.00% Ballots	Delegate for St. Charles Township Precinct 1 (DEM)		
Total Write-ins 5 100.00% Total: 5 100% Delegate for St. Charles Township Precinct 2 (DEM) Precincts fully reported: 1 of 1 100.00% Ballots: 0 16 100.00% Total: 16 100% Delegate for St. Charles Township Precinct 2 (REP) Precincts fully reported: 1 of 1 100.00% Ballots: 0 1 of 1 100.00%	Precincts fully reported:		100.00%
Delegate for St. Charles Township Precinct 2 (DEM) Precincts fully reported:			100.00%
Precincts fully reported: 1 of 1 100.00% Ballots: 0 Total Write-ins 16 100.00% Total: 16 100.00% Delegate for St. Charles Township Precinct 2 (REP) 1 of 1 100.00% Precincts fully reported: 1 of 1 100.00% Ballots: 0	Total:	5	100%
Precincts fully reported: 1 of 1 100.00% Ballots: 0 Total Write-ins 16 100.00% Total: 16 100.00% Delegate for St. Charles Township Precinct 2 (REP) 1 of 1 100.00% Precincts fully reported: 1 of 1 100.00% Ballots: 0	Delegate for St. Charles Township Precinct 2 (DFM)		
Ballots: Total Write-ins 16 100.00% Total: 1		1 of 1	100.00%
Total: Delegate for St. Charles Township Precinct 2 (REP) Precincts fully reported: Ballots: 1 of 1 100.00%	Ballots:	0	
Delegate for St. Charles Township Precinct 2 (REP) Precincts fully reported: Ballots: 1 of 1 100.00%			
Precincts fully reported: 1 of 1 100.00% Ballots: 0	I Oldi.	10	100%
Ballots: 0	Delegate for St. Charles Township Precinct 2 (REP)		
			100.00%
			100.00%






Swan Creek Twp. Clerk (DEM)		
Precincts fully reported: Ballots:	1 of 1 0	100.00%
Total Write-ins	16	100.00%
Total:	16	100%
Swan Creek Twp. Treasurer (DEM)		
Precincts fully reported:	1 of 1	100.00%
Ballots: Total Write-ins	0 15	100.00%
Total:	15	100%
Delegate for Swan Creek Township Precinct 1 (DEM)		
Precincts fully reported:	1 of 1	100.00%
Ballots: Total Write-ins	0 19	100.00%
Fotal:	19	100%
Swan Creek Twp. Supervisor (REP)		
Precincts fully reported:	1 of 1	100.00%
Ballots:	0	100.000
Total Write-ins Total:	25 25	100.00% 100%
Delegate for Swan Creek Township Precinct 1 (REP) Precincts fully reported:	1 of 1	100.00%
Ballots:	0	
Total Write-ins	19	100.00%
Total:	19	100%
Taymouth Twp. Clerk (DEM)		
Precincts fully reported: Ballots:	2 of 2 0	100.00%
Total Write-ins	38	100.00%
Total:	38	100%
Delegate for Taymouth Township Precinct 1 (DEM)		
Precincts fully reported: Ballots:	1 of 1 0	100.00%
Total Write-ins	19	100.00%
Total:	19	100%
Taymouth Twp. Treasurer (REP)		
Precincts fully reported:	2 of 2	100.00%
Ballots: Total Write-ins	0 45	100.00%
Total:	45	100%
Delegate for Taymouth Township Precinct 1 (REP)		
Precincts fully reported:	1 of 1	100.00%
Ballots: Total Write-ins	0 14	100.00%
Total:	14	100%
Delegate for Taymouth Township Precinct 2 (DEM)		
Precincts fully reported:	1 of 1	100.00%
Ballots: Total Write-ins	0 25	100.00%
Total:	25	100.00%
Thomas Twp. Supervisor (DEM)		
Precincts fully reported:	7 of 7	100.00%
Ballots:	0	
Total Write-ins Total:	81 81	100.00% 100%
Thomas Two Clark (DEM)		
Thomas Twp. Clerk (DEM) Precincts fully reported:	7 of 7	100.00%
Ballots:	0	
Total Write-ins	74	100.00%
Total:	74	1111174








Precincts fully reported:	7 of 7	100.00%
Ballots: Total Write-ins	0 65	100.00%
Total:	65	100%
Thomas Twn Trustos (DEM)		
Thomas Twp. Trustee (DEM) Precincts fully reported:	7 of 7	100.00%
Ballots:	0	
Total Write-ins Total:	133 133	100.00% 100%
Delegate for Thomas Township Precinct 1 (DEM)		
Precincts fully reported: Ballots:	1 of 1 0	100.00%
Total Write-ins	9	100.00%
Total:	9	100%
Delegate for Thomas Township Precinct 2 (DEM)		
Precincts fully reported:	1 of 1	100.00%
Ballots: Total Write-ins	0 14	100.00%
Total:	14	100%
Delegate for Thomas Township Precinct 3 (DEM)		
Precincts fully reported:	1 of 1	100.00%
Ballots:	0	
Total Write-ins Total:	14 14	100.00% 100%
Delegate for Thomas Township Precinct 4 (DEM)	1.61	100.00%
Precincts fully reported: Ballots:	1 of 1 0	100.00%
Total Write-ins	9	100.00% 100%
Total:	,	100%
Delegate for Thomas Township Precinct 5 (DEM)		
Precincts fully reported: Ballots:	1 of 1 0	100.00%
Total Write-ins	15	100.00%
Total:	15	100%
Delegate for Thomas Township Precinct 6 (DEM)		
Precincts fully reported:	1 of 1	100.00%
Ballots: Total Write-ins	0 16	100.00%
Total:	16	100%
Delegate for Thomas Township Precinct 7 (DEM)		
Precincts fully reported:	1 of 1	100.00%
Ballots: Total Write-ins	0 16	100.00%
Total:	16	100.00%
Tittabawassee Twp. Supervisor (DEM)		100.000
Precincts fully reported: Ballots:	4 of 4 0	100.00%
Total Write-ins	71	100.00%
Total:	71	100%
Tittabawassee Twp. Treasurer (DEM)		
Precincts fully reported: Ballots:	4 of 4 0	100.00%
Total Write-ins	52	100.00%
Total:	52	100%
Delegate for Tittabawassee Township Precinct 1 (DEM)		
Precincts fully reported:	1 of 1	100.00%
Ballots: Total Write-ins	0 23	100.00%
Total:	23	100%
Delegate for Tittabawassee Township Precinct 1 (REP)		
Precincts fully reported:	1 of 1	100.00%







Ballots: Total Write-ins	0 22	100.00%
Total:	22	100%
Delegate for Tittabawassee Township Precinct 3 (DEM)		
Precincts fully reported: Ballots:	1 of 1 0	100.00%
Total Write-ins	5	100.00%
Total:	5	100%
Delegate for Tittabawassee Township Precinct 4 (DEM)		
Precincts fully reported: Ballots:	1 of 1 0	100.00%
Total Write-ins	18	100.00%
Total:	18	100%
Delegate for Tittabawassee Township Precinct 4 (REP)		
Precincts fully reported: Ballots:	1 of 1	100.00%
Total Write-ins	14	100.00%
Total:	14	100%
Zilwaukee Twp. Supervisor (DEM)		
Precincts fully reported:	1 of 1	100.00%
Ballots:	0 0	0%
Total Write-ins Total:	0	0%
Zilwaukee Twp. Clerk (DEM)		
Precincts fully reported:	1 of 1	100.00%
Ballots: Total Write-ins	0 0	0%
Total:	0	0%
	Ů	0%
Zilwaukee Twp. Treasurer (DEM)		
Precincts fully reported: Ballots:	1 of 1 0	100.00%
Total Write-ins	0	0%
Total:	0	0%
Delegate for Zilwaukee Township Precinct 1 (DEM)		
Precincts fully reported:	1 of 1	100.00%
Ballots: Total Write-ins	0 0	0%
Total:	0	0%
Delegate for Zilwaukee Township Precinct 1 (REP)		
Precincts fully reported:	1 of 1	100.00%
Ballots:	0	
Total Write-ins	2	100.00%