



85 of 85

156,856 104,013 66.31%

Precincts fully reported:

Contest Overview Data Last Updated 11/19/2020 03:11 PM EST

State Representative 94th District

Precincts fully reported: Ballots:

Demond L. Tibbs

Rodney Wakeman Total write-in

Total:

Number of Registered Voters: Ballots Cast: Turnout: Election Report: November 2020 Official Results

Straight Party Ticket		
Precincts fully reported:	85 of 85	100.00%
Ballots:	104,013	
Democratic Party	32,307	54.73%
Republican Party	25,795	43.70%
Libertarian Party	335	0.57%
U.S. Taxpayers Party	107	0.18%
Working Class Party	315	0.53%
Green Party	101	0.17%
Natural Law Party	71	0.12%
Total:	59,031	100%
President and Vice-President of the United States		
Precincts fully reported:	85 of 85	100.00%
Ballots:	104,013	
Joseph R. Biden	51,088	49.37%
Donald J. Trump	50,785	49.08%
Jo Jorgensen	1,007	0.97%
Don Blankenship	160	0.15%
Howie Hawkins	231	0.22%
Rocky De La Fuente	76	0.07%
Total write-in	136	0.13%
Total:	103,483	100%
Jnited States Senator		
Precincts fully reported:	85 of 85	100.00%
Ballots:	104,013	100.00%
Gary Peters	51,520	50.30%
John James	49,209	48.05%
Valerie L. Willis	860	0.84%
Marcia Squier	525	0.51%
·	210	0.31%
Doug Dern Total write-in	95	0.21%
Total:	102,419	100%
Representative in Congress 4th District		
Precincts fully reported:	41 of 41	100.00%
Ballots:	51,258	100.00%
		31.13%
Jerry Hilliard John Moolenaar	15,360	66.52%
	32,823 631	1.28%
David Canny	471	0.95%
Amy Slepr Total write-in	60	0.95%
Total:	49,345	100%
Representative in Congress 5th District Precincts fully reported:	44 of 44	100.00%
Ballots:	52,755	100.00 /
Daniel T. Kildee	32,755	62.55%
Tim Kelly	17,259	33.46%
James Harris	782	1.52%
Kathy Goodwin Total write-in	1,204 73	2.33% 0.14 %
Total:	73 51,578	100%
State Representative 85th District		
Precincts fully reported:	12 of 12	100.009
Ballots:	13,005	
Andrea Kelly Garrison	3,957	31.97%
Ben Frederick	8,362	67.56%
Total write-in	58	0.47%

40 of 40 55,465

21,065

31,457 **156**

52,678

100.00%

39.99% 59.72%

0.30%

100%





State Representative 95th District		
Precincts fully reported:	33 of 33	100.00%
Ballots:	35,543	
Amos O'Neal	23,909	69.85%
Charlotte DeMaet	10,190	29.77%
Total write-in	131	0.38%
Total:	34,230	100%
Member of the State Board of Education		
Precincts fully reported:	85 of 85	100.00%
Ballots:	104,013	
Ellen Cogen Lipton	45,835	24.67%
Jason Strayhorn	44,174	23.77%
Tami Carlone	41,597	22.38%
Michelle A. Frederick Bill Hall	42,873	23.07%
Richard A. Hewer	2,019 1,436	1.09% 0.77%
Karen Adams	1,720	0.93%
Douglas Levesque	615	0.33%
Mary Anne Hering	2,880	1.55%
Hali McEachern	1,490	0.80%
Tom Mair	857	0.46%
Total write-in	333	0.18%
Total:	185,829	100%
Regent of the University of Michigan		400 000
Precincts fully reported:	85 of 85	100.00%
Ballots:	104,013	25.020
Mark Bernstein	45,629 44,197	25.03% 24.24%
Shauna Ryder Diggs Sarah Hubbard	44,197	24.24%
Carl Meyers	43,391	22.50%
James L. Hudler	1,593	0.87%
Eric Larson	1,761	0.97%
Ronald E. Graeser	960	0.53%
Crystal Van Sickle	1,670	0.92%
Michael Mawilai	1,000	0.55%
Keith Butkovich	722	0.40%
Total write-in	380	0.21%
Total:	182,326	100%
Trustee of Michigan State University Precincts fully reported:	85 of 85	100.00%
Ballots:	104,013	100.00.0
Brian Mosallam	43,852	24.23%
Rema Ella Vassar	44,127	24.38%
Pat O'Keefe	43,466	24.01%
Tonya Schuitmaker	41,267	22.80%
Will Tyler White	1,981	1.09%
Janet M. Sanger	1,766	0.98%
John Paul Sanger	1,111	0.61%
Brandon Hu	887	0.49%
Robin Lea Laurain	1,019	0.56%
Bridgette Abraham-Guzman	1,125	0.62%
Total write-in	395 180,996	0.22% 100%
Total:	100,550	100%
Governor of Wayne State University		
Precincts fully reported:	85 of 85	100.00%
Ballots:	104,013	04-55
Eva Garza Dewaelsche	43,961	24.62%
Shirley Stancato Don Gates	44,058	24.67%
Don Gates Terri Lynn Land	41,514 42,928	23.25% 24.04%
Terri Lynn Land Jon Elgas	42,928 2,122	1.19%
Christine C. Schwartz	2,122	1.16%
Susan Odgers	1,456	0.82%
Total write-in	462	0.26%
Total:	178,580	100%
Prosecuting Attorney		400 000
Precincts fully reported:	85 of 85	100.00%
Ballots:	104,013	96.89%
John McColgan Total write-in	63,816 2,047	3.11%
Total:	65,863	100%
	35,500	700.0
Sheriff		400 000
Precincts fully reported: Ballots:	85 of 85	100.00%
William L. Federspiel	104,013 64,194	63.88%
William E. I cuci spici	04,194	03.88%







Rick Riebschleger Total write-in	36,033 271	35.85% 0.27%
Total:	100,498	100%
County Clerk	05 (05	100.000
Precincts fully reported: Ballots:	85 of 85 104,013	100.00%
Vanessa Guerra	67,115	96.99%
Total write-in	2,083	3.01%
Total:	69,198	100%
County Treasurer		
Precincts fully reported:	85 of 85	100.00%
Ballots:	104,013	
Tim Novak Total write-in	67,303 2,053	97.04% 2.96%
Total:	69,356	100%
Register of Deeds		
Precincts fully reported:	85 of 85	100.00%
Ballots:	104,013	
Katie Albosta Kelly	66,988	97.07%
Total write-in	2,021	2.93%
Total:	69,009	100%
Public Works Commissioner		
Precincts fully reported:	85 of 85	100.00%
Ballots: Brian J. Wendling	104,013 66,389	97.01%
Total write-in	2,044	2.99%
Total:	68,433	100%
County Commissioner District 1	0.40	100.000
Precincts fully reported: Ballots:	8 of 8 10,573	100.00%
Kathy Dwan	7,130	97.50%
Total write-in	183	2.50%
Total:	7,313	100%
County Commissioner District 2		
Precincts fully reported:	7 of 7	100.00%
Ballots:	8,712 6,059	96.93%
Jack Tany Total write-in	192	3.07%
Total:	6,251	100%
County Commissioner District 3		
Precincts fully reported:	7 of 7	100.00%
Ballots:	11,795	
Christopher Boyd	5,725	51.96%
Kirk Kilpatrick Total write-in	5,263 31	47.76% 0.28%
Total:	11,019	100%
County Commissioner District 4		
Precincts fully reported:	7 of 7	100.00%
Ballots:	9,075	
	4,873	57.86%
Sheldon Matthews	0.540	41.71%
Sheldon Matthews Rich Spitzer	3,513 36	
Sheldon Matthews Rich Spitzer Total write-in	3,513 36 8,422	0.43% 100%
Sheldon Matthews Rich Spitzer Total write-in	36	0.43%
Sheldon Matthews Rich Spitzer Total write-in Total: County Commissioner District 5	36	0.43% 100%
Sheldon Matthews Rich Spitzer Total write-in Total: County Commissioner District 5 Precincts fully reported: Ballots:	36 8,422 10 of 10 10,906	0.43% 100%
Sheldon Matthews Rich Spitzer Total write-in Total: County Commissioner District 5 Precincts fully reported: Ballots: Jim Theisen	36 8,422 10 of 10 10,906 7,702	0.43% 100% 100.00% 98.39%
Sheldon Matthews Rich Spitzer Total write-in Total: County Commissioner District 5 Precincts fully reported: Ballots: Jim Theisen Total write-in	36 8,422 10 of 10 10,906	0.43% 100%
Sheldon Matthews Rich Spitzer Total write-in Total: County Commissioner District 5 Precincts fully reported: Ballots: Jim Theisen Total write-in Total:	36 8,422 10 of 10 10,906 7,702 126	0.43% 100% 100.00% 98.39% 1.61%
Sheldon Matthews Rich Spitzer Total write-in Total: County Commissioner District 5 Precincts fully reported: Ballots: Jim Theisen Total write-in Total: County Commissioner District 6	36 8,422 10 of 10 10,906 7,702 126 7,828	0.43% 100% 100.00% 98.39% 1.61% 100%
Sheldon Matthews Rich Spitzer Total write-in Total: County Commissioner District 5 Precincts fully reported: Ballots: Jim Theisen Total write-in Total:	36 8,422 10 of 10 10,906 7,702 126	0.43% 100% 100.00% 98.39% 1.61%
Sheldon Matthews Rich Spitzer Total write-in Total: County Commissioner District 5 Precincts fully reported: Ballots: Jim Theisen Total write-in Total: County Commissioner District 6 Precincts fully reported:	36 8,422 10 of 10 10,906 7,702 126 7,828	0.43% 100% 100.00% 98.39% 1.61% 100%







County Commissioner District 7		
Precincts fully reported:	8 of 8	100.00%
Ballots:	10,597	47.600
Cheryl M. Hadsall Carol E. Ewing	4,743 5,180	47.68% 52.08%
Total write-in	24	0.24%
· Cotal:	9,947	100%
County Commission or District 0		
County Commissioner District 8 Precincts fully reported:	9 of 9	100.00%
Ballots:	10,567	100.00%
Clifford Noell-Reindel	2,964	29.67%
Dennis Krafft The Lorentz Inc.	7,005	70.13%
Total write-in Total:	20 9,989	0.20% 100%
County Commissioner District 9		
Precincts fully reported:	8 of 8	100.00%
Ballots:	7,204	
Gerald Little	6,702	98.78%
Total write-in Total:	83 6,785	1.22% 100%
County Commission or District 10		
County Commissioner District 10 Precincts fully reported:	5 of 5	100.00%
Ballots:	6,197	
Carl E. Ruth	5,033	97.65%
Total write-in Fotal:	121 5,154	2.35% 100%
	-,	
County Commissioner District 11 Precincts fully reported:	6 of 6	100.00%
Ballots:	7,976	100.00%
Michael Webster	5,712	96.81%
Total write-in	188	3.19%
Total:	5,900	100%
Albee Twp. Supervisor		
Precincts fully reported:	1 of 1	100.00%
Ballots:	1,121	0.4.700
Leon Turnwald Total write-in	611 34	94.73% 5.27 %
Total:	645	100%
Albee Twp. Clerk		
Precincts fully reported:	1 of 1	100.00%
Ballots:	1,121	100.00%
Thomas Gasser	615	95.50%
Total write-in	29	4.50%
Total:	644	100%
Albee Twp. Treasurer		
Precincts fully reported:	1 of 1	100.00%
Ballots: Ronald Kulhanek	1,121 617	95.36%
Total write-in	30	4.64%
Total:	647	100%
Albee Twp. Trustee		
Precincts fully reported:	1 of 1	100.00%
Ballots:	1,121	
Gary Lee Briggs	543	47.93%
Joe Wasmiller Total write-in	546 44	48.19% 3.88%
Total:	1,133	100%
	·	
Birch Run Twp. Supervisor Precincts fully reported:	3 of 3	100.00%
Ballots:	3,639	100.00%
	2,590	98.37%
Raymond Letterman	43	1.63%
Total write-in		
Total write-in	2,633	100%
	2,633	100%







Ballots:	3,639	
Corey Trinklein	2,069	95.92%
Total write-in	88	4.08%
Total:	2,157	100%
Birch Run Twp. Treasurer		
Precincts fully reported:	3 of 3	100.00%
Ballots:	3,639	
Karen Parlberg	2,583	98.66%
Total write-in	35	1.34%
Total:	2,618	100%
Birch Run Twp. Trustee		
Precincts fully reported:	3 of 3	100.00%
Ballots:	3,639	
Brady Totten	1,533	15.22%
Kurt W. Kiessling	2,074	20.60%
Fred L. Sheridan	2,152	21.37%
Dale Trinklein Jr.	2,322	23.06%
Chris Watts	1,963	19.50%
Total write-in	25	0.25%
Fotal:	10,069	100%
Dhonefold Ton Commission		
Blumfield Twp. Supervisor	4 . 5 4	100.00%
Precincts fully reported: Ballots:	1 of 1 1,318	100.00%
Wesley A. Reinbold	1,318	99.09%
Total write-in	1,065	0.91%
Total:	1,093	100%
Blumfield Twp. Clerk		
Precincts fully reported:	1 of 1	100.00%
Ballots:	1,318	100.00%
Lisa Roethlisberger	1,078	99.35%
Total write-in	7	0.65%
Total:	1,085	100%
Blumfield Twp. Treasurer		
Precincts fully reported:	1 of 1	100.00%
Ballots:	1,318	
Sandra Daenzer	1,074	99.08%
Total write-in	10	0.92%
Total:	1,084	100%
Blumfield Twp. Trustee		
Precincts fully reported:	1 of 1	100.00%
Ballots:	1,318	
Sharon L. Bierlein	1,019	48.43%
Kenneth Huber	966	45.91%
Ronald Dummeldinger	113	5.37%
Total write-in	6	0.29%
Total:	2,104	100%
Brady Twp. Supervisor		
	4 . 5 4	100 000
Precincts fully reported:	1 of 1	100.00%
Ballots:	1,173 860	00 510
Steve Kienitz Total write-in	860 13	98.51% 1.49%
	873	1.49%
Total:		100 /0
Brady Twp. Clerk		
Precincts fully reported:	1 of 1	100.00%
Ballots:	1,173	
Beverly A. Wenzlick	889	98.56%
Total write-in	13	1.44%
Total:	902	100%
Drady Turn Transurar		
Brady Twp. Treasurer Precincts fully reported:	1 of 1	100.00%
Ballots:	1,173	100.00%
Patricia A. Goodrich	701	95.90%
Total write-in	30	4.10%
	731	100%
Total:	731	100%
Brady Twp. Trustee		
Precincts fully reported:	1 of 1	100.00%







Ballots:	1,173	
Glen Reeves	800	49.47%
Aaron R. Somers	796	49.23%
Total write-in	21	1.30%
Total:	1,617	100%
lotal.	1,017	100%
Brant Twp. Supervisor		
Precincts fully reported:	1 of 1	100.00%
Ballots: Robert Fowler	1,093 842	98.94%
Total write-in	9	1.06%
Total:	851	100%
Brant Twp. Clerk		
Precincts fully reported:	1 of 1	100.00%
Ballots:	1,093 850	99.65%
Theresa Morris Total write-in	3	0.35%
	853	100%
Fotal:	653	100%
Brant Twp. Treasurer		
Precincts fully reported:	1 of 1	100.00%
Ballots:	1,093	
Paula J. Cooper	852	99.53%
Total write-in	4 856	0.47% 100%
Total:	000	100%
Brant Twp. Trustee		
Precincts fully reported:	1 of 1	100.00%
Ballots:	1,093	0.4.000
Ken Smith Barbara Fowler	396 766	34.02% 65.81%
Total write-in	2	0.17%
	- 1,164	100%
Total:	1,104	100%
Bridgeport Twp. Supervisor		
Precincts fully reported:	5 of 5	100.00%
Ballots:	5,493	
Augie Tausend	3,726	95.81%
Total write-in	163 3,889	4.19% 100%
Total:	3,009	100%
Bridgeport Twp. Clerk		
Precincts fully reported:	5 of 5	100.00%
Ballots:	5,493	
Lee Carpenter	3,706	95.81%
Total write-in	162	4.19%
Total:	3,868	100%
Bridgeport Twp. Treasurer		
Precincts fully reported:	5 of 5	100.00%
Ballots:	5,493	
James Ray Secord Jr. Total write-in	3,686	95.81%
	161 3,847	4.19% 100%
Fotal:	3,047	100%
Bridgeport Twp. Trustee		
Precincts fully reported:	5 of 5	100.00%
Ballots:	5,493	
Roberta Placher	3,284	24.62%
Darrell L. Thayer Calvin Williams	3,279 3,166	24.58% 23.73%
Heather Wilson	3,100	23.73%
Total write-in	303	2.27%
Total:	13,339	100%
Duideanaut Taumakin Libuar, Daard Disaster		100.00%
	E of E	100.00%
Precincts fully reported:	5 of 5 5.493	
	5,493	18.24%
Precincts fully reported: Ballots:		18.24% 18.65%
Precincts fully reported: Ballots: Charles Booth	5,493 2,050	18.65% 21.75%
Precincts fully reported: Ballots: Charles Booth William J. Cannon Juanita Foxx Marlene M. Muhlenkamp	5,493 2,050 2,096 2,444 2,090	18.65% 21.75% 18.60%
Precincts fully reported: Ballots: Charles Booth William J. Cannon Juanita Foxx Marlene M. Muhlenkamp Marcia L. Sinclair	5,493 2,050 2,096 2,444 2,090 2,243	18.65% 21.75% 18.60% 19.96%
Ballots: Charles Booth William J. Cannon Juanita Foxx Marlene M. Muhlenkamp	5,493 2,050 2,096 2,444 2,090	18.65% 21.75% 18.60%







Buena Vista Twp. Supervisor Precincts fully reported:		
	5 of 5	100.00%
Ballots: Chris Dillard	3,708 3,156	98.16%
Total write-in	59	1.84%
Total:	3,215	100%
Total.	0,210	100%
Buena Vista Twp. Clerk		
Precincts fully reported:	5 of 5	100.00%
Ballots:	3,708	00.050
Barbara Campbell	3,160	98.35%
Total write-in	53	1.65%
Total:	3,213	100%
Buena Vista Twp. Trustee		
Precincts fully reported:	5 of 5	100.00%
Ballots:	3,708	
Eddie Billings	2,869	23.12%
Vannessa C. Curry	2,962	23.87%
Alvin Jernigan Jr.	2,882	23.22%
Bruce McKinney	2,889	23.28%
Laurie L. Barr	770	6.20%
Total write-in	38	0.31%
Total:	12,410	100%
Buena Vista Twp. Treasurer		
Precincts fully reported:	5 of 5	100.00%
Ballots:	3,708	
Amy Epperson	3,137	98.40%
Total write-in	51	1.60%
Total:	3,188	100%
Carrollton Twp. Supervisor		
Precincts fully reported:	2 of 2	100.00%
Ballots:	2,933	
Phillip E. Abney	2,043	96.37%
Total write-in	77	3.63%
Total:	2,120	100%
Carrollton Twp. Clerk		
Precincts fully reported:	2 of 2	100.00%
Ballots:	2,933	
Jerry Fritz	2,034	96.72%
Total write-in	69	3.28%
Total:	2,103	100%
Carrollton Twp. Treasurer		
Precincts fully reported:	2 of 2	100.00%
Ballots:	2,933	100.00%
Shellene Thurston	2,008	96.58%
Total write-in	71	3.42%
Total:	2,079	100%
Carrollton Twp. Trustee		
ourronter imp. riudice	2 of 2	100.00%
Precincts fully reported:		
Precincts fully reported: Ballots:	2,933	50.50%
	2,933 1,963	00.00%
Ballots: Craig Douglas Jamie Westphal	1,963 1,855	47.72%
Ballots: Craig Douglas	1,963 1,855 69	
Ballots: Craig Douglas Jamie Westphal Total write-in	1,963 1,855	47.72%
Ballots: Craig Douglas Jamie Westphal Total write-in	1,963 1,855 69	47.72% 1.78%
Ballots: Craig Douglas Jamie Westphal Total write-in Total: Chapin Twp. Supervisor	1,963 1,855 69 3,887	47.72% 1. 78% 100%
Ballots: Craig Douglas Jamie Westphal Total write-in	1,963 1,855 69	47.72% 1.78%
Ballots: Craig Douglas Jamie Westphal Total write-in Total: Chapin Twp. Supervisor Precincts fully reported:	1,963 1,855 69 3,887	47.72% 1. 78% 100%
Ballots: Craig Douglas Jamie Westphal Total write-in Total: Chapin Twp. Supervisor Precincts fully reported: Ballots:	1,963 1,855 69 3,887	47.72% 1.78% 100%
Ballots: Craig Douglas Jamie Westphal Total write-in Total: Chapin Twp. Supervisor Precincts fully reported: Ballots: Robb Carl Maynard Total write-in	1,963 1,855 69 3,887	47.72% 1.78% 100% 100.00% 98.26%
Ballots: Craig Douglas Jamie Westphal Total write-in Total: Chapin Twp. Supervisor Precincts fully reported: Ballots: Robb Carl Maynard Total write-in Total:	1,963 1,855 69 3,887 1 of 1 485 395 7	47.72% 1.78% 100% 100.00% 98.26% 1.74%
Ballots: Craig Douglas Jamie Westphal Total write-in Total: Chapin Twp. Supervisor Precincts fully reported: Ballots: Robb Carl Maynard Total write-in Total: Chapin Twp. Clerk	1,963 1,855 69 3,887 1 of 1 485 395 7 402	47.72% 1.78% 100% 100.00% 98.26% 1.74% 100%
Ballots: Craig Douglas Jamie Westphal Total write-in Total: Chapin Twp. Supervisor Precincts fully reported: Ballots: Robb Carl Maynard Total write-in Total:	1,963 1,855 69 3,887 1 of 1 485 395 7	47.72% 1.78% 100% 100.00% 98.26% 1.74%
Ballots: Craig Douglas Jamie Westphal Total write-in Total: Chapin Twp. Supervisor Precincts fully reported: Ballots: Robb Carl Maynard Total write-in Total: Chapin Twp. Clerk Precincts fully reported:	1,963 1,855 69 3,887 1 of 1 485 395 7 402	47.72% 1.78% 100% 100.00% 98.26% 1.74% 100%
Ballots: Craig Douglas Jamie Westphal Total write-in Total: Chapin Twp. Supervisor Precincts fully reported: Ballots: Robb Carl Maynard Total write-in Total: Chapin Twp. Clerk Precincts fully reported: Ballots:	1,963 1,855 69 3,887 1 of 1 485 395 7 402	47.72% 1.78% 100% 100.00% 98.26% 1.74% 100%
Ballots: Craig Douglas Jamie Westphal Total write-in Total: Chapin Twp. Supervisor Precincts fully reported: Ballots: Robb Carl Maynard Total write-in Total: Chapin Twp. Clerk Precincts fully reported: Ballots: Frank Gross	1,963 1,855 69 3,887 1 of 1 485 395 7 402	47.72% 1.78% 100% 100.00% 98.26% 1.74% 100%





Precincts fully reported:	1 of 1	100.00%
Ballots:	485	100.00%
Linda Hansen	382	98.71%
Total write-in	5	1.29%
Total:	387	100%
Chapin Twp. Trustee		
Precincts fully reported:	1 of 1	100.00%
Ballots:	485	
Jason Keck Brenda K. Radabaugh	376 346	51.37% 47.27%
Total write-in	10	1.37%
Total:	732	100%
iviai.		
Chesaning Twp. Supervisor		
Precincts fully reported:	2 of 2	100.00%
Ballots: Robert J. Corrin	2,602 1,004	40.57%
Joseph R. Ruthig	1,448	58.51%
Total write-in	23	0.93%
Total:	2,475	100%
al al l		
Chesaning Twp. Clerk	2.42	100.00%
Precincts fully reported: Ballots:	2 of 2 2,602	100.00%
Julie C. Paulson	1,536	96.73%
Total write-in	52	3.27%
Total:	1,588	100%
Chesaning Twp. Treasurer		
Precincts fully reported:	2 of 2	100.00%
Ballots:	2,602	100.00%
Cathy L. Gross	1,640	96.81%
Total write-in	54	3.19%
Total:	1,694	100%
Chesaning Twp. Trustee		
Precincts fully reported:	2 of 2	100.00%
Ballots:	2,602	
Peter Hemgesberg	1,380	32.52%
Kenneth J. Hornak	1,241	29.25%
Kevin Carlton Total write-in	1,555 67	36.65% 1.58%
Total:	4,243	1.56%
Frankenmuth Twp. Supervisor		
Precincts fully reported: Ballots:	1 of 1 1,327	100.00%
Tim Hildner	1,091	99.45%
Total write-in	6	0.55%
Total:	1,097	100%
Evankanmuth Turn Clark		
Frankenmuth Twp. Clerk Precincts fully reported:	1 of 1	100.00%
Ballots:	1,327	100.00%
Luci Valone	1,077	99.35%
Total write-in	7	0.65%
Total:	1,084	100%
Frankenmuth Twp. Treasurer		
Precincts fully reported:	1 of 1	100.00%
Ballots:	1,327	
Kathy Marshall	1,073	99.63%
Total write-in	4 1,077	0.37% 100%
Fotal:	1,0//	100%
Frankenmuth Twp. Trustee		
Precincts fully reported:	1 of 1	100.00%
Ballots:	1,327	
Thomas J. Bierlein	1,020	49.90%
Jeff Frahm Total write-in	1,017 7	49.76% 0.34%
	2,044	100%
Total:	2,044	100%
Fremont Twp. Supervisor		
Precincts fully reported:	1 of 1	100.00%





Ballots: Donald La Clair	1,307 1,028	99.52%
Total write-in	5	0.48%
Fotal:	1,033	100%
Fremont Twp. Clerk		
Precincts fully reported:	1 of 1	100.00%
Ballots:	1,307	00.000
Ernest L. Delemeester Jr. Total write-in	705 12	98.33% 1.67%
Total:	717	100%
Fremont Twp. Treasurer	1.61	100.00%
Precincts fully reported: Ballots:	1 of 1 1,307	100.00%
Melissa Konop	352	28.23%
Lynn M. McCoy Total write-in	891 4	71.45% 0.32%
Total:	1,247	100%
Fremont Twp. Trustee	1.11	100.00%
Precincts fully reported: Ballots:	1 of 1 1,307	100.00%
Richard G. Kushion	924	49.23%
Matthew David Sobieski Total write-in	942 11	50.19% 0.59%
Total:	1,877	100%
James Turn Cunemicar		
James Twp. Supervisor Precincts fully reported:	1 of 1	100.00%
Ballots:	1,224	
Edward Hak	858	98.62%
Total write-in Fotal:	12 870	1.38% 100%
James Twp. Clerk		
Precincts fully reported: Ballots:	1 of 1 1,224	100.00%
Jim Gray	861	98.97%
Total write-in	9	1.03%
Total:	870	100%
James Twp. Treasurer		
Precincts fully reported: Ballots:	1 of 1 1,224	100.00%
Joanne E. Boehler	876	99.32%
Total write-in	6	0.68%
Total:	882	100%
James Twp. trustee		
Precincts fully reported:	1 of 1	100.00%
Ballots: Edward A. Nurnberg	1,224 466	25.44%
Gary G. Hakes	693	37.83%
Marcia L. Wieneke Total write-in	667	36.41%
Total write-in	6 1,832	0.33% 100%
James Twp. Park Commissioner Precincts fully reported:	1 of 1	100.00%
Ballots:	1,224	100.00%
Sherri L. Ballosh-Hancock	506	17.45%
Alexis L. Hancock Sarah M. Andrews	452 643	15.59% 22.17%
Shari Lynn Bohn	638	22.00%
Jessica L. Taylor Total write-in	657 4	22.66% 0.14%
Total:	2,900	100%
Jonesfield Twp. Supervisor Precincts fully reported:	1 of 1	100.00%
Ballots:	984	100.00%
Stanley J. Brown	741	97.89%
Total write-in	16 757	2.11%
Гotal:	757	100%





	1 of 1	100.00%
Precincts fully reported: Ballots:	984	100.00%
Marcia Stanley	752	98.82%
Total write-in	9	1.18%
Total:	761	100%
Jonesfield Twp. Treasurer		
Precincts fully reported:	1 of 1	100.00%
Ballots:	984	
Mildred Parker	763	98.83%
Total write-in	9	1.17%
Total:	772	100%
Jonesfield Twp. Trustee		
Precincts fully reported:	1 of 1	100.00%
Ballots:	984	
Lee F. Glazier	702	51.09%
Kathy Nock Total write-in	656 16	47.74% 1.16%
Total:	1,374	100%
V. J. ill. T Commission		
Kochville Twp. Supervisor Precincts fully reported:	1 of 1	100.00%
Ballots:	1,394	100.00%
Alan Malesky	886	96.62%
Total write-in	31	3.38%
Total:	917	100%
Kochville Twp. Clerk		
Precincts fully reported:	1 of 1	100.00%
Ballots:	1,394	
Kevin E. Machata Total write-in	870 33	96.35% 3.65 %
	903	100%
Total:	903	100%
Kochville Twp. Treasurer		
Precincts fully reported:	1 of 1	100.00%
Ballots: Sally J. Knowlton	1,394 97 9	96.55%
Total write-in	35	3.45%
Total:	1,014	100%
Kochville Twp. Trustee		
Precincts fully reported:	1 of 1	100.00%
Ballots:	1,394	100.00%
Rhonda A. Ferrell	674	33.57%
Jim Loiacano	535	26.64%
Edward C. Thon Total write-in	783 16	38.99% 0.80 %
Total:	2,008	100%
I alsofield Trum Communicate		
Lakefield Twp. Supervisor Precincts fully reported:	1 of 1	100.00%
Ballots:	593	
Johnnie Schmidt	427	98.16%
Total write-in	8	1.84%
Fotal:	435	100%
Lakefield Twp. Clerk		
	1.41	100.00%
Precincts fully reported:	1 of 1	
Precincts fully reported: Ballots:	593	
Precincts fully reported: Ballots: Tracey Slodowski	593 445	98.89%
Precincts fully reported: Ballots: Tracey Slodowski Total write-in	593 44 5 5	1.11%
Precincts fully reported: Ballots: Tracey Slodowski Total write-in	593 445	
Precincts fully reported: Ballots: Tracey Slodowski Total write-in Fotal: -akefield Twp. Treasurer	593 445 5 450	1.11% 100%
Precincts fully reported: Ballots: Tracey Slodowski Total write-in Total: Lakefield Twp. Treasurer Precincts fully reported:	593 445 5 450	1.11%
Precincts fully reported: Ballots: Tracey Slodowski Total write-in Total: Lakefield Twp. Treasurer Precincts fully reported: Ballots:	593 445 5 450	1.11% 100%
Precincts fully reported: Ballots: Tracey Slodowski Total write-in Total: Lakefield Twp. Treasurer Precincts fully reported:	593 445 5 450	1.11% 100%
Precincts fully reported: Ballots: Tracey Slodowski Total write-in Total: Lakefield Twp. Treasurer Precincts fully reported: Ballots: Beth Foye	593 445 5 450	1.11% 100% 100.00% 99.55%
Precincts fully reported: Ballots: Tracey Slodowski Total write-in Total: Lakefield Twp. Treasurer Precincts fully reported: Ballots: Beth Foye Total write-in Total:	593 445 5 450	1.11% 100% 100.00% 99.55% 0.45%
Precincts fully reported: Ballots: Tracey Slodowski Total write-in Total: Lakefield Twp. Treasurer Precincts fully reported: Ballots: Beth Foye Total write-in	593 445 5 450	1.11% 100% 100.00% 99.55% 0.45%
Precincts fully reported: Ballots: Tracey Slodowski Total write-in Total: Lakefield Twp. Treasurer Precincts fully reported: Ballots: Beth Foye Total write-in Total: Lakefield Twp. Trustee	593 445 5 450 1 of 1 593 446 2 448	1.11% 100% 100.00% 99.55% 0.45% 100%





100.00%

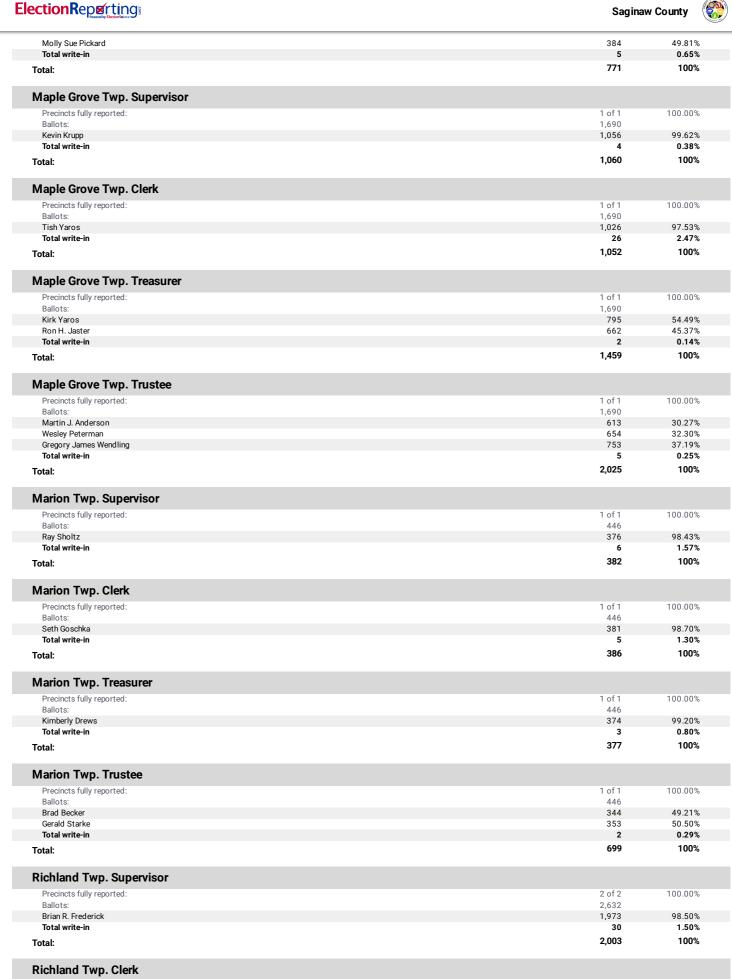
98.79%

1.21%

2 of 2 2,632

1,966

24




Precincts fully reported:

Ballots: Renee R. Herhold

Total write-in







Total:	1,990	100%
Richland Twp. Treasurer		
Precincts fully reported:	2 of 2	100.00%
Ballots: David B. Earley	2,632 1,96 1	98.79%
Total write-in	24	1.21%
Total:	1,985	100%
Richland Twp. Trustee		
Precincts fully reported:	2 of 2	100.00%
Ballots:	2,632	
Brian Beckrow	1,591	38.16%
Susan K. Neuenfeldt	1,432 417	34.35%
Ryan J. Hoffman Mike Vondette	717	10.00% 17.20%
Total write-in	12	0.29%
Total:	4,169	100%
Richland Twp. Park Commissioner		
Precincts fully reported:	2 of 2	100.00%
Ballots:	2,632	
Ingrid K. Havens	1,490	18.03%
Virginia A. Lisik Matthew Lockwood	1,514 1,494	18.32% 18.08%
Megan Scott	1,516	18.34%
Lisa M. Smith Hagarty	1,543	18.67%
Gabriel Faubert	676	8.18%
Total write-in	31	0.38%
Total:	8,264	100%
Richland Township Library Board Director		
Precincts fully reported:	2 of 2	100.00%
Ballots: Carl A. Bruse	2,632 999	17.07%
Sharon K. King	1,118	19.10%
Samantha McKenzie	947	16.18%
James E. Murphy	1,030	17.60%
Pamela C. Perry	848	14.49%
Diane Raths Total write-in	881 30	15.05% 0.51%
Total:	5,853	100%
Saginaw Two Supervicer		
Saginaw Twp. Supervisor Precincts fully reported:	16 of 16	100.00%
Ballots:	25,358	100.00%
Timothy J. Braun	17,117	97.60%
Total write-in	421	2.40%
Total:	17,538	100%
Saginaw Twp. Clerk		
Precincts fully reported:	16 of 16	100.00%
Ballots: Shirley M. Wazny	25,358 16,148	95.86%
Total write-in	697	4.14%
Total:	16,845	100%
Saginaw Twp. Treasurer		
Precincts fully reported:	16 of 16	100.00%
Ballots:	25,358	
Steven G. Gerhardt Total write-in	15,605 721	95.58% 4.42%
Total:	16,326	100%
Saginaw Twp. Trustee		
Precincts fully reported:	16 of 16	100.00%
Ballots:	25,358	
Lori L. Gorney	12,651	20.36%
Jon R. Howell James S. Kelly	12,210 12,504	19.65% 20.12%
Connie Reppuhn	12,304	19.56%
Peter Ryan	12,186	19.61%
Total write-in	441	0.71%
Total:	62,151	100%
Saginaw Twp. Park Commissioner		
Precincts fully reported:	16 of 16	100.00%
	10 31 10	. 00.0070





David J. Biver	12,202	24.02%
Cathy Jesko	13,604	26.79%
Scott Montalbano	11,739	23.11%
Michael D. Whelton Total write-in	11,890 1,354	23.41% 2.67%
	50,789	100%
Total:	50,769	100%
St. Charles Twp. Supervisor		
Precincts fully reported:	2 of 2	100.00%
Ballots:	1,705	
Donald L. Ackerman Total write-in	1,234 35	97.24% 2.76%
Total:	35 1,269	100%
	·	
St. Charles Twp. Clerk		100.000
Precincts fully reported: Ballots:	2 of 2 1,705	100.00%
Regina D. Smith	1,225	97.92%
Total write-in	26	2.08%
Fotal:	1,251	100%
St. Charles Twp. Treasurer		
Precincts fully reported:	2 of 2	100.00%
Ballots:	1,705	00.10
Dave Adams Kristy Milano Lorencz	615 967	38.68% 60.82%
Total write-in	8	0.50%
Total:	1,590	100%
St. Charles Twp. Trustee		
Precincts fully reported:	2 of 2	100.00%
Ballots:	1,705	
Ann Buck	1,162	52.15%
Charles Mick Levens Jr.	1,030	46.23%
Total write-in	36	1.62%
Total:	2,228	100%
Spaulding Twp. Supervisor		
Precincts fully reported:	1 of 1	100.00%
Ballots:	1,107	
Ed Masters	749	96.65%
Total write-in Fotal:	26 775	3.35% 100%
Spaulding Twp. Clerk Precincts fully reported:	1 of 1	100.00%
Ballots:	1,107	100.00%
Mark L. Seamon	775	96.39%
Total write-in	29	3.61%
Total:	804	100%
Spaulding Twp. Treasurer		
Precincts fully reported:	1 of 1	100.00%
Ballots:	1,107	06.000
Tiffany Fortier Total write-in	749 24	96.90% 3.10%
Total:	773	100%
Spaulding Twp. Trustee		100.000
Precincts fully reported: Ballots:	1 of 1 1,107	100.00%
Jay A. Bruns	644	31.88%
Tracie Prueter	569	28.17%
Lawrence James Long	373	18.47%
Donald Sutto II Total write-in	427 7	21.14% 0.35%
Total write-in	2,020	100%
	,	
Swan Creek Twp. Supervisor		400.00
	1 of 1	100.00%
Precincts fully reported:	1 2 1111	
Precincts fully reported: Ballots:	1,600 820	96.70%
Precincts fully reported:	1,600 820 28	96.70% 3.30%
Precincts fully reported: Ballots: Phillip J. Schilling	820	







Precincts fully reported:		
	1 of 1	100.00%
Ballots:	1,600	
Timothy Krzeszewski	1,191	99.00%
Total write-in	12	1.00% 100%
Total:	1,203	100%
Swan Creek Twp. Treasurer		
Precincts fully reported:	1 of 1	100.00%
Ballots:	1,600	
Thomas A. Krzeszewski	1,182	98.91%
Total write-in	13 1,195	1.09% 100%
Total:	1,195	100%
Swan Creek Twp. Trustee		
Precincts fully reported:	1 of 1	100.00%
Ballots:	1,600	
Richard Fulmer Andrew R. Kushion	605 1,087	35.67% 64.09%
Total write-in	4	0.24%
Total:	1,696	100%
Tournes with Trum. Commondation		
Taymouth Twp. Supervisor Precincts fully reported:	2 of 2	100.00%
Ballots:	2,532	100.00%
Gail A. Basner	958	39.52%
Dennis A. Fent Total write-in	1,464 2	60.40% 0.08%
	2,424	100%
Total:	2,424	100%
Taymouth Twp. Clerk		
Precincts fully reported:	2 of 2	100.00%
Ballots:	2,532 1,676	98.01%
Nadine L. Bosley Total write-in	34	98.01% 1.99 %
Fotal:	1,710	100%
	, .	
Taymouth Twp. Treasurer		
Precincts fully reported:	2 of 2	100.00%
Ballots: Janell Dodak	2,532 1,185	65.33%
George Polzin	608	33.52%
Total write-in	21	1.16%
Total:	1,814	100%
Taymouth Twp. Trustee		
Precincts fully reported:	2 of 2	100.00%
Ballots:	2,532	
William Shappee Jr.	1,102	42.27%
Thomas A. Latty Jr. Total write-in	1,489 16	57.12% 0.61%
Total:	2,607	100%
i viai.		
Thomas Twp. Supervisor		
Precincts fully reported:	7 of 7	100.00%
Ballots: Robert A. Weise	7,808 5,424	98.49%
Total write-in	83	1.51%
Fotal:	5,507	100%
Thomas Twp. Clerk		
HOHIG THE OIGH	7 of 7	100.00%
Precincts fully reported: Ballots:	7,808	
Precincts fully reported: Ballots: Edward Brosofski	5,402	98.49%
Precincts fully reported: Ballots: Edward Brosofski Total write-in	5,402 83	1.51%
Precincts fully reported: Ballots: Edward Brosofski Total write-in	5,402	
Precincts fully reported: Ballots: Edward Brosofski Total write-in	5,402 83	1.51%
Precincts fully reported: Ballots: Edward Brosofski Total write-in Total: Thomas Twp. Treasurer Precincts fully reported:	5,402 83 5,485	1.51%
Precincts fully reported: Ballots: Edward Brosofski Total write-in Total: Thomas Twp. Treasurer Precincts fully reported: Ballots:	5,402 83 5,485 7 of 7 7,808	1.51% 100%
Precincts fully reported: Ballots: Edward Brosofski Total write-in Total: Thomas Twp. Treasurer Precincts fully reported:	5,402 83 5,485	1.51% 100%
Precincts fully reported: Ballots: Edward Brosofski Total write-in Total: Thomas Twp. Treasurer Precincts fully reported: Ballots: Steven P. Witt	5,402 83 5,485 7 of 7 7,808 5,360	1.51% 100% 100.00% 98.67%
Precincts fully reported: Ballots: Edward Brosofski Total write-in Total: Thomas Twp. Treasurer Precincts fully reported: Ballots: Steven P. Witt Total write-in Total:	5,402 83 5,485 7 of 7 7,808 5,360 72	1.51% 100% 100.00% 98.67% 1.33%
Precincts fully reported: Ballots: Edward Brosofski Total write-in Total: Thomas Twp. Treasurer Precincts fully reported: Ballots: Steven P. Witt Total write-in	5,402 83 5,485 7 of 7 7,808 5,360 72	1.51% 100% 100.00% 98.67% 1.33%





Craig J. Monahan David A. Sommers Michael Thayer Total write-in	4,937	
Michael Thayer Total write-in	4,237	25.61%
Michael Thayer Total write-in	4,669	24.22%
Total write-in	4,684	24.30%
	125	0.65%
rrrar	19,278	100%
ivia.	,	100.0
Thomas Twp. Park Commissioner		
Precincts fully reported:	7 of 7	100.00%
Ballots:	7,808	
Craig Blower	3,550	14.22%
Angela Meatte Alworden	4,336	17.37%
Scott Branch	4,265	17.08%
Dean A. Rusch	4,348	17.42%
DJ Sova	4,196	
		16.81%
Eric Whelton	4,145	16.60%
Total write-in	125	0.50%
Total:	24,965	100%
Thomas Township Library Board Director		
Precincts fully reported:	7 of 7	100.00%
Ballots:	7,808	100.00%
Douglas L. Bird	3,211	18.58%
Jodi Hollis	2,889	16.72%
Kathleen A. Leach	2,685	15.54%
Luann M. Marx	2,670	15.45%
Lynda Thayer	2,897	16.76%
Donna Marie Trombley	2,863	16.57%
Total write-in	68	0.39%
Total:	17,283	100%
Tittabawassee Twp. Supervisor		
Precincts fully reported: Ballots:	4 of 4 5,692	100.00%
		98.09%
Rick Hayes	3,956	
Total write-in	77	1.91%
Total:	4,033	100%
Tittabawassee Twp. Clerk		
Precincts fully reported:	4 of 4	100.00%
Ballots:	5,692	
Robert DuCharme	1,833	34.75%
Don Hemgesberg	3,425	64.93%
Total write-in	17	0.32%
Total:	5,275	100%
Tittabawassee Twp. Treasurer		
Precincts fully reported:	4 of 4	100.00%
Ballots:	5,692	
Tracy L. Reimus	3,984	98.25%
Total write-in	71	1.75%
Total:	4,055	1.75%
iviai.	,,,,,,	
Tittabawassee Twp. Trustee		
Precincts fully reported:	4 of 4	100.00%
Ballots:	5,692	
Ruth M. Averill	2,369	24.97%
Wayne V. King	3,364	35.46%
Thomas Metiva	3,408	35.93%
Total write-in	345	3.64%
Total:	9,486	100%
Zilwaukee Twp. Supervisor		
Precincts fully reported: Ballots:	1 of 1 43	100.00%
Scott Clark	34	100.00%
Total write-in	0	0.00%
Total:	34	100%
7ilwaukee Twn Clerk	1 of 1	100.00%
Zilwaukee Twp. Clerk Precincts fully reported:	43	100.00%
Zilwaukee Twp. Clerk Precincts fully reported: Ballots:		100.00%
Precincts fully reported:	36	
Precincts fully reported: Ballots:		0.00%
Precincts fully reported: Ballots: Patricia Bradt	36 0 36	0.00% 1 00 %
Precincts fully reported: Ballots: Patricia Bradt Total write-in	0	
Precincts fully reported: Ballots: Patricia Bradt Total write-in	0	







Kristin M. Schanck Total write-in	36 0	100.00% 0.00%
	36	100%
Total:	30	100%
Zilwaukee Twp. Trustee		
Precincts fully reported:	1 of 1	100.00%
Ballots:	43	
Tina M. Gutierrez	20	37.74%
Catherine VanBlarcom Total write-in	32 1	60.38% 1.89%
Total:	53	100%
Justice of Supreme Court	05 (05	100.000
Precincts fully reported: Ballots:	85 of 85 104,013	100.00%
Susan L. Hubbard	11,040	8.14%
Mary Kelly	24,084	17.76%
Bridget Mary McCormack	44,056	32.49%
Kerry Lee Morgan Katherine Mary Nepton	6,613 5,498	4.88% 4.05%
Brock Swartzle	17,113	12.62%
Elizabeth M. Welch	25,889	19.09%
Total write-in	1,314	0.97%
Total:	135,607	100%
Judge of Court of Appeals 4th District Incumbent		
Precincts fully reported:	85 of 85	100.00%
Ballots: Michael J. Kelly	104,013 54,493	51.89%
Amy Ronayne Krause	49,028	46.69%
Total write-in	1,493	1.42%
Total:	105,014	100%
Judge of Court of Appeals 4th District Non-Incumbent		
Precincts fully reported:	85 of 85	100.00%
Ballots:	104,013	100.00%
Michelle Rick	59,831	97.40%
Total write-in	1,595	2.60%
Total:	61,426	100%
Judge of Circuit Court 10th Circuit Incumbent Position		
Precincts fully reported:	85 of 85	100.00%
Ballots: Manvel Trice III	104,013 60,969	97.42%
Total write-in	1,613	2.58%
Total:	62,582	100%
Judge of Saginaw County Probate Court		
Precincts fully reported:	85 of 85	100.00%
Ballots:	104,013	100.00%
Barbara L. Meter	61,572	97.76%
Total write-in	1,412	2.24%
Total:	62,984	100%
Judge of District Court 70th District 2nd Division		
Precincts fully reported:	55 of 55	100.00%
Ballots: Elian E.H. Fichtner	72,195 31,595	45.44%
A.T. Frank	37,164	53.45%
Total write-in	770	1.11%
Total:	69,529	100%
Roard of Trustees Member Delta College Ray County	85 of 85	100.00%
	00 01 00	100.00%
Board of Trustees Member Delta College Bay County Precincts fully reported: Ballots:	104,013	52.23%
Precincts fully reported: Ballots: Barbara Handley-Miller	33,151	
Ballots: Barbara Handley-Miller Diane M. Middleton	33,151 29,121	45.88%
Precincts fully reported: Ballots: Barbara Handley-Miller Diane M. Middleton Total write-in	33,151 29,121 1,205	1.90%
Precincts fully reported: Ballots: Barbara Handley-Miller Diane M. Middleton Total write-in	33,151 29,121	
Precincts fully reported: Ballots: Barbara Handley-Miller Diane M. Middleton Total write-in	33,151 29,121 1,205	1.90%
Precincts fully reported: Ballots: Barbara Handley-Miller Diane M. Middleton Total write-in Total: Board of Trustees Member Delta College Midland County Precincts fully reported:	33,151 29,121 1,205 63,477	1.90%
Precincts fully reported: Ballots: Barbara Handley-Miller Diane M. Middleton Total write-in Total: Board of Trustees Member Delta College Midland County Precincts fully reported: Ballots:	33,151 29,121 1,205 63,477 85 of 85 104,013	1.90% 100%
Precincts fully reported: Ballots: Barbara Handley-Miller Diane M. Middleton Total write-in Total: Board of Trustees Member Delta College Midland County Precincts fully reported:	33,151 29,121 1,205 63,477	1.90% 100%







Penelins billy reported:	otal:	61,817	100%
Balance 10,417	Board of Trustees Member Delta College Saginaw County		
Marcial Laurieneschiedus			100.00%
Contra Josefs 27,48 42,19 100.00 100.00 100.00 100.00 100.00 100.00 100.00 100.00 100.00 100.00 100.00 100.00 100.00 100.00 100.00 100.00 100.00 100.00 100.00 100.00 100.00 100.00 100.00 100.00 100.00 100.00 100.00 100.00 100.00 100.00 100.00 100.00 100.00 100.00 100.00 100.00 100.00 100.00 100.00 100.00 100.00 100.00 100.00 100.00 100.00 100.00 100.00 100.00 100.00 100.00 100.00 100.00 100.00 100.00 100.00 100.00 100.00 100.00 100.00 100.00 100.00 100.00 100.00 100.00 100.00 100.00 100.00 100.00 100.00 100.00 100.00 100.00 100.00 100.00 100.00 100.00 100.00 100.00 100.00 100.00 100.00 10			F6 00%
Manual member of solate 3,124 (19.25) 6,154 (19.25) 100 (19.25) 100 (19.25) 100 (19.25) 100 (19.25) 100 (19.25) 100 (19.25) 100 (19.25) 100 (19.25) 100 (19.25) 100 (19.25) 100 (19.25) 100 (19.25) 100 (19.25) 100 (19.25) 100 (19.25) 100 (19.25) 100 (19.25) 100 (19.25) 100 (19.25) 100 (19.25) 100 (19.25) 100 (19.25) 100 (19.25) 100 (19.25) 100 (19.25) 100 (19.25) 100 (19.25) 100 (19.25) 100 (19.25) 100 (19.25) 100 (19.25) 100 (19.25) 100 (19.25) 100 (19.25) 100 (19.25) 100 (19.25) 100 (19.25) 100 (19.25) 100 (19.25) 100 (19.25) 100 (19.25) 100 (19.25) 100 (19.25) 100 (19.25) 100 (19.25) 100 (19.25) 100 (19.25) 100 (19.25) 100 (19.25) 100 (19.25) 100 (19.25) 100 (19.25) 100 (19.25) 100 (19.25) 100 (19.25) 100 (19.25) 100 (19.25) 100 (19.25) 100 (19.25) 100 (19.25) 100 (19.25) 100 (19.25) 100 (19.25) 100 (19.25) 100 (19.25) 100 (19.25) 100 (1			
Presented fully apported 9,000 10,000 10,000 10,000 10,000 10,000 10,000 10,000 10,000 10,000 10,000 10,000 10,000 10,000 10,000 10,000 10,000 10,000 10,000 10,000 10,000 10,000 10,000 10,000 10,000 10,000 10,000 10,000 10,000 10,000 10,000 10,000 10,000 10,000 10,000 10,000 10,000 10,000 10,000 10,000 10,000 10,000 10,000 10,000 10,000 10,000 10,000 10,000 10,000 10,000 10,000 10,000 10,000 10,000 10,000 10,000 10,000 10,000 10,000 10,000 10,000 10,000 10,000 10,000 10,000 10,000 10,000 10,000 10,000 10,000 10,000 10,000 10,000 10,000 10,000 10,000 10,000 10,000 10,000 10,000 10,000 10,000 10,000 10,000 10,000 10,000 10,000 10,000 10,000 10,000 10,000 10,000 10,000 10,000 10,000 10,000 10,000 10,000 10,000 10,000 10,000 10,000 10,000 10,000 10,000 10,000 10,000 10,000 10,000 10,000 10,000 10,000 10,000 10,000 10,000 10,000 10,000 10,000 10,000 10,000 10,000 10,000 10,000 10,000 10,000 10,000 10,000 10,000 10,000 10,000 10,000 10,000 10,000 10,000 10,000 10,000 10,000 10,000 10,000 10,000 10,000 10,000 10,000 10,000 10,000 10,000 10,000 10,000 10,000 10,000 10,000 10,000 10,000 10,000 10,000 10,000 10,000 10,000 10,000 10,000 10,000 10,000 10,000 10,000 10,000 10,000 10,000 10,000 10,000 10,000 10,000 10,000 10,000 10,000 10,000 10,000 10,000 10,000 10,000 10,000 10,000 10,000 10,000 10,000 10,000 10,000 10,000 10,000 10,000 10,000 10,000 10,000 10,000 10,000 10,000 10,000 10,000 10,000 10,000 10,000 10,000 10,000 10,000 10,000 10,000 10,000 10,000 10,000 10,000 10,000 10,000 10,000 10,000 10,000 10,000 10,000 10,000 10,000 10,000 10,000 10,000 10,000 10,000 10,000 10			
Penelins Infly regarded			
Penetral fully reported: 2 of 2 100 00 100 100 100 100 100 100 100 10			
Belots			
May An Adenman 2,211 9,8,55. 100.00 100.00 100.00 100.00 100.00 100.00 100.00 100.00 100.00 100.00 100.00 100.00 100.00 100.00 100.00 100.00 100.00 100.00 100.00 100.00 100.00 100.00 100.00 100.00 100.00 100.00 100.00 100.00 100.00 100.00 100.00 100.00 100.00 100.00 100.00 100.00 100.00 100.00 100.00 100.00 100.00 100.00 100.00 100.00 100.00 100.00 100.00 100.00 100.00 100.00 100.00 100.00 100.00 100.00 100.00 100.00 100.00 100.00 100.00 100.00 100.00 100.00 100.00 100.00 100.00 100.00 100.00 100.00 100.00 100.00 100.00 100.00 100.00 100.00 100.00 100.00 100.00 100.00 100.00 100.00 100.00 <th< td=""><td></td><td></td><td>100.00%</td></th<>			100.00%
Total university 272 3.15% colors State of Parameters (Marganetics) 2.00 (Marganetics) 2.00 (Marganetics) 2.01 (Marganetics) 2.01 (Marganetics) 3.00 (Marganetics)			96.85%
Pressor fully reported:	·		
Peelint Ally reported: 7,12 10,000 10,000 10,000 10,000 10,000 10,000 10,000 10,000 10,000 10,000 10,000 10,000 10,000 10,000 10,000 10,000 10,000 10,000 10,000 10,000 10,000 10,000 10,000 10,000 10,000 10,000 10,000 10,000 10,000 10,000 10,000 10,000 10,000 10,000 10,000 10,000 10,000 10,000 10,000 10,000 10,000 10,000 10,000 10,000 10,000 10,000 10,000 10,000 10,000 10,000 10,000 10,000 10,000 10,000 10,000 10,000 10,000 10,000 10,000 10,000 10,000 10,000 10,000 10,000 10,000 10,000 10,000 10,000 10,000 10,000 10,000 10,000 10,000 10,000 10,000 10,000 10,000 10,000 10,000 10,000 10,000 10,000 10,000 10,000 10,000 10,000 10,000 10,000 10,000 10,000 10,000 10,000 10,000 10,000 10,000 10,000 10,000 10,000 10,000 10,000 10,000 10,000 10,000 10,000 10,000 10,000 10,000 10,000 10,000 10,000 10,000 10,000 10,000 10,000 10,000 10,000 10,000 10,000 10,000 10,000 10,000 10,000 10,000 10,000 10,000 10,000 10,000 10,000 10,000 10,000 10,000 10,000 10,000 10,000 10,000 10,000 10,000 10,000 10,000 10,000 10,000 10,000 10,000 10,000 10,000 10,000 10,000 10,000 10,000 10,000 10,000 10,000 10,000 10,000 10,000 10,000 10,000 10,000 10,000 10,000 10,000 10,000 10,000 10,000 10,000 10,000 10,000 10,000 10,000 10,000 10,000 10,000 10,000 10,000 10,000 10,000 10,000 10,000 10,000 10,000 10,000 10,000 10,000 10,000 10,000 10,000 10,000 10,000 10,000 10,000 10,000 10,000 10,000 10,000 10,000 10,000 10,000 10,000 10,000 10,000 10,000 10,000 10,000 10,000 10,000 10,000 10,000 10,000 10,000 10,000 10,000 10,000 10,000 10,000 10,000 10,000 10,000 10,000 10,000 10,000 10,000 10,000 10,000 10,00	otal:	2,283	100%
Pecints fully reported: 1,010 1,000 1,000 1,000 1,000 1,000 1,000 1,000 1,000 1,000 1,000 1,000 1,000 1,000 1,000 1,000 1,000 1,000 1,000 1,000 1,000 1,000 1,000 1,000 1,000 1,000 1,000 1,000 1,000 1,000 1,000 1,000 1,000 1,000 1,000 1,000 1,000 1,000 1,000 1,000 1,000 1,000 1,000 1,000 1,000 1,000 1,000 1,000 1,000 1,000 1,000 1,000 1,000 1,000 1,000 1,000 1,000 1,000 1,000 1,000 1,000 1,000 1,000 1,000 1,000 1,000 1,000 1,000 1,000 1,000 1,000 1,000 1,000 1,000 1,000 1,000 1,000 1,000 1,000 1,000 1,000 1,000 1,000 1,000 1,000 1,000 1,000 1,000 1,000 1,000 1,000 1,000 1,000 1,000 1,000 1,000 1,000 1,000 1,000 1,000 1,000 1,000 1,000 1,000 1,000 1,000 1,000 1,000 1,000 1,000 1,000 1,000 1,000 1,000 1,000 1,000 1,000 1,000 1,000 1,000 1,000 1,000 1,000 1,000 1,000 1,000 1,000 1,000 1,000 1,000 1,000 1,000 1,000 1,000 1,000 1,000 1,000 1,000 1,000 1,000 1,000 1,000 1,000 1,000 1,000 1,000 1,000 1,000 1,000 1,000 1,000 1,000 1,000 1,000 1,000 1,000 1,000 1,000 1,000 1,000 1,000 1,000 1,000 1,000 1,000 1,000 1,000 1,000 1,000 1,000 1,000 1,000 1,000 1,000 1,000 1,000 1,000 1,000 1,000 1,000 1,000 1,000 1,000 1,000 1,000 1,000 1,000 1,000 1,000 1,000 1,000 1,000 1,000 1,000 1,000 1,000 1,000 1,000 1,000 1,000 1,000 1,000 1,000 1,000 1,000 1,000 1,000 1,000 1,000 1,000 1,000 1,000 1,000 1,000 1,000 1,000 1,000 1,000 1,000 1,000 1,000 1,000 1,000 1,000 1,000 1,000 1,000 1,000 1,000 1,000 1,000 1,000 1,000 1,000 1,000 1,000 1,000 1,000 1,000 1,000 1,000 1,000 1,000 1,000 1,000 1,000 1,000 1,000 1,000 1,000 1,000 1,000 1,	City of Frankenmuth Council Member		
Ballots		2 of 2	100.00%
1,878 32.98% 161 32.68% 162 32.48% 161 32.48% 161 32.48% 161 32.48% 161 32.48% 32.48% 32.48% 32.48% 32.48% 32.48% 32.48% 32.48% 32.48% 32.48% 32.48% 32.48% 32.48% 32.48% 32.48% 32.48% 32.48% 32.48% 32.48% 32.48% 32.48% 32.48% 32.48% 32.48% 32.48% 32.48% 32.48% 32.48% 32.48% 32.48% 32.48% 32.48% 32.48% 32.48% 32.48% 32.48% 32.48% 32.48% 32.48% 32.48% 32.48% 32.48% 32.48% 32.48% 32.48% 32.48% 32.48% 32.48% 32.48% 32.48% 32.48% 32.48% 32.48% 32.48% 32.48% 32.48% 32.48% 32.48% 32.48% 32.48% 32.48% 32.48% 32.48% 32.48% 32.48% 32.48% 32.48% 32.48% 32.48% 32.48% 32.48% 32.48% 32.48% 32.48% 32.48% 32.48% 32.48% 32.48% 32.48% 32.48% 32.48% 32.48% 32.48% 32.48% 32.48% 32.48% 32.48% 32.48% 32.48% 32.48% 32.48% 32.48% 32.48% 32.48% 32.48% 32.48% 32.48% 32.48% 32.48% 32.48% 32.48% 32.48% 32.48% 32.48% 32.48% 32.48% 32.48% 32.48% 32.48% 32.48% 32.48% 32.48% 32.48% 32.48% 32.48% 32.48% 32.48% 32.48% 32.48% 32.48% 32.48% 32.48% 32.48% 32.48% 32.48% 32.48% 32.48% 32.48% 32.48% 32.48% 32.48% 32.48% 32.48% 32.48% 32.48% 32.48% 32.48% 32.48% 32.48% 32.48% 32.48% 32.48% 32.48% 32.48% 32.48% 32.48% 32.48% 32.48% 32.48% 32.48% 32.48% 32.48% 32.48% 32.48% 32.48% 32.48% 32.48% 32.48% 32.48% 32.48% 32.48% 32.48% 32.48% 32.48% 32.48% 32.48% 32.48% 32.48% 32.48% 32.48% 32.48% 32.48% 32.48% 32.48% 32.48% 32.48% 32.48% 32.48% 32.48% 32.48% 32.48% 32.48% 32.48% 32.48% 32.48% 32.48% 32.48% 32.48% 32.48% 32.48% 32.48% 32.48% 32.48% 32.48% 32.48% 32.48% 32.48% 32.48% 32.48% 32.48% 32.48% 32.48% 32.48% 32.48% 32.48% 32.48% 32.48% 32.48% 32.48% 32.48% 32.48% 32.48% 32.48% 32.48% 32.48% 32.48% 32		3,365	
Carl Schomew 1,56 3.24.0% Total wife-in 1,9 0.33% City of Saginaw Council Member 100.00% Presints fully reported: 16.01 100.00% Electrical Statistics 16.71 100.00% Malcopin Cleary Jr. 3,104 5.75% Malcopin Cleary Jr. 3,104 5.75% Nate Collision 3,90 7.50% Correg Copielard 4,70 3.00 Michael F. Brose 5,90 11.10% Jamie Forbes 6,33 11.95% Crew Doub Merrill 2,90 7.30% Region Williams 2,90 7.50% Region Williams 2,90 7.50% Region Williams 2,90 7.50% Total write-in 9,0 3.00% Total write-in 9,0 3.00% Region Williams 2,0 3.00% Region Williams 3,0 3.00% Total write-in 9,0 3.00% Region Signal 3,0 3.00% <			
Total write-in total programme (asserting to the programme) (asserting to the programme (as			
Pesinta fully reported: 16 16 16 17 10 00 06 10 00 06 10 00 06 10 00 06 10 00 06 10 00 06 10 00 06 10 00 06 10 00 06 10 00 06 10 00 06 10 00 06 10 00 06 10 00 06 10 00 06 10 00 06 10 00 06 10 00 06 10 00 06 10 00 06 10 00 06 10 00 06 10 00 06 10 00 06 10 00 06 10 00 06 10 00 06 10 00 06 10 00 06 10 00 06 10 00 06 10 00 06 10 00 06 10 00 06 10 00 06 10 00 06 10 00 06 10 00 06 10 00 06 10 00 06 10 00 06 10 00 06 10 00 06 10 00 06 10 00 06 10 00 06 10 00 06 10 00 06 10 00 06 10 00 06 10 00 06 10 00 06 10 00 06 10 00 06 10 00 06 10 00 06 10 00 06 10 00 06 10 00 06 10 00 06 10 00 06 10 00 06 10 00 06 10 00 06 10 00 06 10 00 06 10 00 06 10 00 06 10 00 06 10 00 06 10 00 06 10 00 06 10 00 06 10 00 06 10 00 06 10 00 06 10 00 06 10 00 06 10 00 06 10 00 06 10 00 06 10 00 06 10 00 06 10 00 06 10 00 06 10 00 06 10 00 06 10 00 06 10 00 06 10 00 06 10 00 06 10 00 06 10 00 06 10 00 06 10 00 06 10 00 06 10 00 06 10 00 06 10 00 06 10 00 06 10 00 06 10 00 06 10 00 06 10 00 06 10 00 06 10 00 06 10 00 06 10 00 06 10 00 06 10 00 06 10 00 06 10 00 06 10 00 06 10 00 06 10 00 06 10 00 06 10 00 06 10 00 06 10 00 06 10 00 06 10 00 06 10 00 06 10 00 06 10 00 06 10 00 06 10 00 06 10 00 06 10 00 06 10 00 06 10 00 06 10 00 06 10 00 06 10 00 06 10 00 06 10 00 06 10 00 06 10 00 06 10 00 06 10 00 06 10 00 06 10 00 06 10 00 06 10 00 06 10 00 06 10 00 06 10 00 06 10 00 06 10 00 06 10 00 06 10 00 06 10 00 06 10 00 06 10 00 06 10 00 06 10 00 06 10 00 06 10 00 06 10 00 06 10 00 06 10 00 06 10 00 06 10 00 06 10 00 06 10 00 06 10 00 06 10 00 06 10 00 06 10 00 06 10 00 06 10 00 06 10 00 06 10 00 06 10 00 06 10 00 06 10 00 06 10 00 06 10 00 06 10 00 06 10 00 06 10 00 06 10 00 06 10 00 06		•	
Presenter fully reported:			
Pesintof fully reported:	otal:	5,694	100%
Ballots 18,711 Amc E. Benesch 6,007 11,208 Malcoin Cleare Jr. 3,148 5,928 Nate Collison 3,990 7,50% Coor Jg Copeland 4,980 9,30% Micheel F. Flores 5,908 11,10% Jame Forbes 6,938 11,90% Montique Larrar Shiris 6,938 11,90% Jame Forbes 3,156 5,938 Jame Forbes 3,156 5,938 Jame Forbes 3,156 5,938 Jame Forbes 3,909 7,50% Labri, Miller 3,909 7,50% Labri, Miller 695 1,31% Catal Williams 3,909 7,50% Ballots 3,90 8,50% Ballots 3,90 8,50% Total wirte-in 1,01	City of Saginaw Council Member		
Amic Bosesch Maclomi Civer Jr. 13.148 5.5928 Maclo Collison 13.990 7.508 Ceorge Copeland 14.980 9.508 Michael R. Rores 15.908 11.108 17.908 11.108 17.908 11.108 17.908 11.108 17.908 11.108 17.908 11.108 17.908 11.108 17.908 11.108 17.908 11.108 17.908 11.108 17.908 11.108 17.908 11.108 17.908 11.108 17.908 11.108 17.908 11.108 17.908 11.108 17.908 11.108 17.908 11.108 17.908 11.108 17.908 11.108 17.908 11.108 17.908 11.108 17.908 11.108 17.908 11.108 17.908 11.108 17.908 11.108 17.908 11.108 17.908 11.108 17.908 11.108 17.908 11.108 17.908 11.108 17.908 11.108 17.908 11.108 17.908 11.108 17.908 11.108 17.908 11.108 17.908 11.108 17.908 11.108 17.908 11.108 17.908 11.108 17.908 11.108 17.908 11.108 17.908 11.108 17.908 11.108 17.908 11.108 17.908 11.108 17.908 11.108 17.908 11.108 17.908 11.108 17.908 11.108 17.908 11.108 17.908 11.108 17.908 11.108 17.908 11.108 17.908 11.108 17.908 11.108 17.908 11.108 17.908 11.108 17.908 11.108 17.908 11.108 17.908 11.108 17.908 11.108 17.908 11.108 17.908 11.108 17.908 11.108 17.908 11.108 17.908 11.108 17.908 11.108 17.908 11.108 17.908 11.108 17.908 11.108 17.908 11.108 17.908 11.108 17.908 11.108 17.908 11.108 17.908 11.108 17.908 11.108 17.908 11.108 17.908 11.108 17.908 11.108 17.908 11.108 17.908 11.108 17.908 11.108 17.908 11.108 17.908 11.108 17.908 11.108 17.908 11.108 17.908 11.108 17.908 11.108 17.908 11.108 17.908 11.108 17.908 11.108 17.908 11.108 17.908 11.108 17.908 11.108 17.908 11.108 17.908 11.108 17.908 11.108 17.908 11.108 17.908 11.108 17.908 11.108 17.908 11.108 17.908 11.108 17.908 11.108 17.908 11.108 17.908 11.108 17.908 11.108 17.908 11.108 17.908 11.108 17.908 11.108 17.908 11.108 17.908 11.108 17.908 11.108 17.908 11.108 17.908 11.108 17.908 11.108 17.908 11.108 17.908 11.108 17.908 11.108 17.908 11.108 17.908 11.108 17.908 11.108 17.908 11.108 17.908 11.108 17.908 11.108 17.908 11.108 17.908 11.108 17.908 11.108 17.908 11.108 17.908 11.108 17.908 11.108 17.908 11.108 17.908 11.108 17.908 11.108 17.908 11.108 17.908 11.108 17.908 11.108 17.908 11			100.00%
Malcon Clever Jr. 3,148 5,25% Nate Collison 3,99 7,50% Coorge Copeland 4,980 9,30% Michael R. Flores 5,088 11,10% Jamie Forbes 4,781 8,99% Monique Lamar-Silvia 6,343 11,91% Cirve Don Merrill 2,919 5,49% John J. Milne 3,952 7,50% John J. Milne 3,992 7,50% Tayl Cli Richmond 3,992 7,50% Tayl Richmond 6,95 1,31% Total Writein 6,95 1,31% Obab 1,01 100.00% Cry Cy Zilwaukee Council Member Precinats fully reported: 1,01 100.00% Bolots 397 28,73% Wilcheal J. Lipón 485 5,89% Total writein 1,01 100.00% Brown Seria 1,01 100.00% Ballots 2,00 35 3,17% Total writein 3,00 3,00 <			44.55
Nate Octolision			
Goog Copeland 4,980 9.30% Michicale R. Flores 5,98 11.10% Jamie Porbes 4,781 8.99% Monique Lamar-Silvia 6,34 11.91% Cirve Don Merrill 2,919 5.49% John J. Miline 3,992 7.50% Tayvell Richmond 2,93 13.71% Tayde Richmond 695 1.31% Tayde Richmond 695 1.31% Otal: 53,203 100% City Cziliwaukee Council Member Frecincts fully reported: 1 of 1 100.00% Bulotis 90 90 Eugene C. Jolin 48 35.09% Buyler C. Julia 48 35.09% Bulotis 39 10.00% Eugene C. Julia 48 36.09% Eugene C. Julia 48 35.09% Eugene C. Julia 48 36.09% Fullage of Birch Run Council Member 1 of 1 10.00% Freinte fully reported: 1 of 1 10.00%			
Michael R Flores 5,908 11.10% Jamile Forbes 4,781 8.99% Monique Lamar-Silvia 6,334 11.19% Circum Don Merrill 2,910 5.49% John J Mille 3,156 5.93% Roysel Richmord 3,136 5.93% Roysel Williams 7,293 13.71% Total write-in 53,203 100% Silve of Zilwaukee Council Member 1 of 1 10.00% Precincts fully reported: 1 of 1 10.00% Bislotts 45 5.50% Eugene C. Jolin 45 5.50% Bislotts 47 5.24% Eugene C. Julia 45 5.50% Bislotts 1,38 5.50% Total write-in 1,38 5.50% Michael J. Luplow 47 5.24% Total write-in 1,10 10.00% Bislotts 31 10.00% Bislotts 41 10.00% Bislotts 41 10.00%			
Monique Lamar-Silvia 6,334 11,11% Cirven Don Merrill 2,91 5,40% John J. Milne 3,156 5,93% Reguis Williams 7,203 12,71% Total Write-in 605 1,31% total: 35,203 100% City of Zilwaukee Council Member Presincts fully reported: 1 of 1 100,00% Bullots 930 15,00% Buyan Kest 397 22,73% Michael J. Liplow 393 32,22% Vallage of Birch Run Council Member 1 of 1 100,00% Bullots 30% 1,00% Willage of Sirch Run Council Member 1 of 1 100,00% Bullots 30% 32,22% Bullots 350 30,7% Bullots 1 of 1 100,00% Bullots 350 30,7% Total write-in 356 30,7% Tom Whitz 1 of 1 10,00% Bullots 1 of 1 356			
Cirve Don Merrill 2,919 5,49% John J. Mille 3,922 7,50% TayVell Richmord 3,922 7,50% Regigle Williams 7,293 13,17% Total write-in 695 1,31% Otal: 53,203 100% Ciry of Zilwaukee Council Member Precincts fully reported: 1 of 1 1 of 1 Ballots 930 18,20% Eugene C. Johin 937 28,73% Micheel J. Luglow 487 52,24% Total write-in 13 0,94% Total write-in 13 0,94% Total write-in 13 0,94% Total write-in 932 33,22% Ballots 932 33,22% Ballots 932 33,22% Total write-in 1,00 1,00 Total write-in 1,00 1,00 Total write-in 1,00 1,00 Total write-in 1,00 1,00 Total write-in			
Debts Miller Speed Spe	•		
Taylell Richmond 3,992 7,50% 7,50% 13,7% 13,7% 13,7% 13,7% 13,7% 13,7% 13,7% 13,7% 13,7% 13,7% 13,7% 13,7% 13,7% 13,7% 10,00% 10,00% 10,00% 10,00% 10,00% 10,00% 10,00% 10,00% 10,00% 10,00% 10,00% 10,00% 10,00% 10,00% 10,00% 10,00% 10,00% 10,00% 10,00% 10,00% 10,00% 10,00% 10,00% 10,00% 10,00% 10,00% 10,00% 10,00% 10,00% 10,00% 10,00% 10,00% 10,00% 10,00% 10,00% 10,00% 10,00% 10,00% 10,00% 10,00% 10,00% 10,00% 10,00% 10,00% 10,00% 10,00% 10,00% 10,00% 10,00% 10,00% 10,00% 10,00% 10,00% 10,00% 10,00% 10,00% 10,00% 10,00% 10,00% 10,00% 10,00% 10,00% 10,00% 10,00% 10,00% 10,00% 10,00%			
Regale Williams 1,293 13.71% fotal write-in 695 1.31% fotal: 53,203 100% City of Zilwaukee Council Member Precincts fully reported: 1 of			
Total winte-in total: 695 1.31% total: Interest fully reported: 32,203 100% Ballots: 10 of 1 10 00% Eugene C, Jolin 485 55,09% Byryan Kesti 487 25,24% Michoed J, Luplow 487 25,24% Total winte-in 13 0.94% volat: 13 0.94% Village of Birch Run Council Member 15 0.94% Precincts fully reported: 1 of 1 100.00% Ballots: 392 33.24% Mariame Nelson 392 33.24% Stalke A, Stafford 395 30.17% Total write-in 20 34.5% Total write-in 22 1.86% Total write-in 21 of 1 1.00% Ballots: 1.00 1.00 Village of Chesaning President 5 9 Tree (nots fully reported: 1 of 1 1.00% Ballots: 1.00 4.55% Otal wint-in-in 2.00	•		
Precincts fully reported:		•	
Precincts fully reported: 1 of 1 on 0.00% Ballots: 1 00.00% Ballots: 1 00.00% Ballots: 1 00.00% Ballots: 1 00.00% Ballots: 3 0.00% Ballots: 3 0.00% Ballots: 3 0.00% Ballots: 1 00.00% Ballots: 3 0.00% Ballots:	otal:	53,203	100%
Precincts fully reported: 1 of 1 100.00% Ballots: 190 1 100.00% Ballots: 190 1 100.00% Ballots: 190 1 100.00% Ballots: 35.09% Bysan kest: 35.09% Bysan kest: 397 28.73% Michael J. Luplow 487 35.24% Bysan kest: 197 28.73% Bysan kest: 197 28.73% Bysan kest: 100 4 487 35.24% Bysan Bysa	City of Zilwaukee Council Member		
Eugene C. Jolin 485 35.00% Bryan Kesti 397 28.73% Michael J. Luplow 13 0.94% Total write-in 13 0.94% Jotal: 1,382 100% //illage of Birch Run Council Member Precincts fully reported: 1 of 1 1 0.00% Ballots: 834 100% Marianne Nelson 392 33.22% Blaike A Stafford 356 30.17% Total write-in 22 1.86% Total write-in 1,00% 100% Village of Chesaning President 1,00 100% Precincts fully reported: 1,00 1,00 Ballots: 1,00 1,00% Trent Vondrasek 462 45.55% Total write-in 9 0.83% Otal: 1,01 100% Willage of Chesaning Clerk 1,01 100% Village of Chesaning Clerk 1,00 1,00 Precincts fully reported: 1,01 100%		1 of 1	100.00%
Bryan Kest I 397 28.73% Michael J. Luplow 487 35.24% fotal write-in 1382 100% I/illage of Birch Run Council Member Precincts fully reported: 1 of 1 1 0.00% Ballots: 834 1 100 00% Ballots: 834 33.22% Mariane Nelson 392 33.22% Islaike A Stafford 356 30.17% Tom White 410 34.75% Total write-in 22 1.65% Total write-in 1 0.01 100% Matthey Hoover 541 53.46% Trent Vondrasek 462 45.55% Total write-in 9 0.89% otal: 1,012 100% I/illage of Chesaning Clerk Precincts fully reported: 1 of 1 1 0.00% Total write-in 9 0.89% otal: 1 of 1 1 0.00% Julii Qordrasek 1 of 1 1 0.00% Julii Qordrasek			
Michael J. Luplow 487 35.24% Total write-in 13 9.54% obal: 1,382 100% / illage of Birch Run Council Member Precincts fully reported: 1 of 1 100.00% Ballots: 834 35.6 Ballots: 356 30.17% Tom White 356 30.17% Tom White 410 34.75% Total write-in 22 1.86% obal: 1,180 100% / illage of Chesaning President Precincts fully reported: 1 of 1 100.00% Ballots: 1,200 100% Matthew Hoover 541 53.46% Trent Vondrasek 501 53.46% Total write-in 9 9.89% obal: 1,012 100% / illage of Chesaning Clerk Precincts fully reported: 1 of 1 100.00% Ballot: 1,012 100% Jallil Yondrasek 80 <td>3</td> <td></td> <td></td>	3		
Total write-in otal lass of talk write-in otal write-			
Tillage of Birch Run Council Member Precincts fully reported: 1 of			
Precincts fully reported: 1 of 1 100.00% Ballots: 834 Marianne Nelson 392 33.22% Baliske A Stafford 356 30.17% Tom White 410 34.75% Total write-in 22 1.86% fotal: 1,180 100% //illage of Chesaning President //illage of Chesaning President Precincts fully reported: 1 of 1 100.00% Ballots: 1,200 Matthew Hoover 541 53.46% Total write-in 9 0.89% fotal: 1,012 100% //illage of Chesaning Clerk //illa			
Precincts fully reported: 1 of 1 100.00% Ballots: 834 Marianne Nelson 392 33.22% Baliske A Stafford 356 30.17% Tom White 410 34.75% Total write-in 22 1.86% fotal: 1,180 100% //illage of Chesaning President //illage of Chesaning President Precincts fully reported: 1 of 1 100.00% Ballots: 1,200 Matthew Hoover 541 53.46% Total write-in 9 0.89% fotal: 1,012 100% //illage of Chesaning Clerk //illa	fillows of Birch Dun Ooursil Morehou		
Ballots: 834 Marianne Nelson 392 33.22% Baliake A. Stafford 356 30.17% Tom White 410 34.75% Total write-in 22 1.86% otal: 1,180 100% Village of Chesaning President Precincts fully reported: 1 of 1 100.00% Ballots: 1,200 Matthew Hoover 541 53.46% Trent Vondrasek 462 45.65% Total write-in 9 0.89% otal: 1,012 100% Village of Chesaning Clerk Village of Chesaning Clerk Jill Vondrasek 1 of 1 100.00% Jill Vondrasek 801 98.89% Total write-in 9 1.11%		1 of 1	100.00%
Blaike A. Stafford 356 30.17% Tom White 410 34.75% 10tal write-in 22 1.86% 1.86% 1.86% 1.86% 1.86% 1.86% 1.86% 1.86% 1.86% 1.86% 1.86% 1.86% 1.86% 1.86% 1.86% 1.86% 1.86% 1.86% 1.86% 1.86% 1.86% 1.86% 1.86% 1.86% 1.86% 1.86% 1.86% 1.86% 1.86% 1.86% 1.86% 1.86% 1.86% 1.86% 1.86% 1.86% 1.86% 1.86% 1.86% 1.86% 1.86% 1.86% 1.86% 1.86% 1.86% 1.86% 1.86% 1.86% 1.86% 1.86% 1.86% 1.86% 1.86% 1.86% 1.86% 1.86% 1.86% 1.86% 1.86% 1.86% 1.86% 1.86% 1.86% 1.86% 1.86% 1.86% 1.86% 1.86% 1.86% 1.86% 1.86% 1.86% 1.86% 1.86% 1.86% 1.86% 1.86% 1.86% 1.86% 1.86% 1.86% 1.86% 1.86% 1.86% 1.86% 1.86% 1.86% 1.86% 1.86% 1.86% 1.86% 1.86% 1.86% 1.86% 1.86% 1.86% 1.86% 1.86% 1.86% 1.86% 1.86% 1.86% 1.86% 1.86% 1.86% 1.86% 1.86% 1.86% 1.86% 1.86% 1.86% 1.86% 1.86% 1.86% 1.86% 1.86% 1.86% 1.86% 1.86% 1.86% 1.86% 1.86% 1.86% 1.86% 1.86% 1.86% 1.86% 1.86% 1.86% 1.86% 1.86% 1.86% 1.86% 1.86% 1.86% 1.86% 1.86% 1.86% 1.86% 1.86% 1.86% 1.86% 1.86% 1.86% 1.86% 1.86% 1.86% 1.86% 1.86% 1.86% 1.86% 1.86% 1.86% 1.86% 1.86% 1.86% 1.86% 1.86% 1.86% 1.86% 1.86% 1.86% 1.86% 1.86% 1.86% 1.86% 1.86% 1.86% 1.86% 1.86% 1.86% 1.86% 1.86% 1.86% 1.86% 1.86% 1.86% 1.86% 1.86% 1.86% 1.86% 1.86% 1.86% 1.86% 1.86% 1.86% 1.86% 1.86% 1.86% 1.86% 1.86% 1.86% 1.86% 1.86% 1.86% 1.86% 1.86% 1.86% 1.86% 1.86% 1.86% 1.86% 1.86% 1.86% 1.86% 1.86% 1.86% 1.86% 1.86% 1.86% 1.86% 1.86% 1.86% 1.86% 1.86% 1.86% 1.86% 1.86% 1.86% 1.86% 1.86% 1.86% 1.86% 1.86% 1.86% 1.86% 1.86% 1.86% 1.86% 1.86% 1.86% 1.86% 1.86% 1.86% 1.86% 1.86% 1.86% 1.86% 1.86% 1.86% 1.86% 1.86% 1.86% 1.86% 1.86%			
Tom White 410 34.75% Total write-in 22 1.86% fotal: 1,180 100% //illage of Chesaning President Precincts fully reported: 1 of 1 100.00% Ballots: 1,200 1,200 Matthew Hoover 541 53.46% Trent Vondrasek 462 45.65% Total write-in 9 0.89% fotal: 1,012 100% //illage of Chesaning Clerk			
Total write-in otal: 22 1.86% otal: fotal: 1,180 100% /illage of Chesaning President Precincts fully reported: 1 of 1 100.00% Ballots: 1,200 1,200 Matthew Hoover 541 53.46% Trent Vondrasek 462 45.65% Total write-in 9 0.89% fotal: 1,012 100% /illage of Chesaning Clerk Precincts fully reported: 1 of 1 100.00% Ballots: 1,200 Jill Vondrasek 801 98.89% Total write-in 9 1.11%			
Precincts fully reported: 1 of 1 100.00% Ballots: 1,200 Matthew Hoover 541 53.46% Trent Vondrasek 462 45.65% Total write-in 9 0.89% fotal: 1,012 100% /illage of Chesaning Clerk Precincts fully reported: 1 of 1 100.00% Ballots: 1,200 Jill Vondrasek 801 98.89% Total write-in 9 1.11%			
Precincts fully reported: 1 of 1 100.00% Ballots: 1,200 Matthew Hoover 541 53.46% Trent Vondrasek 462 45.65% Total write-in 9 0.89% fotal: 1,012 100% Village of Chesaning Clerk Precincts fully reported: 1 of 1 100.00% Ballots: 1,200 Jill Vondrasek 801 98.89% Total write-in 9 1.11%			
Precincts fully reported: 1 of 1 100.00% Ballots: 1,200 Matthew Hoover 541 53.46% Trent Vondrasek 462 45.65% Total write-in 9 0.89% fotal: 1,012 100% Village of Chesaning Clerk Precincts fully reported: 1 of 1 100.00% Ballots: 1,200 Jill Vondrasek 801 98.89% Total write-in 9 1.11%	/illago of Chacaning Procident		
Dallots: 1,200 Matthew Hoover 541 53.46% 7541 53.46% 7541 753.46% 7541 753.46% 7541 7541 7541 7541 7541 7541 7541 7541 7541 7541 7541 7541 7541 7541 7541 7541 7541 7541 7541 7541 7541 7541 7541 7541 7541 7541 7541 7541 7541 7541 7541 7541 7541 7541 7541 7541 7541 7541 7541 7541 7541 7541 7541 7541 7541 7541 7541 7541 7541 7541 7541 7541 7541 7541 7541 7541 7541 7541 7541 7541 7541 7541 7541 7541 7541 7541 7541 7541 7541 7541 7541 7541 7541 7541 7541 7541 7541 7541 7541 7541 7541 7541 7541 7541 7541 7541 7541 7541 7541 7541 7541 7541 7541 7541 7541 7541 7541 7541 7541 7541 7541 7541 7541 7541 7541 7541 7541 7541 7541 7541 7541 7541 7541 7541 7541 7541 7541 7541 7541 7541 7541 7541 7541 7541 7541 7541 7541 7541 7541 7541 7541 7541 7541 7541 7541 7541 7541 7541 7541 7541 7541 7541 7541 7541 7541 7541 7541 7541 7541 7541 7541 7541 7541 7541 7541 7541 7541 7541 7541 7541 7541 7541 7541 7541 7541 7541 7541 7541 7541 7541 7541 7541 7541 7541 7541 7541 7541 7541 7541 7541 7541 7541 7541 7541 7541 7541 7541 7541 7541 7541 7541 7541 7541 7541 7541 7541 7541 7541 7541 7541 7541 7541 7541 7541 7541 7541 7541 7541 7541 7541 7541 7541 7541 7541 7541 7541 7541 7541 7541 7541 7541 7541 7541 7541 7541 7541 7541 7541 7541 7541 7541 7541 7541 7541 7541 7541 7541 7541 7541 7541 7541 7541 7541 7541 7541 7541 7541 7541 7541 7541 7541 7541 7541 7541 7541 7541 7541 7541 7541 7541 7541 7541 7541 7541 7541 7541 7541 7541 7541 7541 7541 7541 7541 7541 7541 7541 7541 7541		1 of 1	100.00%
Matthew Hoover 541 53.46% Trent Vondrasek 462 45.65% Total write-in 9 0.89% votal: 1,012 100% Precincts fully reported: 1 of 1 100.00% Ballots: 1,200 Jill Vondrasek 801 98.89% Total write-in 9 1.11%			
Total write-in otal: 9 0.89% otal: /illage of Chesaning Clerk 1,012 100% otal: Precincts fully reported: 1 of 1 100.00% otal: Ballots: 1,200 Jill Vondrasek 801 98.89% otal: Total write-in 9 1.11% otal:			
Fotal: 1,012 100% /illage of Chesaning Clerk Precincts fully reported: 1 of 1 100.00% Ballots: 1,200 Jill Vondrasek 801 98.89% Total write-in 9 1.11%			
/illage of Chesaning Clerk Precincts fully reported: 1 of 1 100.00% Ballots: 1,200 Jill Vondrasek 801 98.89% Total write-in 9 1.11%			
Precincts fully reported: 1 of 1 100.00% Ballots: 1,200 Jill Vondrasek 801 98.89% Total write-in 9 1.11%	otai:	1,012	100%
Ballots: 1,200 Jill Vondrasek 801 98.89% Total write-in 9 1,11%			
Jill Vondrasek 801 98.89% Total write-in 9 1.11%			
Total write-in 9 1.11%	Precincts fully reported:		100.00%
	Precincts fully reported: Ballots:	1,200	
Otto. 919 100%	Ballots: Jill Vondrasek	1,200 801	98.89%
	Precincts fully reported: Ballots: Jill Vondrasek Total write-in	1,200 801 9	98.89% 1.11%








acincts fully reported: lots: ray Kay Hoerner rna L. Millikan tal write-in : age of Chesaning Trustee acincts fully reported: lots: awn C. Bueche nberley Hewitt kel Navarre ne A. Parker ith Wenzel tal write-in :	1 of 1 1,200 765 211 10 986	100.00% 77.59% 21.40% 1.01% 100%
age of Chesaning Trustee ceincts fully reported: llots: awn C. Bueche hebrely Hewitt kel Navarre he A. Parker ith Wenzel tal write-in	211 10 986 1 of 1 1,200 490 511 415	21.40% 1.01% 100%
tal write-in : age of Chesaning Trustee ecincts fully reported: llots: awn C. Bueche nberley Hewitt kel Navarre ne A. Parker tth Wenzel tal write-in	10 986 1 of 1 1,200 490 511 415	1.01% 100%
eincts fully reported: llots: awn C. Bueche nberley Hewitt kel Navarre ne A. Parker th Wenzel tal write-in	986 1 of 1 1,200 490 511 415	100%
age of Chesaning Trustee ecincts fully reported: llots: awn C. Bueche nberley Hewitt kel Navarre ne A. Parker th Wenzel tal write-in	1 of 1 1,200 490 511 415	100.00%
ecincts fully reported: llots: awn C. Bueche nberley Hewitt kel Navarre ne A. Parker ith Wenzel tal write-in	1,200 490 511 415	
ecincts fully reported: llots: awn C. Bueche nberley Hewitt kel Navarre ne A. Parker ith Wenzel tal write-in	1,200 490 511 415	
llots: awn C. Bueche nberley Hewitt kel Navarre ne A. Parker ith Wenzel tal write-in	490 511 415	
nberley Hewitt kel Navarre ne A. Parker th Wenzel tal write-in	511 415	
kel Navarre ne A. Parker th Wenzel tal write-in	415	21.55%
ne A. Parker Ith Wenzel tal write-in		22.47%
ith Wenzel tal write-in	362	18.25% 15.92%
	482	21.20%
:	14	0.62%
	2,274	100%
age of Merrill President		
ecincts fully reported:	1 of 1	100.00%
lots:	386	
ry J. Siler	265	95.67%
tal write-in	12	4.33%
:	277	100%
age of Merrill Clerk		
ecincts fully reported:	1 of 1	100.00%
lots:	386	
nice M. Wazny tal write-in	267	95.36% 4.64%
	13	
:	280	100%
age of Merrill Treasurer		
ecincts fully reported: llots:	1 of 1 386	100.00%
nory I. Church	268	96.75%
tal write-in	9	3.25%
:	277	100%
age of Merrill Trustee		
ecincts fully reported:	1 of 1	100.00%
lots:	386	
nghan Clark ather L. Kittle	227 105	31.79% 14.71%
lynn E. Wenzel	209	29.27%
bin Yuchasz	164	22.97%
tal write-in	9	1.26%
:	714	100%
age of Merill Trustee Partial Term		
ecincts fully reported:	1 of 1	100.00%
llots:	386	
nna Sinclair tal write-in	241 5	97.97% 2.03 %
	246	100%
:	240	100%
age of Oakley President		
ecincts fully reported:	1 of 1	100.00%
llots: chard Fish	146 100	92.59%
nard fish tal write-in	8	92.59% 7.41%
: :	108	100%
(0.11 T.)		
age of Oakley Trustee	1 of 1	100.00%
lots:	146	. 55.55%
therine Kelly	83	34.87%
•	65	27.31%
nnifer Scheuneman	87	36.55%
nnifer Scheuneman rman Wolfe		1.26%
nnifer Scheuneman rman Wolfe tal write-in	3 238	100%
nnifer Scheuneman rman Wolfe tal write-in :		100%
nnifer Scheuneman rman Wolfe tal write-in : age of Reese President	238	
nnifer Scheuneman rman Wolfe tal write-in : age of Reese President ecincts fully reported:		100%
nnifer Scheuneman rman Wolfe tal write-in : age of Reese President	238 1 of 1	
nnifer Scheuneman rman Wolfe tal write-in : age of Reese President exincts fully reported: llots:	238 1 of 1 8	100.00%





Total:

/illage of Reese Trustee		
Precincts fully reported:	1 of 1	100.00%
Ballots: Jeff Skias	8 5	50.00%
Brian Weihl	5	50.00%
Total write-in	0	0.00%
Total:	10	100%
/illage of Reese Trustee Partial Term Precincts fully reported:	1 of 1	100.00%
Ballots:	0	100.00%
Total write-in	0	0.00%
Total:	0	0%
Village of St. Charles President		
Precincts fully reported:	3 of 3	100.00%
Ballots:	1,023	
Richard Hoerner	619	97.17%
Total write-in	18 637	2.83% 100%
Fotal:	637	100%
/illage of St. Charles Trustee		
Precincts fully reported:	3 of 3	100.00%
Ballots: Troy Freed	1,023 234	13.30%
Cathy Harris	410	23.30%
Diana Kutz	327	18.58%
Michael Nesbit	429	24.38%
Lois A. Theile	333	18.92%
Total write-in	27	1.53%
Total:	1,760	100%
Ashley Community Schools Board Member		
Precincts fully reported:	2 of 2	100.00%
Ballots:	225	
Anmarie E. Bradley	67	13.90% 21.78%
Kurt J. Densmore Jim Fabus Jr.	105 102	21.78%
Loretta Schneider	62	12.86%
Ashleigh Shaw	68	14.11%
Dawn Wirt	61	12.66%
Total write-in	17	3.53%
Total:	482	100%
Bay City Public Schools Board Member		
Precincts fully reported:	4 of 4	100.00%
Ballots:	166	
Karen M. Dekoski	24	13.11%
Matthew Felan	36	19.67%
Whitley Henry	20	10.93%
Joslyn Jamrog Veronica Papajesk	33 38	18.03% 20.77%
Gary Lee Roof	28	15.30%
Total write-in	4	2.19%
Total:	183	100%
Birch Run Area Schools Board Member		
Precincts fully reported:	5 of 5	100.00%
Ballots:	5,379	
Michell King	1,678	24.04%
Ryan S. Rigda	2,116	30.32%
Michael Sanocki	1,372	19.66%
Tom White Total write-in	1,781 33	25.52% 0.47%
	6,980	100%
Fotal:	0,900	100%
Breckenridge Community Schools Board Member		
Precincts fully reported: Ballots:	1 of 1 4	100.00%
Bridget M. McPherson	3	50.00%
Amanda Staley	3	50.00%
Total write-in	0	0.00%
Total:	6	100%
Breckenridge Community Schools Board Member Partial Term		
Precincts fully reported:	1 of 1	100.00%
r recincte runy reported.	1 10 1	100.00%



Ballots: Alan Sanger Total write-in Total:	4	
Alan Sanger Total write-in Total:		
Total write-in Total:	3	100.00%
	0	0.00%
	3	100%
	_	
Bridgeport-Spaulding Community Schools Board Member		
Precincts fully reported:	8 of 8	100.00%
Ballots:	7,982	100.00%
Dempsey Allen	2,995	19.51%
Tammy Bieszke	2,841	18.50%
Natalie McLaurin-Johnson	3,047	19.84%
Amy Morales	3,769	24.55%
John Rhines	2,431	15.83%
Total write-in	271	1.77%
Fotal:	15,354	100%
Carrollton Public Schools Board Member		
Precincts fully reported:	2 of 2	100.00%
Ballots:	2,933	
William F. Feriend	1,391	33.26%
Jamie Imperial Erica Wood	1,269 1,477	30.34% 35.32%
Total write-in	45	1.08%
Total:	4,182	100%
iotai.	.,	
Chesaning Union Schools Board Member		
Precincts fully reported:	9 of 9	100.00%
Ballots: Damion Frasier	5,990 2,747	46.00%
Julie Keck	3,133	52.46%
Total write-in	92	1.54%
Fotal:	5,972	100%
Clio Area Schools Board Member		
Precincts fully reported:	1 of 1	100.00%
Ballots:	13 2	11.76%
Carrie Ammons Gary Easterly	3	17.65%
Rachel Florence-Spaetzel	3	17.65%
Bob Gaffney	3	17.65%
Robert J. Love	3	17.65%
Carrie Sekelsky	2	11.76%
Total write-in	1	5.88%
Total:	17	100%
Frankenmuth School District Board Member		
Precincts fully reported:	7 of 7	100.00%
Ballots:	6,394	
Michael Grossi	3,767	35.58%
Brandon J. Muller	3,375	31.88%
	3,391	32.03%
Karen Uebler	55	0.52%
Karen Uebler Total write-in		
Total write-in	10,588	100%
	10,588	
Total write-in Fotal:	10,588 7 of 7	
Total write-in Freeland Community School District Board Member Precincts fully reported: Ballots:	7 of 7 7,099	100%
Total write-in Total: Freeland Community School District Board Member Precincts fully reported: Ballots: Dennis J. Argyle	7 of 7 7,099 2,119	100% 100.00% 24.90%
Total write-in Fotal: Freeland Community School District Board Member Precincts fully reported: Ballots: Dennis J. Argyle Timothy R. Cole	7 of 7 7,099 2,119 1,820	100% 100.00% 24.90% 21.39%
Total write-in Total: Freeland Community School District Board Member Precincts fully reported: Ballots: Dennis J. Argyle Timothy R. Cole Matthew J. Fhaner	7 of 7 7,099 2,119 1,820 1,577	100% 100.00% 24.90% 21.39% 18.53%
Total write-in Total: Freeland Community School District Board Member Precincts fully reported: Ballots: Dennis J. Argyle Timothy R. Cole Matthew J. Fhaner Nicole Northrup	7 of 7 7,099 2,119 1,820 1,577 2,933	100% 100.00% 24.90% 21.39% 18.53% 34.47%
Total write-in Total: Freeland Community School District Board Member Precincts fully reported: Ballots: Dennis J. Argyle Timothy R. Cole Matthew J. Fhaner Nicole Northrup Total write-in	7 of 7 7,099 2,119 1,820 1,577	100% 100.00% 24.90% 21.39% 18.53%
Total write-in Total: Freeland Community School District Board Member Precincts fully reported: Ballots: Dennis J. Argyle Timothy R. Cole Matthew J. Fhaner Nicole Northrup Total write-in	7 of 7 7,099 2,119 1,820 1,577 2,933 61	100% 100.00% 24.90% 21.39% 18.53% 34.47% 0.72%
Total write-in Freeland Community School District Board Member Precincts fully reported: Ballots: Dennis J. Argyle Timothy R. Cole Matthew J. Fhaner Nicole Northrup Total write-in Fotal: Hemlock Public Schools Board Member	7 of 7 7,099 2,119 1,820 1,577 2,933 61 8,510	100.00% 24.90% 21.39% 18.53% 34.47% 0.72% 100%
Total write-in Freeland Community School District Board Member Precincts fully reported: Ballots: Dennis J. Argyle Timothy R. Cole Matthew J. Fhaner Nicole Northrup Total write-in	7 of 7 7,099 2,119 1,820 1,577 2,933 61	100% 100.00% 24.90% 21.39% 18.53% 34.47% 0.72%
Total write-in Freeland Community School District Board Member Precincts fully reported: Ballots: Dennis J. Argyle Timothy R. Cole Matthew J. Fhaner Nicole Northrup Total write-in Fotal: Hemlock Public Schools Board Member Precincts fully reported:	7 of 7 7,099 2,119 1,820 1,577 2,933 61 8,510	100.00% 24.90% 21.39% 18.53% 34.47% 0.72% 100%
Total write-in Freeland Community School District Board Member Precincts fully reported: Ballots: Dennis J. Argyle Timothy R. Cole Matthew J. Fhaner Nicole Northrup Total write-in Fotal: Hemlock Public Schools Board Member Precincts fully reported: Ballots: Bryan Conger Jason Fromholz	7 of 7 7,099 2,119 1,820 1,577 2,933 61 8,510	100% 100.00% 24.90% 21.39% 18.53% 34.47% 0.72% 100% 100.00%
Total write-in Freeland Community School District Board Member Precincts fully reported: Ballots: Dennis J. Argyle Timothy R. Cole Matthew J. Fhaner Nicole Northrup Total write-in Fotal: Hemlock Public Schools Board Member Precincts fully reported: Ballots: Bryan Conger Jason Fromholz Kimberly K. Hoeppner	7 of 7 7,099 2,119 1,820 1,577 2,933 61 8,510 6 of 6 5,733 2,001 1,514 2,132	100% 100.00% 24.90% 21.39% 18.53% 34.47% 0.72% 100% 100.00%
Total write-in Freeland Community School District Board Member Precincts fully reported: Ballots: Dennis J. Argyle Timothy R. Cole Matthew J. Fhaner Nicole Northrup Total write-in Fotal: Hemlock Public Schools Board Member Precincts fully reported: Ballots: Bryan Conger Jason Fromholz Kimberly K. Hoeppner Melissa Konop	7 of 7 7,099 2,119 1,820 1,577 2,933 61 8,510	100% 100.00% 24.90% 21.39% 18.53% 34.47% 0.72% 100% 100.00% 22.02% 16.66% 23.46% 17.96%
Total write-in Total: Freeland Community School District Board Member Precincts fully reported: Ballots: Dennis J. Argyle Timothy R. Cole Matthew J. Fhaner Nicole Northrup Total write-in Total: Hemlock Public Schools Board Member Precincts fully reported: Ballots: Bryan Conger Jason Fromholz Kimberly K. Hoeppner Melissa Konop Matthew William Wesener	7 of 7 7,099 2,119 1,820 1,577 2,933 61 8,510	100% 100.00% 24.90% 21.39% 18.53% 34.47% 0.72% 100% 100.00% 22.02% 16.66% 23.46% 17.96% 19.29%
Total write-in Total: Freeland Community School District Board Member Precincts fully reported: Ballots: Dennis J. Argyle Timothy R. Cole Matthew J. Fhaner Nicole Northrup Total write-in Total: Hemlock Public Schools Board Member Precincts fully reported: Ballots: Bryan Conger Jason Fromholz Kimberly K. Hoeppner Melissa Konop Matthew William Wesener Total write-in	7 of 7 7,099 2,119 1,820 1,577 2,933 61 8,510	100% 100.00% 24.90% 21.39% 18.53% 34.47% 0.72% 100% 100.00% 22.02% 16.66% 23.46% 17.96%
Total write-in Total: Freeland Community School District Board Member Precincts fully reported: Ballots: Dennis J. Argyle Timothy R. Cole Matthew J. Fhaner Nicole Northrup Total write-in Total: Hemlock Public Schools Board Member Precincts fully reported: Ballots: Bryan Conger Jason Fromholz Kimberly K. Hoeppner Melissa Konop Matthew William Wesener Total write-in Total write-in	7 of 7 7,099 2,119 1,820 1,577 2,933 61 8,510	100% 100.00% 24.90% 21.39% 18.53% 34.47% 0.72% 100% 100.00% 22.02% 16.66% 23.46% 17.96% 19.29% 0.61%
Total write-in Total: Freeland Community School District Board Member Precincts fully reported: Ballots: Dennis J. Argyle Timothy R. Cole Matthew J. Fhaner Nicole Northrup Total write-in Total: Hemlock Public Schools Board Member Precincts fully reported: Ballots: Bryan Conger Jason Fromholz Kimberly K. Hoeppner Melissa Konop Matthew William Wesener Total write-in Total: Merrill Community Schools Board Member	7 of 7 7,099 2,119 1,820 1,577 2,933 61 8,510 6 of 6 5,733 2,001 1,514 2,132 1,632 1,753 55 9,087	100% 24.90% 21.39% 18.53% 34.47% 0.72% 100% 100.00% 22.02% 16.66% 23.46% 17.96% 19.29% 0.61% 1000%
Total write-in Total: Freeland Community School District Board Member Precincts fully reported: Ballots: Dennis J. Argyle Timothy R. Cole Matthew J. Fhaner Nicole Northrup Total write-in Total: Hemlock Public Schools Board Member Precincts fully reported: Ballots: Bryan Conger Jason Fromholz Kimberly K. Hoeppner Melissa Konop Matthew William Wesener Total write-in Total: Total: Total write-in Total write-in	7 of 7 7,099 2,119 1,820 1,577 2,933 61 8,510	100% 100.00% 24.90% 21.39% 18.53% 34.47% 0.72% 100% 100.00% 22.02% 16.66% 23.46% 17.96% 19.29% 0.61%







Kara Jimenez Total write-in	1,007 71	45.81% 3.23%
Total:	2,198	100%
Montrose Community Schools Board Member		
Precincts fully reported: Ballots:	1 of 1 69	100.00%
Ron Loafman	29	39.19%
Charles J. Wright	32	43.24%
Total write-in	13	17.57%
Total:	74	100%
New Lothrop Area Schools Board Member		
Precincts fully reported:	2 of 2	100.00%
Ballots:	1,418	20.06%
James Eustace Adam Green	623 774	28.06% 34.86%
Joseph M. Henige	807	36.35%
Total write-in	16	0.72%
Total:	2,220	100%
Ovid-Elsi Area Schools Board Member		
Precincts fully reported:	1 of 1	100.00%
Ballots: Dayna L. Bancroft	182 67	47.100
Joshua D. Miller	74	47.18% 52.11%
Total write-in	1	0.70%
Total:	142	100%
Reese Public Schools Board Member		
Precincts fully reported:	2 of 2	100.00%
Ballots:	1,060	. 55.00%
Dawn Kalkman	490	26.63%
Suzanne R. Klein	458 432	24.89% 23.48%
Christopher Shores Sarah Tyson	446	24.24%
Total write-in	14	0.76%
Total:	1,840	100%
Reese Public Schools Board Member Partial Term		
Precincts fully reported:	2 of 2	100.00%
Ballots:	0	
Total write-in	76	100.00%
Total:	76	100%
Saginaw City School District Board Member		
Precincts fully reported:	21 of 21	100.00%
Ballots: Todd Rennea Boone	22,279 3,244	11.41%
Janet H. Nash	10,051	35.36%
Jason E. Thompson	7,157	25.18%
Mattie Thompson Total write-in	7,629	26.84%
	347 28,428	1.22% 100%
Total:	20,420	100%
Saginaw Township Community Schools Board Member		
Precincts fully reported: Ballots:	16 of 16 25,358	100.00%
Jenean Jarabek Coughlin	10,716	28.61%
Tony Duncan	6,995	18.68%
Bradley Eichstaedt	4,777	12.76%
David Jaffe Brian Pennington	8,029 6,523	21.44% 17.42%
Total write-in	411	1.10%
Total:	37,451	100%
St. Charles Community Schools Board Member		
Precincts fully reported:	6 of 6	100.00%
Ballots:	3,799	20.000
Angela R. Girard Childs Stacey Klump	1,437 1,746	29.88% 36.31%
Angela Lewis	1,561	32.46%
Total write-in	65	1.35%
Total:	4,809	100%
Swan Valley School District Board Member		
Precincts fully reported:	6 of 6	100.00%







Jo Ann Iles Schneider Total write-in	3,293 70	97.92% 2.08%
Total:	3,363	100%
River Rapids District Library Board Member		
Precincts fully reported:	2 of 2	100.00%
Ballots: Susan Cannon	2,602 1,240	30.90%
Jeannine Hopfensperger	1,614	40.22%
Michele Kolleth	1,117	27.83%
Total write-in Total:	42 4,013	1.05% 100%
State Dramagel 20 1		
State Proposal 20-1	05.4605	100.00%
Precincts fully reported: Ballots:	85 of 85 104,013	100.00%
Yes	75,469	82.54%
No	15,966	17.46%
Total:	91,435	100%
State Proposal 20-2		
Precincts fully reported:	85 of 85	100.00%
Ballots: Yes	104,013 79,230	84.79%
No	14,208	15.21%
Total:	93,438	100%
Proposal 20-1 Saginaw County Health Department New Millage Proposal		
Precincts fully reported:	85 of 85	100.00%
Ballots: Yes	104,013 52,791	57.90%
No	38,383	42.10%
Total:	91,174	100%
Frankenmuth Township Road Maintenance Millage Renewal Proposal		
Precincts fully reported:	1 of 1	100.00%
Ballots:	1,327	
Yes	1,016	82.20%
No	220	17.80%
Total:	1,236	100%
Richland Township Park Improvement Millage Proposal		
Precincts fully reported:	2 of 2	100.00%
Ballots: Yes	2,632 1,199	49.28%
No	1,234	50.72%
Total:	2,433	100%
Village of Birch Run General Operations Millage Renewal		
Precincts fully reported:	1 of 1	100.00%
Ballots:	834	70.39%
Yes No	504 212	29.61%
Total:	716	100%
Saginaw City School District School Bond Proposal		
Precincts fully reported:	21 of 21	100.00%
Ballots:	22,279	E0 330
Yes No	11,792 7,937	59.77% 40.23%
Total:	19,729	100%
Delta College Millage Renewal and Restoration		100.000
Delta College Millage Renewal and Restoration Precincts fully reported:	85 of 85	100.00%
Delta College Millage Renewal and Restoration Precincts fully reported: Ballots:	85 of 85 104,013	100.00%
Precincts fully reported: Ballots: Yes	104,013 51,126	56.49%
Precincts fully reported: Ballots:	104,013	